Ronald Cerritos · Forward All-Time Leading Scorer







Eddie Lewis • Midfielder U.S. National Team

1999

1999 SAN JOSE CLASH SCHEDULE

Saturday, March 20	CHICAGO FIRE (F)	8:00 p.m.
Saturday, March 27	COLORADO RAPIDS	7:00 p.m.
Saturday, April 3	LOS ANGELES GALAXY	7:00 p.m.
Saturday, April 10	at Kansas City Wizards (e2)	12:30 p.m.
Saturday, April 17	at D.C. United (F)	4:30 p.m.
Saturday, April 24	at Los Angeles Galaxy (F)	7:30 p.m.
Friday, April 30	DALLAS BURN (F)	7:30 p.m.
Saturday, May 15	at Dallas Burn (F)	5:30 p.m.
Saturday, May 22	DALLAS BURN (F)	8:00 p.m.
Thursday, May 27	at Colorado Rapids (e2)	6:30 p.m.
Thursday, June 3	COLORADO RAPIDS (e2)	7:30 p.m.
Saturday, June 12	TAMPA BAY MUTINY (F)	7:30 p.m.
Saturday, June 19	at Chicago Fire (F)	5:00 p.m.
Saturday, June 26	at Miami Fusion (F)	4:30 p.m.
Wednesday, June 30	at Columbus Crew (F)	4:30 p.m.
Sunday, July 4	D.C. UNITED (F) -x	4:00 p.m.
Thursday, July 8	at Tampa Bay Mutiny (E)	4:30 p.m.
Friday, July 23	at Chicago Fire (F)	5:00 p.m.
Saturday, July 31	at Kansas City Wizards (F)	5:30 p.m.
Saturday, Aug. 7	LOS ANGELES GALAXY (F)	7:30 p.m.
Thursday, Aug. 12	at New England Revolution (E)	4:30 p.m.
Saturday, Aug. 21	NEW ENGLAND REVOLUTION	7:30 p.m.
Saturday, Aug. 28	METROSTARS (F)	7:30 p.m.
Wednesday, Sept. 1	at Los Angeles Galaxy (e2)	7:30 p.m.
Saturday, Sept. 4	KANSAS CITY WIZARDS (F)	7:30 p.m.
Saturday, Sept. 11	at Dallas Burn	5:30 p.m.
Sunday, Sept. 19	MIAMI FUSION (e2)	2:00 p.m.
Wednesday, Sept. 22	at MetroStars (F)	4:30 p.m.
Sunday, Sept. 26	CHICAGO FIRE	2:00 p.m.
Saturday, Oct. 2	at Colorado Rapids	6:00 p.m.
Wednesday, Oct. 6	KANSAS CITY WIZARDS (F)	7:30 p.m.

All times Pacific / Times, dates subject to change x- Second half of doubleheader at Stanford Stadium, following Women's World Cup Semifinal (1:30 PM) All other home games at Spartan Stadium

F - Fox Sports Bay Area

E - ESPN

e2 - espn2



TABLE OF CONTENTS

1999 Schedule
ADMINISTRATION
Club Directory
Kraft Group Sports
General Manager Lynne Meterparel
Director of Soccer Renato Capobianco
COACHING STAFF
Head Coach Brian Quinn
Assistant Coach Jorge Espinoza/Trainer Bruce Morgan19
1999 SAN JOSE CLASH
Alphabetical Roster
Numerical Roster





Player Profiles

1998 SEASON IN REVIEW

MLS Standings/Statistics	2
Clash 1998 Statistics	
Clash 1998 Highs & Lows	7
Clash 1998 Game Summaries	
Clash 1998 Transactions	

SAN JOSE CLASH HISTORY

Key Dates			•										 .94
All-Time Results													 .95
Season-by-Season Statistics													.96
All-Time Roster)*								 100
All-Time Records													 101
All-Time Leaders													 104
Season-by-Season Leaders .								٠				. ,	 106
All Time Lineung													107


MAJOR LEAGUE SOCCER League Office Directory .114 Team Directories .116 1998 MLS Schedule .127 MLS Rules .130

MLS Rules .130 MISCELLANEOUS INFORMATION .135 Spartan Stadium .135 Clash Television .136 Clash On the Road .137 Media Information/Ticket Prices .138 Media Outlets .144



SAN JOSE CLASH 1999 INFORMATION GUIDE

The San Jose Clash 1999 Information Guide was written and edited by Rick La Plante, Director of Media Relations, and designed and produced by John Callan. Spanish translations were provided by David Galvez. The cover was designed by Angela Teran. Additional assistance was provided by Christine Howe and John Gurley. Photography is by John Todd and Allsport. The guide was printed by Almaden Press.



The team that networks the Line to the Silicon Valley.

Rent-a-Computer

San Francisco (415) 398-7800

Santa Clara (408) 727-7800 **Walnut Creek** (510) 945-7900

San Jose Clash

3550 Stevens Creek Blvd San Jose, Calif. 95117 Phone: (408) 260-6300 Ticket Sales: 408-985-GOAL Fax: (408) 554-8886 e-mail: clash@clash.com

Website: www.clash.com

Investor Onesator	W C C
Investor-Operator	
	Robert Kraft
	Jonathan Kraft
	Daniel Kraft
General Manager	Lynne Meterparel
Director of Soccer	
Stadium/Game Day	
Operations & Technology	
Stadium & Facilities	
Field Manager	
Volunteer Coordinator	
Director of Business & Team Administration	Grant Clark
Accounting Assistant	
Director of Crowd Building	Tom Neale
Community Outreach	Janine Corcoran
Community Programs	Enrique Fernandez, Patrick Frost,
	Matt Sassali, Dann Sonne
Customer Service & Fulfillment	
MLS Camps	Olly Bayliss
Ticket Operations	Scott Fitzsimmons
Youth Soccer Development	
Director of Marketing Sponsorships	
Corporate Marketing	
Promotions & Special Events	Silvana Capozzoli
Director of Media Relations	
Hispanic Media & Community Relations .	
Publicity/Website	Angela Teran
Team Photographer	John Todd
Receptionist	
Head Coach	Prior Ovina
Assistant Coach	
Head Athletic Trainer	6
Team Administrator	
Equipment Manager	
Team Physician	
Team Orthopedist	
Stadium	
MLS Capacity	
Field Dimensions	
Team Colors	Black, white, jade, red



Robert Kraft

Kraft, Grupo Deportivo Empresario Operador

Kraft Grupo Deportivo empresario inversionista del equipo New England Revolution de la MLS y del New England Patriots de la NFL como también del estadio Foxboro, adquirierón los derechos del San José Clash el 4 de enero de 1999.

La familia Kraft, dirigida por Robert K. Kraft, quién con su liderazgo y visión ha llevado a los Patriots, Revolution y el estadio Foxboro, a una de las tres noticias con más éxito en la historia de Nueva Inglaterra, en lo que se refiere a deportes y entretenimiento familiar. Seguido por Jonathan A. Kraft, quién es responsable de sobrellevar las negociaciones diarias de la empresa.

Robert K. Kraft

Uno de los personajes con más prestigio en el mundo del deporte profesional, Robert Kraft, se esforzó para conseguir que Boston/Foxboro haya sido unas de las nueve cedes para la Copa del Mundo de 1994, llevó al deporte a una nueva era que culminó a New England con la llegada del equipo de la primera división de fútbol profesional, el New England Ruvolution.

Kraft, quién siguió lealmente a los Patriotas de Nueva Inglaterra como aficionado cuando llego al estadio de Foxboro en 1971, en 1994 adquirió el equipo siendo luego los campeones de la conferencia AFC y del Super Tazón XXXI jugado en New Orleans en enero de 1997. Más allá del éxito conseguido por los Patriotas, bajo la dirección de Kraft, el equipo sin prescedentes a disfrutado de un respaldo absoluto en la comunidad de Nueva Inglaterra.

Kraft, se ha comprometido en edificar fuertes vínculos con los aficionados del equipo Revolution de Nueva Inglaterra. Revolution, terminó en una de las tres mejores asistencias con un promedio de 21,423 aficionados por juego en 1997.

Nativo de Brookline, Massachusetts,

Kraft Group Sports

Investor-Operator

Kraft Group Sports, investor-operator of the New England Revolution of Major League Soccer and owner of the New England Patriots of the National Football League and Foxboro Stadium, purchased investor-operator rights to the San Jose Clash, effective Jan. 4, 1999.

The Kraft Family is headed by Robert K. Kraft, whose leadership and vision have made the Patriots, Revolution and Foxboro Stadium three of the great success stories in New England sports and entertainment history, and by Jonathan A. Kraft, who is responsible for overseeing the day-to-day business operations of these properties.

Robert K. Kraft

One of the most influential people in professional sports, Robert Kraft led the effort to secure Boston/Foxboro as one of nine venues for the 1994 World Cup, leading to a new era in New England sports that culminated with the arrival of a top-flight American professional soccer team, the New England Revolution.

Kraft, who followed the New England Patriots loyally as a season-ticket holder from the team's arrival at Foxboro Stadium in 1971, bought the team in 1994 and molded the Patriots into AFC Champions and participants in Super Bowl XXXI in New Orleans in January 1997. Beyond the Patriots' success on the field, under Kraft's guidance the team has enjoyed unparalleled support from the New England community.

Kraft's commitment to building strong ties with New England fans has become a trademark of the soccer team as well. The Revolution led Major League Soccer in attendance in 1997 with an average of 21,423 fans per game.

A native of Brookline, Mass., Kraft attended local public schools before entering Columbia University on an academic scholarship. While attending Columbia, he also played football. Upon graduation, he received a fellowship to attend the Harvard School of Business, where he earned a masters degree in business administration.

Kraft began his business career with the Rand-Whitney Group, Inc., of Worcester, Mass., a company he later acquired. In 1972, he founded International Forest Products, a trader of paper commodities doing business in more than 80 countries around the world. Together, Rand-Whitney and International Forest Products comprise one of the largest privately-owned paper and packaging enterprises in the United States.

In addition to owning the Patriots and the Revolution,

Kraft Group Sports

Investor-Operator

Kraft also owns the facility in which they play -- Foxboro Stadium. The stadium is New England's premier family entertainment venue and has been the host of many major musical acts over the past several years, including the Rolling Stones, Aerosmith, Elton John, and U2. Foxboro Stadium also played host to two World Cup Qualifiers for the United States National Team in 1997.

Over the past 20 years, Kraft and his wife, Myra, have been very active in charitable and civic affairs. He serves on the Executive Committee of the Dana-Farber Cancer Institute and the Board of Overseers of the Boston Symphony Orchestra. He also is a trustee of Columbia University and serves on the Board of Directors for the Harvard Business School. He is the recipient of honorary degrees from Boston University, Bryant College, Curry College, and Suffolk University.

alumno de las escuelas públicas de su ciudad natal, luego asistió y se recibió en la universidad de Columbia. Después de su graduación le otorgarón una veca para ingresar a la facultad de negocios en la universidad de Harvard, donde recibió su grado en Administración de Negocios.

Kraft comenzo su carrera de negocios con la empresa Rand-Whitney Group, Inc. de Worcester, Mass., empresa que adquirió en el año 1972. Luego en su trascendencia de negocios, fundó la empresa International Forest Products (Productos Internacionales de Bosques), una compañia de mercancias de papel con negocios en más de 80 paises alrededor del mundo. Juntos, Rand-Whitney e International Forest Products componen una de las entidades privadas de empaque y papel más grande en los Estados Unidos.

Como dueño absoluto de los equipos Patriots, Revolution, como también de la cancha donde juegan el estadio Foxboro, conocido como un lugar de entretenimiento familiar, a patrocinado varios conciertos incluyendo: The Rolling Stones, Aerosmith, Elton John y U2, y también reconocido como el estadio anfitrión de dos partidos de calificación de la Selección Nacional de los Estados Unidos en 1997.

Durante las dos últimas décadas, Robert y su esposa, Myra, han demostrado su devoción a la comunidad de Nueva Inglaterra en variedades asuntos caritativos y cívicos. Kraft, es miembro administrativo del comite del Dana-Farber Cancer Institute (Instituto de Cancer), de la Orquesta Sinfoníca de la ciudad de Boston y es fideicomisario de la Universidad de Harvard. El ha recibido varios honorables títulos en las universidades, tales como: Boston, Bryant, Curry y por último en la Universidad de Suffolk.

MAJOR LEAGUE SOCCER'S MISSION STATEMENT

To create a profitable Division I professional outdoor soccer league with players and teams that are =competitive on an international level, and to provide affordable family entertainment.

MLS brings the spirit, passion and intensity of the world's most popular sport to the United States. Featuring competitive ticket prices (average price in 1998 - \$-13.82) and family-oriented promotions such as the interactive "Soccer Celebration" theme park at the stadium, MLS and the surrounding event atmosphere appeals to the children who play and the families who support soccer. MLS players also are involved with a variety of community events.

On the field of play, two of MLS' main goals are to:

- · Encourage attacking and entertaining soccer with =dynamic players and coaches
- Assist and improve the performance of U.S. soccer =teams in competition on an international scale for club, national and youth sides

Jonathan Kraft

Empresario Operador del Grupo Kraft, responsable de las dos compañias, Rand-Whitney e International Forest Products, entendido en el mundo del deporte y de entretenimiento familiar, incluyendo al San

José Clash y el New England Revolution equipos de la MLS, como también, los Patriots de la NFL, y el estadio Foxboro.

La iniciativa de Jonathan, fue que ayudó ha asegurar el permiso de la MLS, para el área de Boston antes de la temporada inaugural en 1996, como también facilitó los derechos del Clash en 1999.

Kraft, presidente del comite de radiodifusión y comercial de la MLS examinando el patrocinio televiso y la estrategia comercial de la liga, fue responsable de traer el juego del campeonato de apertura de la MLS al estadio Foxboro, estadio donde se jugará el próximo campeonato en 1999.

Además de sus responsabilidades con el Revolution y los Patriots, Jonathan, es director ejecutivo de las juntas de Rand-Whitney e International Forest Products, y emplea mucho tiempo dirigiendo los negocios y otras inversiones de la familia.

Jonathan, graduado del colegio Williams, recibió su maestría en Administración de Negocios en la universidad de Harvard en 1990, sirve como miembro en la junta de directores de varias comunidades y organizaciones cívicas, incluyendo la Cámara de Comercio Israelí de Nueva Inglaterra, él fundó el Fondo Genesis y es fideicomisario del colegio privado Belmont Hill.

Jonathan, nació el 4 de marzo de 1964 en Brookline, Mass. El y su esposa Patty, su hijo Harry, y su hija Sadie, residen en Boston.

Kraft Group Sports

Investor-Operator

Jonathan A. Kraft

Jonathan A. Kraft is Chief Operating Officer of the Kraft Group, comprised of companies in the paper and packaging industries and sports and entertainment, including the San Jose Clash and the New England Revolution of Major League Soccer, the New England Patriots of the National Football League, and Foxboro Stadium.

It was Kraft's initiative that helped secure an MLS franchise for the Boston area before the MLS inaugural season in 1996, and he facilitated the purchase of investor-operator rights to the Clash from MLS in 1999.

Kraft serves as chairperson of the MLS Broadcast and Marketing Committee, overseeing the television sponsorship and marketing strategy of the league. He was responsible for bringing MLS's inaugural championship match to Foxboro Stadium, where the game again will be played in 1999.

In addition to his roles with the Kraft Group's sports and entertainment businesses, he spends a significant amount of time directing the group's manufacturing business and the family's other investment activities.

A 1986 graduate of Williams College, Kraft received his MBA from the Harvard Business School in 1990. He is on the Board of Directors for several organizations, including the New England Israeli Chamber of Commerce and the Genesis Fund. He also serves on the Board of Trustees for the Belmont Hill School.

Jonathan Kraft was born on March 4, 1964, in Brookline, Mass. He and his wife, Patti, live in Boston with their son, Harry, and daughter, Sadie.

Lynne Meterparel

General Manager

Lynne Meterparel is the General Manager of the San Jose Clash. Appointed to the position on Feb. 17, 1999, Meterparel has been a pioneer in the development of soccer in the United States and brings a wealth of experience, creativity and ideas to the Clash.

For the past three seasons, Meterparel served as Director for Crowd Building for the New England Revolution. Her effective integration of grassroots marketing, publicity, community relations and ticketing helped the Revolution reach extraordinary heights in attendance. Under her supervision, the Revolution finished third, first and second in each of Major League Soccer's first three years of existence, with a three-year average of more than 20,000 fans per game. In 1997, she received Major League Soccer's inaugural Commissioner's Award in recognition for her achievements.

Meterparel also has designed and implemented marketing plans for numerous large-scale events, including World Cup qualifiers, MLS Cup and international exhibition matches. Using innovative techniques aimed at increasing awareness and constructing a positive image for the game and its players, Meterparel plans to bring the same approach to soccer in the Bay Area and to establish the Clash as Northern California's hometown team.

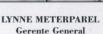
Prior to joining Major League Soccer, Meterparel served as a National Director of the Legacy Tour, the grassroots campaign that introduced international soccer to major cities across the United States and launched the hugely successful 1994 World Cup USA.

A native of Weston, Mass., Meterparel studied film, photography and history at Northwestern University. She has won awards for her work on environmental issues, volunteered on Native American reservations throughout the United States, photographed humpback whales in the Pacific and led field research studies in Palau, Micronesia.

She has worked with many charitable organizations, including the International Special Olympics as a coordinator for the Opening Ceremonies. She has coached at numerous levels in soccer, softball, lacrosse, field hockey and basketball.

A dedicated runner and cyclist, Meterparel is single and lives in Los Gatos.





Lynne Meterparel, fue nombrada como Gerente General del San José Clash el 17 de febrero de 1999, pionera en el desenvolvimiento del fútbol en los Estados Unidos, nos trae una extraordinaria experiencia, creativada y buenas ideas.

En las tres temporadas pasadas a trabajado de una forma especial para atraer a los aficionados del equipo de Nueva Inglaterra en las áreas de publicidad, relaciones públicas y en el departamento de boletos. A hecho que el equipo de Boston halla ganado un alto nivel de asistencia. Bajo su supervición, el equipo terminó en tercer lugar y en las otras tres temporadas en primer y segundo lugar de la MLS, con un promedio de 20,000 aficionados por juego, tal fue así, que en 1997 recibió el premio inaugurar Commissioners Award, un reconocimiento de la liga por sus logros.

Meterparel, también diseño e implemento plan de mercadeo para un número alto de eventos, incluyendo la clasificaciones para la Copa del Mundo de 1994, Copa de la MLS y encuentros Internacionales. Usando la misma técnica de novedad y sus conocimientos, aspira construir una imagen positiva tanto en los juegos como con los jugadores. Ella piensa acercarse de la misma forma que lo hizo con el equipo de Nueva Inglaterra y de esta manera dar ha saber que el fútbol del área de la bahía con el Clash, seá el fútbol del norte de California.

Antes de aliarse a la MLS, Meterparel sirvió como directora de Legacy Tour, la popular campaña que introdujo el fútbol internacional en las mayores ciudades alrededor de los Estados Unidos y con un gran éxito para la Copa del Mundo que se realizó en 1994.

Lynne trabajó con algunas organizaciones caritativas, incluyendo la International Special Olympics, como coordinadora de la apertura. Fue directora técnica en algunos niveles de fútbol, softball, lacrosse, fútbol de hielo (Hockey) y baloncesto.

Dedicada a correr y al ciclismo, Meterparel es soltera y reside en Los Gatos.

SPORTS NET BAY AREA

Renato Capobianco

Director of Soccer

Renato Capobianco, a veteran of the United States national team administrative staff and a respected assistant coach with three organizations, is responsible for all on-field operations for the San Jose Clash, as Director of Soccer. He joined the Clash on Jan. 4, 1999.

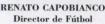
Capobianco joined the Clash after serving as an assistant coach with both the New England Revolution and the Tampa Bay Mutiny. He previously served as an assistant coach of the United States Under-17 national team.

Capobianco's experience also includes a three-year stint as team administrator for the U.S. national team, including more than 80 international matches, as well as the 1994 World Cup. Following national-team duty, he went on to serve as Deputy Competition Manager of the Orange Bowl soccer venue for the 1996 Olympic Games.

Fluent in Spanish, Capobianco earned a masters degree in Coaching & Teaching Effectiveness (Exercise Physiology Emphasis) at San Diego State University. He was a four-year member of the Aztecs soccer program.

Capobianco, 35, is married to former U.S. women's national team star Mary Harvey, goalkeeper on the 1991 World Cup championship team.





Renato Capobianco, veterano del personal del equipo Nacional de los Estados Unidos, y un respetable auxiliar técnico en tres organizaciones, fue nombrado como Director de Fútbol del Clash el 4 de enero de 1999, asumiendo así las responsabilidades y el funcionamiento del San José Clash en el estadio.

Capobianco sirvió como auxiliar técnico en la MLS en los equipos de New England Revolution y el Tampa Bay Mutiny. Previo ha estos dos equipos, también sirvió en el equipo Nacional de los Estados Unidos menores de 17 años.

Su experiencia incluye: tres años como administrador del equipo Nacional de Estados Unidos, que trascendio a más de 80 juegos internacionales, como también en la Copa del Mundo de 1994, seguido de esta copa fue como subdirector de competencia de fútbol para las Olimpíadas de 1996 que se realizarón en el Orange Bowl de Miami.

Capobianco, elocuente en español, recibió su Licenciatura en Letras de Entrenamiento de Fútbol, con un énfasis en el ejercicio de Fisiología. También fue miembro por cuatro años del programa de fútbol de la Universidad de San Diego, conocidos como los Aztecas.

Capobianco, de 35 años de edad, está casado con Mary Harvey, ex arquera del equipo Nacional de los Estados Unidos, campeón de la Copa del Mundo de 1991.



Frank Avila Equipment Manager



Olly Bayliss Clash Camps



Jim Brungard Director of Marketing Sponsorships



Jason Calvillo Corporate Marketing



Silvana Capozzoli Promotions & Special Events



Grant Clark
Director of Business &
Team Administration



Janine Corcoran Community Outreach



James Eastwood Youth Soccer Development



Enrique Fernandez
Community Programs



Scott Fitzsimmons
Ticket Operations



Patrick Frost Community Programs



David Galvez
Hispanic Media &
Community Relations



Calvin Gibbs Corporate Marketing



Brian Holmes Field Manager



David Hoskin Stadium & Facilities



Matt Ireland Accounting Assistant



Rick La Plante Director of Media Relations



Phil Lavery Corporate Marketing



Trino Martinez
Team Administrator



Lorrie Montalbano Receptionist



David Ndeto
Customer Service &
Fulfillment



Tom Neale Director of Crowd Building



Scott Pihl Volunteer Coordinator



Matt Sassali Community Programs



Dann Sonne Community Programs




John Tebaldi Stadium/Game Day Operations & Technology



Angela Teran Publicity/Website



John Todd Team Photographer









Brian Quinn Director Técnico

Brian Quinn, reconocido como uno de los técnicos más listos del país, empezó su segunda temporada como director técnico del San José Clash, a la edad de 38 años y ex jugador del equipo Nacional de los Estados Unidos, siendo él uno de los más jovenes técnicos de la Liga Major de Fútbol (MLS).

"Mi meta será la misma que cuando llege al Clash hace temporada y media y es de ganar el campeonato de la MLS, y pienso que es una meta muy realista. Empezamos a reconstruir un projecto en San José y estoy satisfecho del resultado que hemos hecho hasta hoy", dijo Quinn, quién el 17 de diciembre de 1998 reconfirmó su nuevo contrato con el equipo.

Su carrera profesional consiste de 64-59-3, en año y medio con el Clash es de 26-32-3, incluyendo un récord con la MLS de 20-29, en otros juegos es de 6-3-3, sin dejar atras el récord de las dos temporadas con los San Diego Sockers de 38-27, equipo de fútbol de salón.

Después de haber sido nombrado Director Técnico del Clash el 25 de junio de 1997, y al transcurso de tres días, debutó guiando el equipo a una victoria de 3-1 sobre el Dallas Burn, en el estadio Spartan. Su récord en conjunto en su primera temporada fue de 9-11-1, incluyendo una marca de juego en la MLS de 7-10.

En 1998, Quinn, guió al Clash al campeonato de la MLS (Torneo primaveral de la liga). Pero al empezar la temporada de 1999, no tuvo la misma suerte, ya que en sus primeros tres partidos los perdió en penales (shootout), llevandolo a un récord de 13-19 y 17-2.

"Tuvimos un progreso en 1998, y aunque los resultados no lo demuestren así, si lo tuvimos", dijo Quinn. El Clash ganó tres de sus últimos cuatro partidos, sin permitir ningun gol en 341 minutos en 1998.

Nació el 24 de mayo de 1960 en Belfast, al norte de Irlanda, jugo fútbol profesional

Brian Quinn

Head Coach

Brian Quinn, widely recognized as one of the brightest young coaching prospects in the country, begins his second full season as head coach of the San Jose Clash. At age 38, the former United States national team midfielder remains the youngest coach in MLS.

"My goal remains the same as it was when I came to San Jose - to win an MLS championship - and I think that it's a realistic goal," said Quinn, who agreed to a new contract Dec. 17, 1998. "We've started a rebuilding project here, and I'm grateful to see it through."

Quinn has a career coaching record of 64-59-3. He is 26-32-3 in 1 1/2 seasons with the Clash, including a 20-29 record in MLS games and a 6-3-3 mark in other matches. His career record also includes two seasons indoors with the San Diego Sockers, where he was 38-27.

帮 帮 帮 帮 帮 帮 帮 税 和 税 税 税 税

After being named head coach of the Clash on June 25, 1997, Quinn made his MLS debut three days later, guiding his new team to a 3-1 victory over Dallas at Spartan Stadium. His overall record during his first season was 9-11-1, including a 7-10 mark in MLS games.

In 1998, Quinn guided the Clash to the championship of the MLS Spring Training Tournament in Florida. But the Clash got off to an unlucky start in the regular season, losing each of the first three games in a shootout, and went on to post a 13-19 record. The Clash was 17-21-2 overall.

"We made some progress in 1998," Quinn said. "The record doesn't necessarily show it, but we moved ahead."

The Clash won three of its final four games and finished the season with a streak of 341 minutes without allowing a goal.

Born May 24, 1960, in Belfast, Northern Ireland, Quinn played professionally with Larne in the Irish League and Everton in the English Premiership before coming to the U.S. in 1981. In four years in the old North American Soccer League, the midfielder played 96 games with Los Angeles, Montreal and San Diego, scoring 11 goals and recording 35 assists. He established an early reputation as a clutch player by scoring six goals in 13 playoff games.

Quinn joined the U.S. national team shortly after he became a U.S. citizen in 1991 and made 48 international appearances from 1991 to 1994, recording a goal and two assists. He played a key role in the U.S. team's surprising victory in the CONCACAF Gold Cup in 1991, playing every minute of the tournament and scoring a brilliant goal on a 30-yard half-volley in a 3-0 victory over Guatemala.

Quinn played nine years indoors with San Diego, helping the Sockers win eight league championships. An

eight-time all-star, he was the fourth-leading scorer in club history, with 131 goals and 204 assists (335 points) in 303 regular season games. In 96 playoff games, he had 56 goals and 74 assists (130 points). He was twice named most valuable player in the league championship series.

Quinn replaced the legendary Ron Newman as head coach of the Sockers in 1995 and went 17-11 in each of his two seasons at the helm. The Sockers went 1-2 in the 1995 playoffs and 3-3 in 1996.

Quinn and his wife, Sharon, also a native of Belfast, live in Poway, Calif., with their six children: Nicola, Damien, Danielle, Caitlin, Sinead and Aodhan.

en el equipo de Larne de la liga irlandés y con el Everton de la liga English Premiership, antes de inmigrar a los Estados Unidos en 1981, y cuatro años en la liga North American Soccer, este mediocampista jugó 96 juegos en los equipos de: Los Angeles, Montreal y San Diego, con un récord personal de 11 goles y 35 pases de gol, estableciendo así, una temprana reputación como el jugador clave del equipo anotando 6 goles en 13 partidos de desempate (playoff).

Quinn, después de poco tiempo de naturalizarse en los Estados Unidos en 1991, ingresó al equipo nacional de este país e hizo 48 presentaciones internacionales desde 1991 hasta 1994 con un récord de un gol y dos pases de gol. Tuvo un papel muy importante con el equipo jugando cada minuto del partido, que sorprendió con un tremendo gol de 30 metros, dandoles la victoria de 3-0 sobre Guatemala, CONCACAF, Copa de Oro que se jugó en 1991.

Quinn jugó 9 años fútbol de salón en San Diego, ayudando a los Sockers, que ganarón ocho campeonatos de liga, siendo él ocho veces estrella de todos los tiempos y cuatro veces líder de goleó en la historia del club, con un récord personal de 131 goles, 204 pases de gol y con un puntaje de 335 en 303 juegos de temporada regular, en los partidos de 1996 tuvo 56 goles, 74 pases de gol y 130 puntos, en dos ocaciones fue nombrado como él jugador más valioso (MVP) de la liga en series de campeonato.

En 1995 reemplazo al legendario Ron Newman, como director técnico de los Sockers, con un récord de 17-11 en las dos temporadas al timón, 1-2 en los partidos de desempate del mismo año, y 3-3 en 1996.

Brian Quinn y su esposa Sharon, también nativa de Belfast, viven en Poway, California, con sus seis hijos: Nicola, Damian, Danielle, Caitlin, Sinead y Aodhan.

BRIAN QUINN: AS A COACH

			100		
1997		San Jose C W	lash L	Т	
			10	0	
	up		10	0	
			Ô	Ö	
			Ö	1	
			11	i	
1998		W	L	T	
MLS			19	0	
	up		0	1 0	
			2	ì	
			21	2	
Clash Totals		W	L	T	
			29	0	
	up		1 0	1 0	
			2	2	
			32	3	
Iotais		14.4	32		
San Diego So	ockers		ar Season		Playoffs
1007		W	L	W	L
				1	2
				3 4	3 5
Totals				4	3
	Career	Coaching Re	cord: 64-59-3	3	
			• •		
		OFTENTAL A	C WAT A T-	77	
	BRIAN	QUINN: A	S A PLAYI	ER	
				ER	
Season		QUINN: A . National Tea GS		ER	Pts
Season 1991	U.S	. National Tea	m Statistics		Pts
	U.S GP	. National Tea GS	m Statistics Min G	A	
1991 1992 1993	U.S GP 11 19 10	. National Tea GS 11 19 9	m Statistics Min G 990 1 1651 0 648 0	A 1 0 1	3 0 1
1991 1992 1993 1994	U.S GP 11 19 10 8	. National Tea GS 11 19 9	m Statistics Min G 990 1 1651 0 648 0 361 0	A 1 0 1	3 0 1 0
1991 1992 1993	U.S GP 11 19 10	. National Tea GS 11 19 9	m Statistics Min G 990 1 1651 0 648 0	A 1 0 1	3 0 1
1991 1992 1993 1994	U.S GP 11 19 10 8	GS 11 19 9 3 42	Min G 990 1 1651 0 648 0 361 0 3650 1	A 1 0 1	3 0 1 0
1991 1992 1993 1994	U.S GP 11 19 10 8	. National Tea GS 11 19 9 3 42 NASL Stati	Min G 990 1 1651 0 648 0 361 0 3650 1	A 1 0 1 0 2	3 0 1 0 4
1991 1992 1993 1994	U.S GP 11 19 10 8	. National Tea GS 11 19 9 3 42 NASL Stati	Min G 990 1 1651 0 648 0 361 0 3650 1	A 1 0 1 0 2	3 0 1 0
1991 1992 1993 1994 Totals Season 1981	U.S GP 11 19 10 8 48 Club Los Angeles	National Tea GS 11 19 9 3 42 NASL Stati Regula GP G 21 2	Min G 990 1 1651 0 648 0 361 0 3650 1 stics ar Season A Pts 6 10	A 1 0 1 0 2 Pla; GP G 3 3 3	3 0 1 0 4
1991 1992 1993 1994 Totals Season 1981 1982	U.S GP 11 19 10 8 48 Club Los Angeles Montreal	National Tea GS 11 19 9 3 42 NASL Stati Regula GP G 21 2 26 1	Min G 990 1 1651 0 648 0 361 0 3650 1 stics ar Season A Pts 6 10 12 14	A 1 1 0 1 0 2 Play GP G 3 3 3 3 3 0	3 0 1 0 4 4 yoffs A Pts 1 7 1 1
1991 1992 1993 1994 Totals Season 1981 1982 1983	U.S GP 11 19 10 8 48 Club Los Angeles Montreal	National Tea GS 11 19 9 3 42 NASL Stati Regula GP G 21 2 26 1 29 5	Min G 990 1 1651 0 648 0 361 0 3650 1 stics ar Season A Pts 6 10 12 14 12 22	A 1 1 0 1 0 2 Play GP G 3 3 3 0 5 2	3 0 1 0 4 4 yoffs A Pts 1 7 1 1 0 4
1991 1992 1993 1994 Totals Season 1981 1982 1983 1984	U.S GP 11 19 10 8 48 Club Los Angeles Montreal	National Tea GS 11 19 9 3 42 NASL Stati Regula GP G 21 2 26 1 29 5 20 3	Min G 990 1 1651 0 648 0 361 0 3650 1 stics ar Season A Pts 6 10 12 14 12 22 5 11	A 1 0 1 0 2 Plag GP G 3 3 3 0 5 2 2 1	3 0 1 0 4 yoffs A Pts 1 7 1 1 0 4 0 2
1991 1992 1993 1994 Totals Season 1981 1982 1983	U.S GP 11 19 10 8 48 Club Los Angeles Montreal	National Tea GS 11 19 9 3 42 NASL Stati Regula GP G 21 2 26 1 29 5	Min G 990 1 1651 0 648 0 361 0 3650 1 stics ar Season A Pts 6 10 12 14 12 22	A 1 1 0 1 0 2 Play GP G 3 3 3 0 5 2	3 0 1 0 4 4 yoffs A Pts 1 7 1 1 0 4
1991 1992 1993 1994 Totals Season 1981 1982 1983 1984	U.S GP 11 19 10 8 48 Club Los Angeles Montreal	National Tea GS 11 19 9 3 42 NASL Stati Regula GP G 21 2 26 1 29 5 20 3	Min G 990 1 1651 0 648 0 361 0 3650 1 stics ar Season A Pts 6 10 12 14 12 22 5 11 35 57	A 1 0 1 0 2 Plag GP G 3 3 3 0 5 2 2 1	3 0 1 0 4 yoffs A Pts 1 7 1 1 0 4 0 2
1991 1992 1993 1994 Totals Season 1981 1982 1983 1984	U.S GP 11 19 10 8 48 Club Los Angeles Montreal	National Tea GS 11 19 9 3 42 NASL Stati Regula GP G 21 2 26 1 29 5 20 3 96 11 Indoor Stati	Min G 990 1 1651 0 648 0 361 0 3650 1 stics ar Season A Pts 6 10 12 14 12 22 5 11 35 57	A 1 1 0 1 0 2 Play GP G 3 3 3 0 5 2 2 1 13 6	3 0 1 0 4 yoffs A Pts 1 7 1 1 0 4 0 2
1991 1992 1993 1994 Totals Season 1981 1982 1983 1984 Totals Season Clu	Club Los Angeles Montreal Montreal San Diego	National Tea GS 11 19 9 3 42 NASL Stati Regula GP G 21 2 26 1 29 5 20 3 96 11 Indoor Stat Regula G A P	Min G 990 1 1651 0 648 0 361 0 3650 1 stics ar Season A Pts 6 10 12 14 12 22 5 11 35 57 tistics ar Season tts PIMBL	A 1 1 0 1 0 2 Plag GP G 3 3 3 0 5 2 2 1 13 6 Plag GP G GP G	3 0 1 0 4 4 4 4 4 4 4 4 4 4 4 4 4 4 4 4 4
1991 1992 1993 1994 Totals Season 1981 1982 1983 1984 Totals Season Clu 1983-84 San	Club Los Angeles Montreal Montreal San Diego GP Diego 32	National Tea GS 111 19 9 3 42 NASL Stati Regult GP G 21 2 26 1 29 5 20 3 96 11 Indoor Stat Regult G A P 25 11 3	Min G 990 1 1651 0 648 0 361 0 3650 1 stics ar Season A Pts 6 10 12 14 12 22 5 11 35 57 stistics ar Season As Pts 6 10 12 14 12 22 5 11 35 57	A 1 0 1 0 2 Play GP G 3 3 3 0 5 2 2 1 13 6 Play GP G 5 1	3 0 1 0 4 4 yoffs A Pts 1 7 1 1 0 4 0 2 2 14 yoffs A Pts 7 8
1991 1992 1993 1994 Totals Season 1981 1982 1983 1984 Totals Season Clu 1983-84 San 1984-85 San	Club Los Angeles Montreal Montreal San Diego GP Diego 32 Diego 45	National Tea GS 11 19 9 3 42 NASL Stati Reguld GP G 21 2 26 1 29 5 20 3 96 11 Indoor Stat Reguld G A P G A P	Min G 990 1 1651 0 648 0 361 0 3650 1 stics ar Season A Pts 6 10 12 14 12 22 5 11 35 57 tistics ar Season tris PIMBL 6 19 25 0 24 37	A 1 1 0 1 0 2 Play GP G 3 3 3 3 0 5 2 2 1 13 6 Play GP G GF G 5 1 13 11	3 0 1 0 4 4 yoffs A Pts 1 7 1 1 0 4 0 2 2 14 yoffs A Pts 7 8 11 22
1991 1992 1993 1994 Totals Season 1981 1982 1983 1984 Totals Season Clu 1983-84 San 1984-85 San 1984-85 San	Club Los Angeles Montreal Montreal San Diego Bb GP Diego 32 Diego 45 Diego 42	National Tea GS 11 19 9 3 42 NASL Stati Regula GP G 21 2 26 1 29 5 20 3 96 11 Indoor Stat Regula G A P 25 11 3 30 3 17 23 4 23 30 5	Min G 990 1 1651 0 648 0 361 0 3650 1 stics ar Season A Pts 6 10 12 14 12 22 5 11 35 57 tistics ar Season ts PIMBL 6 19 25 0 24 37 3 38 37	A 1 1 0 1 0 2 Play GP G 3 3 3 0 5 2 2 1 13 6 Play GP G 5 1 13 11 15 13	3 0 1 0 4 4 4 4 4 4 4 4 4 4 4 4 4 4 4 4 4
1991 1992 1993 1994 Totals Season 1981 1982 1983 1984 Totals Season Clu 1983-84 San 1984-85 San 1984-85 San 1985-86 San 1985-86 San	Club Los Angeles Montreal Montreal San Diego Diego Joiego	National Tea GS 11 19 9 3 42 NASL Stati Regula GP G 21 2 26 1 29 5 20 3 96 11 Indoor Stat Regula G A P 25 11 3 17 23 4 23 30 5 6 11 1	Min G 990 1 1651 0 648 0 361 0 3650 1 stics ar Season A Pts 6 10 12 14 12 22 5 11 35 57 stistics ar Season ts PIM BL 6 19 25 0 24 37 3 38 37 7 14 12	A 1 1 0 1 0 2 Play GP G 3 3 3 0 5 2 2 1 13 6 Play GP G 5 1 13 11 15 13 7 1	3 0 1 0 4 4 9 9 9 9 9 9 9 9 9 9 9 9 9 9 9 9 9
1991 1992 1993 1994 Totals Season 1981 1982 1983 1984 Totals Season Clu 1983-84 San 1984-85 San 1985-86 San 1985-87 San 1986-87 San	Club Los Angeles Montreal Montreal San Diego Diego Joiego	National Tea GS 11 19 9 3 42 NASL Stati Regult GP G 21 2 26 1 29 5 20 3 96 11 Indoor Stat Regult G A P 25 11 3 17 23 4 23 30 5 6 11 1 8 19 1	Min G 990 1 1651 0 648 0 361 0 3650 1 stics ar Season A Pts 6 10 12 14 12 22 5 11 35 57 tistics ar Season ts PIMBL 6 19 25 0 24 37 37 14 12 7 18 27	A 1 0 1 0 1 0 2 2 Pla; GP G G 5 1 13 11 15 13 7 1 15 8	3 0 1 0 4 4 4 4 4 4 4 4 4 4 4 4 4 4 4 4 4
1991 1992 1993 1994 Totals Season 1981 1982 1983 1984 Totals Season Clu 1983-84 San 1984-85 San 1984-85 San 1984-85 San 1985-86 San 1986-87 San 1987-88 San 1987-88 San	U.S. GP 11 19 10 8 48 Club Los Angeles Montreal Montreal San Diego Diego 32 Diego 45 Diego 42 Diego 42 Diego 37 Diego 37 Diego 30	National Tea GS 11 19 9 3 42 NASL Stati Regult GP G 21 22 6 1 29 5 20 3 96 11 Indoor Stati Regult GA P 25 11 317 23 4 23 30 5 6 11 1 8 19 11 3 2	Min G 990 1 1651 0 648 0 361 0 3650 1 stics ar Season A Pts 6 10 12 14 12 22 5 11 35 57 stistics ar Season tris PIMBL 6 19 25 0 24 37 3 38 37 7 14 12 7 18 27 4 26 33	A 1 1 0 1 1 0 2 2 Play GP G 3 3 3 3 0 5 2 2 1 1 1 3 6 Play GP G 5 1 1 3 11 1 5 1 3 7 1 1 1 5 8 1 4 7	3 0 1 0 4 4 yoffs A Pts 1 7 1 1 0 4 0 2 2 14 yoffs A Pts 7 8 11 22 10 23 3 4 14 22 4 11
1991 1992 1993 1994 Totals Season 1981 1982 1983 1984 Totals Season Clu 1983-84 San 1984-85 San 1985-86 San 1985-87 San 1986-87 San	U.S. GP 11 19 10 8 48 Club Los Angeles Montreal Montreal San Diego 32 Diego 45 Diego 42 Diego 22 Diego 37 Diego 30 Diego 34	National Tea GS 11 19 9 3 42 NASL Stati Regult GP G 21 2 26 1 29 5 20 3 96 11 Indoor Stat Regult G A P 25 11 3 17 23 4 23 30 5 6 11 1 8 19 1	Min G 990 1 1651 0 648 0 361 0 3650 1 stics ar Season A Pts 6 10 12 14 12 22 5 11 35 57 stistics ar Season ts PIMBL 6 19 25 0 24 37 3 38 37 7 14 12 7 18 27 4 26 33 2 20 24	A 1 0 1 0 1 0 2 2 Pla; GP G G 5 1 13 11 15 13 7 1 15 8	3 0 1 0 4 4 4 4 4 4 4 4 4 4 4 4 4 4 4 4 4

17 22

303 131 204 335 189 238

12 10

96 56 74 130

16

1991-92 San Diego

Totals

Jorge Espinoza

Assistant Coach

Jorge Espinoza, a veteran of more than 25 years in professional soccer as a player and coach, was named assistant coach of the San Jose Clash on Jan. 8, 1998.

"I played and coached against Jorge for more than 10 years, and working with him last season confirmed everything I suspected about him. He has tremendous knowledge and understanding of the game and is an excellent person to work with," Clash Coach Brian Quinn said. "I'd always thought he would be a good coaching partner, and I'm looking forward to what we can accomplish together for many years to come."

Espinoza, 45, joined the Clash after two seasons as coach of the Indiana Twisters of the Continental Indoor Soccer League. He led the Twisters to a 17-11 record in 1997.

A native of Santiago, Chile, Espinoza began his professional career in 1972 with the famous Colo Colo club in his hometown. He helped Colo Colo reach the finals of the Libertadores Cup in 1972 and played for Chile in the Pan-American Games.

In 1979, Espinoza moved to the United States to play with the Chicago Sting in the North American Soccer League. He later played indoors with Chicago, Memphis, Wichita, Kansas City and Dallas in the Major Indoor Soccer League and with Illinois and Milwaukee in the National Professional Soccer League.

Espinoza made his coaching debut at the college level, spending three seasons at Rosary College and another season at Triton College, both in Illinois, before taking over the Rockford (Ill.) Raptors of the United States Interregional Soccer League in 1994. He returned to the MISL as coach of the Mexico Toros in 1995 and guided the expansion team to a 17-11 record. He then moved to the CISLis Twisters, where his team went 10-18 in 1996.

Espinoza and his wife, Monica, live in Santa Clara. They have two sons: Jorge, 20, and Christopher, 17.



Jorge Espinoza Asistente del Director Técnico

Jorge Espinoza, veterano de fútbol con una experiencia de más de 25 años como jugador y técnico, fue nombrado asistente del director técnico del San José Clash el 8 de enero de 1998.

"Yo jugué y dirigí contra Jorge por más de 10 años y trabajando con él desde la temporada pasada, comprobé lo que habia sospechado de él, él es un conocedor del fútbol y un excelente compañero de trabajo y pienso que en los próximos años cumpliremos nuestra meta", dijo Quinn.

Espinoza, de 45 años de edad ingreso al Clash de San José después de dos temporadas como técnico del Indiana Twister club de la Continental Indoor Soccer League, llevo al Twister a tener un récord de 17-11 en 1997

Nativo de Santiago de Chile, Espinoza comenzó su carrera profesional en 1972 con el famoso Colo Colo de su ciudad natal y colaboró para que Colo Colo alcanzase las finales de la Copa Libertadores de América en 1972 y jugó para la Selección Nacional de su país en los juegos Panamericanos.

ae su pais en tos juegos ranamericanos.
En 1979 inmigro a los Estados Unidos,
continuando su carrera futbolistica con los
Chicago Sting de la North American Soccer
League. Después jugó fútbol de salón con
Chicago, Memphis, Wichita, Kansas City y
Dallas, para la Major Indoor Soccer
League, con Illinois y Milwaukee de la
National Profesional Soccer League, convirtiendose en uno de los mejores defensas
de la liga y por su fina manera de marcar lo
llamarón por sobrenombre el marcador
mágico (The Magic Marker).

Siguiendo su trascendencia futbolistica Espinoza debutó como Director Técnico a nivel colegial, dedicandose tres temporadas en el Rosary College y otra temporada en el Triton College, los dos equipos del estado de Illinois, antes de hacerse cargo del Rockford (Ill.) Raptors of the United States Interrregional Soccer League (USISL) en 1994. Regresó a la CISL como director técnico del equipo Toros México con un récord de 17-11 en 1995, siendo este su primer año en la liga, luego en 1996 con el Indiana Twister guiando al equipo a un récord de 10-18.

Espinoza y su esposa Mónica, residen en Santa Clara con sus dos hijos Jorge, de 20 años y Christopher, de 17 años.



Bruce Morgan Preparador Físico

La única persona que ha sido parte de todos los juegos del Clash, Bruce es preparador físico y especialista en rehabilitación, empezó a trabajor con el equipo desde su inició.

Morgan, desde 1988 hasta 1989, sirvió como preparador físico para los Bay Blackhawks de San Francisco, y a trabajado también en Sports Health Inc., en Walnut Creek, Sequoia Hospital Center y para Sports Health en Redwood City, donde se estableció y supervisó el programa atlético del hospital. Miembro autorizado del National Athletic Trainers Association, sirvió también como asesor de medicina en numerosas organizaciones y es él autor de varios artículos de medicina sobre el deporte.

Nativo de Richmond, Morgan es graduado de la universidad estatal de Sacramento y su grado en Fisiología fue otorgado por la universidad de Arizona.

Bruce, es soltero y reside en San Jose.

Bruce Morgan

Trainer

The only person to be part of every game the Clash has played is athletic trainer and rehabilitation specialist Bruce Morgan, having worked with the club since its inception.

Morgan, who served as trainer for the San Francisco Bay Blackhawks from 1988-89, also has worked at Sport Health Inc., in Walnut Creek and at the Sequoia Hospital Center for Sports Health in Redwood City, where he established and supervised the hospital-based athletic training program. A certified member of the National Athletic Trainers Association, he has served as a sports medicine consultant to numerous organizations and is the author of several sports medicine articles.

A native of Richmond, Morgan is a graduate of Sacramento State University. He earned his masters degree at the University of Arizona.

Morgan, who is single, lives in San Jose.

MLS ALIGNMENT

Western Conference Chicago Fire Soldier Field Colorado Rapids Mile High Stadium Dallas Burn Cotton Bowl Kansas City Wizards Arrowhead Stadium Los Angeles Galaxy Rose Bowl San Jose Clash Spartan Stadium Eastern Conference Columbus Crew Columbus Crew Columbus Crew Stadium D.C. United RFK Stadium MetroStars Giants Stadium Miami Fusion Lockhart Stadium (Ft. Lauderdale) New England Revolution Foxboro Stadium



ALPHABETICAL ROSTER

No.	Name	Pos.	Ht.	Wt.	DOB	Hometown	Last Club
8	Jeff Baicher	F/M	5-10	160	11-16-68	Sunnyvale, Calif.	San Jose Grizzlies
24	Wade Barrett	D/M	5-8	162	6-23-76	Virginia Beach, Va.	William & Mary
9	Scott Bower	M/F	5-8	160	6-27-78	Tampa, Fla.	-
0	Joe Cannon	G	6-2	190	1-1-75	Los Altos Hills, Calif.	San Diego Flash
20	Ronald Cerritos	F/M	5-9	155	1-3-75	San Salvador, El Salvador	ADET (El Salvador)
26	Jamie Clark	D	6-1	170	12-13-76	Hanover, N.H.	Stanford
7	Braeden Cloutier	M	5-11	165	10-3-74	Wichita, Kan.	MetroStars
17	Jimmy Conrad	D	6-2	165	2-12-77	Temple City, Calif.	San Diego Flash
	Raul Diaz Arce	F	5-9	160	2-1-70	San Miguel, El Salvador	N.E. Revolution
3	John Doyle	D	6-3	200	3-16-66	Pleasanton, Calif.	Atlanta Ruckus
	Todd Duncan**	D	6-0	170	1-26-78	San Jose, Calif.	
28	Anthony Farace	F	6-0	175	5-10-76	San Diego, Calif.	San Diego Flash
22	Carlos Farias	M	5-6	145	5-15-76	Bell Gardens, Calif.	San Diego Flash
12	Adam Frye	D	5-8	159	2-15-74	Alamogordo, N.M.	Tampa Bay Mutiny
13	Sean Henderson	D	6-0	160	7-25-72	Everett, Wash.	Colorado Rapids
	Wojtek Krakowiak**	F	5-9	165	8-6-76	Kielce, Poland	
1	David Kramer	G	6-3	185	8-1-72	Cupertino, Calif.	Colorado Foxes
21	Eddie Lewis	M/D	5-10	155	5-17-74	Cerritos, Calif.	
6	Joey Martinez	D	6-1	150	12-28-75	Escondido, Calif.	Miami Fusion
30	Richard Mulrooney	M	5-9	160	11-3-76	Memphis, Tenn.	_
5	Caleb Porter	M	5-9	155	2-18-75	Richland, Mich.	
14	Esmundo Rodriguez	M	5-8	140	5-25-77	Dallas, Texas	Monterrey (Mexico)
23	Maxi Viera	M	5-7	155	10-24-70	Fountain Hills, Ariz.	Arizona Thunder
16	Tim Weaver	D	5-11	170	4-30-75	Livermore, Calif.	San Francisco Bay Seal
11	Eric Wynalda*	F	6-1	172	6-9-69	Westlake Village, Calif.	VfL Bochum (Germany
* on	loan to Leon (Mex	ico)	** col	lege-	protected		

Head Coach: Brian Quinn; Assistant Coach: Jorge Espinoza Trainer: Bruce Morgan; Equipment Manager: Frank Avila

NUMERICAL ROSTER/PRONUNCIATION GUIDE

No	Name	Pos.	Pronunciation	College
0	Joe Cannon	G		Santa Clara
1	David Kramer	G	_	Fresno State
3	John Doyle	D	DOY-uhl	USF
5	Caleb Porter	M	KAY-lub	Indiana
6	Joey Martinez	D	_	
7	Braeden Cloutier	M	BRAY-dun CLOO-tee-ay	_
8	Jeff Baicher	F/M	BY-chur	Santa Clara
9	Scott Bower	M/F		Clemson
11	Eric Wynalda	F	win-ALL-duh	San Diego State.
12	Adam Frye	D	FRY	UCLA
13	Sean Henderson	D	_	UCLA
14	Esmundo Rodriguez	M	ez-MOON-doe	Indiana
16	Tim Weaver	D	-	USF
17	Jimmy Conrad	D		UCLA
20	Ronald Cerritos	F/M	SIR-ee-tose	-
21	Eddie Lewis	M/D	-	UCLA
22	Carlos Farias	M	fuh-REE-us	
23	Maxi Viera	M	vee-AIR-uh	
24	Wade Barrett	D/M		William & Mary
26	Jamie Clark	D	-	Stanford
28	Anthony Farace	F	fuh-RAY-cee	
30	Richard Mulrooney	M	mul-ROO-knee	Creighton
	Raul Diaz Arce	F	raw-OOL	
	Todd Duncan	D		San Jose State
	Wojtek Krakowiak	F	VOY-tek cruh-KO-vee-ack	Clemson
			9	

Head Coach: Brian Quinn; Assistant Coach: Jorge Espinoza Trainer: Bruce Morgan; Equipment Manager: Frank Avila



Jeff Baicher

UNO DE LOS CUATRO jugadores que ha permanecido en la plantilla original del Clash...Tercero en líder de goleó en la historia del club con 17 goles, 6 pases de gol y 40 puntos....82 presentaciones comunitarias, figura entre los cuatro primeros, titular en 63 juegos con 5,310 minutos...jugó en 46 partidos consecutivos de la liga desde 1996 hasta 1998.

Jeff Baicher • 8

Position: Forward

Height: 5-10 Weight: 160

Born: Nov. 16, 1968, in Santa Clara

Home: San Jose College: Santa Clara

How Obtained: Selected by Clash in sixth round of 1996 MLS

Draft (58th player selected)

ONE OF FOUR players remaining from original Clash roster. ... Third-leading scorer in club history, with 17 goals and six assists (40 points). ... Ranks fourth in appearances (82), games started (63) and minutes played (5,310). ... Appeared in 46 consecutive league games from 1996-98.

1998 SEASON

MLS: Had four goals and three assists before season was cut short after 20 games because of strained right hamstring suffered 8/5 at New England. ... Had appeared in 46 consecutive league games before sitting out 6/11 at Chicago. ... Scored first goal of season 5/9 at Colorado, in 20th minute, and assisted on Eddie Lewis' 46th-minute goal, earning spot on Soccer America's MLS Team of Week. ... Scored Clash's lone goal 5/29 at Columbus, on left-footed chip over goalkeeper Mark Dougherty in 31st minute. ... In first 90-minute effort, scored third goal of season 7/15 at Miami, pouncing on rebound of Ronald Cerritos' shot in 20th minute, and also converted shootout attempt. ... Scored in 70th-minute goalmouth scramble and assisted on Braeden's Cloutier's 32ndminute goal 7/29 vs. Chicago, and again was named to Soccer America's MLS Team of Week. ... Other assist came 4/11 vs. Chicago, with perfect cross that led to Ronald Cerritos' goal in 37th minute. Non-league: Scored 65th-minute goal 7/22 in U.S. Open Cup quarterfinal vs. Chicago in Dallas. ... Made four other appear-


1997: Clash's third-leading scorer in MLS play (10 goals, 2 assists), also tied for team lead in games played with 36 (counting exhibitions and U.S. Open Cup) and

						Ba	icher	's ML	S Sta	atistics							
Yr-Clb	GP	GS	Min	G	A	Pts	Sh	SOG	GW	SG/A	BK	FC	FS	Off	CK	C	E
96-SJ	30	28	2180	3	1	7	28	12	2	1/4	3	48	50	10	10	2	0
97-SJ	32	20	2031	10	2	22	74	36	1	4/8	0	37	54	19	24	4	0
98-SJ	20	15	1099	4	3	11	20	11	0	1/3	0	33	36	11	3	3	0
Totals	82	63	5310	17	6	40	122	59	3	6/15	3	118	140	40	37	9	0

Baicher vs. ...

1998 (G-A-P) - Chicago 1-2-4, Colorado 1-1-3, Columbus 1-0-2, Dallas 0-0-0, D.C. United 0-0-0, Kansas City 0-0-0, Los Angeles 0-0-0, MetroStars 0-0-0, Miami 1-0-2, New England 0-0-0, Tampa Bay 0-0-0. Totals 4-3-11.

Career - Chicago 1-2-4, Colorado 2-1-5, Columbus 2-0-4, Dallas 1-1-3, D.C. United 3-0-6, Kansas City 1-1-3, Los Angeles 2-0-4, MetroStars 1-0-2, Miami 1-0-2, New England 3-0-6, Tampa Bay 0-1-1. Totals 17-6-40.



was only player to appear in all 32 MLS games. ... Had 12 goals (counting exhibitions and U.S. Open Cup), scoring all but one on road. ... Had three two-goal games, all on road, including two off bench. ... Named three times to Soccer America's MLS Team of Week.

1996: Started 32 games (including internationals). ... Played mostly in midfield but also started six games at forward and one as defender. ... Scored game-winning goals in back-to-back games 6/16 at MetroStars and 6/23 vs. D.C. United. ... Named to Soccer America's MLS Team of Week after 6/16 game. ... Scored first MLS goal 5/8 vs. Colorado, on diving header off Paul Bravo cross.

Career: Starred at Homestead High School in Sunnyvale and at Foothill College in Los Altos, helping Owls win state championship in 1988. ... At Santa Clara University, scored nine goals and set a school record with 20 assists as Broncos won 1989 NCAA co-championship, tying Virginia in championship game. ... Scored six goals and had 17 assists in 1990 and again won All-America honors. ... Spent two seasons with San Francisco Bay Blackhawks, helping win APSL championship in 1991. ... Played seven months in England with Manchester United reserve squad in '91. ... Represented U.S. in World University Games in Sheffield, England, in 1992. ... Joined Clash after playing second half of '95 indoor season with San Jose Grizzlies. ... Has played three times for U.S. national team, once in '91 and twice in '95.

Personal: Married (Dana) in November 1998. ... Majored in communications at Santa Clara. ... Works part-time as real-estate agent.



Wade Barrett

NOVATO en 1998 se mantuvo como titular en la alineación regular en 29 juegos, incluyendo los de exhibición y la Copa Abierta de los Estados Unidos, jugador polifacético que demostro sus habilidades tanto en la defensa como en la mediacancha, desenpeñando un papel variado....Ganó el trofeo Geneva McAlavey en servicios comunitarios.

Wade Barrett • 24

Position: Midfielder/Defender **Height:** 5-8 **Weight:** 162

Born: June 23, 1976, in Virginia Beach, VA

Home: Virginia Beach, VA College: William & Mary

How Obtained: Selected by Clash in first round of 1998 MLS

College Draft (12th player selected)

AS ROOKIE IN 1998, became regular in lineup, starting 29 games (including exhibitions and U.S. Open Cup). ... Showed versatility by playing both midfield and defense, filling a variety of roles. ... Won Clash's Geneva McAlavey Award for community service.


1998 SEASON

MLS: Versatile rookie played in 26 of 32 games, starting 22, splitting time between defense and in midfield. Had two goals and two assists. ... Made MLS debut 3/28 vs. Colorado, playing final 15 minutes, and made first MLS start 4/11 vs. Chicago, playing 90 minutes. ... Scored first MLS goal 5/3 vs. New England, on assist from Victor Mella in 36th minute. ... Scored second goal 9/13 at Dallas, on half-volley from Ronald Cerritos in 25th minute. ... Named to Soccer America's MLS Team of Week after assisting on Eddie Lewis' 46th-minute goal 5/9 at Colorado, before leaving in 90th minute with sixstitch laceration in forehead suffered in collision with Marcelo Balboa. ... Other assist came 8/29 vs. Colorado, on Francisco Uribe's 75th-minute goal. ... Turned in brilliant defensive performance 6/27 vs. Los Angeles, shutting down Galaxy playmaker Mauricio Cienfuegos. ... Six games missed include three due to injury: 9/5 at Kansas City because of bruised thigh, 7/18 vs. Tampa Bay and 7/25 vs. Kansas City because of sprained left ankle; plus 4/29 at D.C. because of one-game suspension following 14th-minute ejection 4/25 at MetroStars. Non-league: Started seven of eight games, missing only 7/22 U.S. Open Cup quarterfinal vs. Chicago in Dallas, because of sprained ankle. ... Played 90 minutes in five of seven starts. ... Scored 5/25 at Central Coast Roadrunners, off assist from Brian Sebapole in final minute of first half.

						Ba	rrett	's ML	S Sta	tistics							
Year	GP	GS	Min	G	A	Pts	Sh	SOG	GW	SG/A	BK	FC	FS	Off	CK	C	E
98-SJ	26	22	1921	2	2	6	12	6	0	1/2	2	31	20	0	. 0	2	1
Totals	26	22	1921	2	2	6	12	6	0	1/2	2	31	20	0	0	2	1

Barrett vs.

1998 (G-A-P) Chicago 0-0-0, Colorado 0-2-2, Columbus 0-0-0, Dallas 1-0-2, D.C. United 0-0-0, Kansas City 0-0-0, Los Angeles 0-0-0, MetroStars 0-0-0, Miami 0-0-0, New England 1-0-2, Tampa Bay 0-0-0. Totals 2-2-6. Career -- Chicago 0-0-0, Colorado 0-2-2, Columbus 0-0-0, Dallas 1-0-2, D.C. United 0-0-0, Kansas City 0-0-0, Los Angeles 0-0-0, MetroStars 0-0-0, Miami 0-0-0, New England 1-0-2, Tampa Bay 0-0-0. Totals 2-2-6.



Career: Had 38 goals and 26 assists in four years at William & Mary. ... First-team All-America and Colonial Athletic Conference Player of the Year in 1997. ... Led Tribe to 70-17-4 record during college career ... Played with U.S. Under-21, U-20 and U-18 national teams, scoring four goals in three games with U-20 team during CONCACAF tournament in Honduras in 1994. ... Parade All-America and State Player of the Year at First Colonial High School in Virginia in 1993.

Personal: Single. ... Earned economics degree at William & Mary, completing graduation requirements on long-distance basis while playing with Clash.



Scott Bower

SURGIO en 1998 como uno de los jovenes juadores más impresionantes en los Estados Unidos, titular en la universidad de Clemson, como también en el equipo de los Estados Unidos menores de 23 (U-23)...Dejó Clemson para unirse a la MLS en el programa del projecto 40...Se espera que pase parte del verano con el equipo menores de 23 (U-23) en preparación de la clasificación de la CONCACAF en las Olimpíadas del 2000 en Australia.

Scott Bower • 9

Position: Midfielder Height: 5-8 Weight: 160

Born: June 27, 1978 in Port Angeles, WA

Home: Tampa, FL College: Clemson

How Obtained: Assigned to Clash as MLS "Project-40" player

on Feb. 2, 1999.

EMERGED IN 1998 as one of the most impressive young players in United States, starring both collegiately at Clemson University and with U.S. Under-23 national team. ... Left Clemson after junior season to join MLS's "Project-40" program for young players. ... Expected to spend part of summer with U-23 team in preparation for CONCACAF qualifying for 2000 Olympics in Australia.

1998 SEASON

College: Playing alongside eventual Clash draft choice Wojtek Krakowiak, helped Clemson to No. 1 ranking for much of season on way to second consecutive appearance in the NCAA quarterfinals. ... Played 24 games, scoring nine goals with 16 assists, and earned second-team all-Atlantic Coast Conference honors.

U.S. Under-23 Team: Made nine apperances (eight starts), scoring three goals and one assist. ... Scored twice 3/29 in 3-1 victory over Canada in Beaverton, Ore. ... Other goal came 8/8, in 4-1 victory over Manchester United reserves in England.

Career: Toured Spain in February 1999 with U-23 team. ... Began collegiate career at Stetson University, earning first-team All-Trans-America Athletic Conference honors, as a sophomore.

Personal: Single. ... Studied business administration at Stetson and sports marketing at Clemson.

Joe Cannon • 0

Position: Goalkeeper

Height: 6-2 Weight: 190

Born: Jan. 1, 1975, in Mountain View, CA

Home: Los Altos Hills, CA College: Santa Clara

How Obtained: Allocated to Clash by MLS on Jan. 26, 1999.



PRODUCTO del AREA de la BAHIA se afilia al Clash como el arquero número dos, después de haber ayudado al Flash de San Diego al campeonato de 1998 de la liga A de la Pacific Division....Término entre los tres primeros arqueros de la misma liga.

BAY AREA PRODUCT joins Clash as No. 2 goalkeeper after helping San Diego Flash to A-League Pacific Division championship in 1998. ... Finished among top three in A-League in all major goalkeeping categories

1998 SEASON

A-League: Most Valuable Player for San Diego Flash team that won Pacific Division championship. Nicknamed "The Wall" by his teammates as he compiled 21-7 record and 0.80 goals-against average with 12 shutouts, second-most in league. Also finished second in victories, saves (141), shots faced (273) and third in goals-against average. Made second-team all-league.

Career: At Santa Clara, made All-America as senior in 1997 and was two-time All-Far West and three-time All-West Coast Conference selection.

Personal: Single. ... Started playing soccer in Mountain View-Los Altos youth league and went on to star at St. Francis High School in Mountain View. Majored in political science at Santa Clara.

						Cann	on's	A-Lea	gue S	tatisti	cs					
Yr/Clb	GP	GS	Min	Sh	Sv	C/P	GA	GAA	PG	PA	SG	SA	W	L	so	CE98-
SD	28	28	2467	287	141	140	22	0.80	3	4	7	9	21	7	12	1 1
Totals	28	28	2467	287	141	140	22	0.80	3	4	7	9	21	7	12	1 1

Ronald Cerritos • 20

Position: Forward

Height: 5-9 Weight: 155

Born: Jan. 3, 1975 in San Salvador, El Salvador

Home: San Salvador, El Salvador

How Obtained: Allocated to Clash by MLS on March 21, 1997.

Ronald Cerritos

LIDER de GOLEO del CLASH, después de solamente dos temporadas en la MLS y con una marca personal de 25 goles, 22 pases de gol y 72 puntos....El Salvadoreño Internacional fue reconocido por AT&T como uno de los once mejores jugadores de la liga, otorgandole también el premio Honda como el jugador más valioso (MVP) de la temporada, (Fue elejido por los medios de comunicación) en 1997 y 1998...Titular del equipo de su país El Salvador, junto con su nuevo compañero Raul Diaz Arce.

CLASH'S CAREER LEADER in scoring, with 25 goals and 22 assists (72 points) in only two seasons. ... Salvadoran international made league's AT&T Best Eleven in 1997 and was Clash's Honda Most Valuable Player (as selected by the media) in both '97 and '98. ... A starter on El Salvador's national team, alongside new teammate Raul Diaz Arce.

1998 SEASON

MLS: Clash's Honda MVP, as selected by local media, for second successive season. ... Salvadoran international led club in scoring for second successive season, finishing ninth in league, with 13 goals and 12 assists (38 points), including two club-record-tying three-assist games. ... Appeared in 31 of 32 games, starting 30 and playing 90 minutes in 29. ... Scored or assisted in all five games in April, starting with assist on Eric Wynalda's 13th-minute goal 4/5 vs. Dallas. ... Scored first goal of season 4/11 vs. Chicago, on 37th-minute header, and was named to Soccer America's MLS Team of Week. Scored again 4/25 at MetroStars, on breakaway off long pass from Victor Mella in 16th minute, then assisted on Lawrence Lozzzano's goals in 76th minute 4/18 at Dallas and 25th minute 4/29 at D.C. ... Scored four straight Clash goals in May, starting 5/9 at Colorado on assist from Brian Sebapole in 80th minute. ... Named to Soccer America's MLS Team of Week after scoring both goals 5/16 vs. Miami, on penalty kick in 34th minute and on brilliant shot from just inside left corner of penalty area in 81st minute. ... Scored third-fastest goal in club history 5/23 at Kansas City, 57 seconds into match. ... Scored 6/11 at Chicago, in 80th minute, and also helped set up

					Ce	rrito	s' ML	S Sta	tistics							
Yr/Clb GP	GS	Min	G	A	Pts	Sh	SOG	GW	SG/A	Bk	FC	FS	Off	CK	С	E
97-SJ 22	22	1847	12	10	34	40	21	2	0/2	0	15	28	34	5	0	0
98-SJ 31	30	2702	13	12	38	87	50	5	2/4	0	14	38	41	5	4	0
Totals 53	52	4549	25	22	72	127	71	7	2/6	0	29	66	75	10	4	0

Cerritos vs.

1998 (G-A-P) - Chicago 3-0-6, Colorado 1-1-3, Columbus 1-1-3, Dallas 1-5-7, D.C. United 0-1-1, Kansas City 2-0-4, Los Angeles 1-0-2, MetroStars 1-3-5, Miami 2-1-5, New England 0-0-0, Tampa Bay 1-0-2. Totals 13-12-38.

Career - Chicago 3-0-6, Colorado 3-2-8, Columbus 1-2-4, Dallas 1-6-8, D.C. United 0-1-1, Kansas City 5-1-11, Los Angeles 3-3-9, MetroStars 2-4-8, Miami 2-1-5, New England 1-2-4, Tampa Bay 4-0-8. Totals 25-22-72.

Francisco Uribe's 76th-minute goal. ... Scored tying goal in 84th minute 7/3 vs. Columbus, forcing shootout won by Clash. ... Scored or assisted in seven straight games in August and September. ... Tied Eric Wynalda's club record with three assists 8/9 vs. MetroStars, setting up Oscar Draguicevich in 73rd minute, Wynalda in 76th minute and Victor Mella in 85th minute. ... Also assisted on all three goals 9/13 at Dallas, setting up Wade Barrett in minute and Draguicevich in 67th and 73rd minutes. ... In between, scored 8/15 at Chicago with expert finish off long pass from Troy Dayak in seventh minute and 8/22 vs. Dallas on header off Eddie Lewis' free kick in 32nd minute, assisted 8/29 vs. Colorado on Francisco Uribe's 75th-minute goal and scored 9/3 at Tampa Bay on 80th-minute header and 9/5 at Kansas City on brilliant 42-yard chip over goalkeeper Mike Ammann. ... Final goal of season came on magnificent free kick 9/20 at Los Angeles, bending ball from just beyond left corner of penalty area inside near post. ... Other assists came on Jeff Baicher goals 5/29 at Columbus and 7/15 at Miami. Non-league: Played seven



of eight games, starting six, missing only 11/18 vs. Toluca after undergoing arthroscopic knee surgery. ... Scored off assist from Eddie Lewis in 36th minute 5/5 vs. Chivas in Portland and on assist from Eric Wynalda in 45th minute 6/30 at San Francisco Bay Seals. ... Assisted on Lawrence Lozzano's 37th-minute goal 6/14 at Vancouver 86ers and converted in penalty-kick shootout 7/22 in U.S. Open Cup quarterfinal vs. Chicago in Dallas.

1997: Clash's Honda MVP, as selected by local media, and only Clash player named to AT&T Best 11 (MLS all-star team). ... Scored or assisted in 13 consecutive games, including MLS record 11 straight league games, and finished with 15 goals in 25 games (counting exhibitions and U.S. Open Cup), including 12 goals in 22 MLS games. ... Also had 10 assists. ... Scored in MLS debut 4/12 vs. Los Angeles, on header off Eddie Lewis cross in 70th minute. ... Scored two goals and assisted on third 6/15 at Kansas City, scoring in 33rd minute from Eric Wynalda and Michael Emenalo, assisting on Christopher Sullivan's 74th-minute game-winner and scoring again in 80th minute from Wynalda and Istvan Urbanyi. ... Named four times to Soccer America & MLS Team of Week and also made Western Conference All-Star team, assisting on Cobi Jones' second half goal 7/9 in MLS All-Star Game.

Career: Started professional career with ADET in El Salvador First Division. ... Played in MLS on loan from ADET in 1997, before contract was purchased Jan. 11, 1998. ... A starter on El Salvador's national team, has made 31 international appearances, scoring two goals.

Personal: Single. ... Spends off-seasons at parents' home in San Salvador.



The Official Sports Drink of

Jamie Clark • 15

Position: Defender

Height: 6-1 Weight: 170

Born: Dec. 13, 1976 in Aberdeen, Scotland

Home: Mountain View, CA

College: Stanford

How Obtained: Selected by Clash in second round of 1999 MLS

College Draft (21st player selected)

ONE OF BEST college defenders in country in 1998, becoming only first-team All-America in Stanford history while leading Cardinal to first appearance in NCAA Final Four. ... Also dangerous going forward, had 18 goals and nine assists in 74 games during college career. ... Transferred to Stanford from North Carolina when father, Bobby, was named Cardinal coach in 1996.

1998 SEASON

College: First-team All-America, as selected by National Soccer Coaches Association of America, becoming only first-team All-America in Stanford history. ... Led Cardinal to first appearance in NCAA Final Four, anchoring defense that yielded only 15 goals in 25 matches and ranked third in country with 0.56 goalsagainst average. ... Started 24 of 25 matches, scoring five goals and contributing one assist. ... All five goals were game-winners, including 10/4 vs. No. 11 Creighton and 10/31 vs. No. 8 St. John's. Other: One of 90 college players selected for '98 adidas Summer League.

Career: Had 18 goals and nine assists in college career (three years at Stanford, one year at North Carolina). ... Demonstrated versatility and unselfishness as junior in 1997, moving to central defense from midfield, and earned All-Far West and second-team All-America honors, becoming Stanford's first All-America selection since 1987. ... As sophomore in 1996, scored team-high 10 goals and won All-Far West and team most valuable player honors. ... Transferred to Stanford from North Carolina after playing 19 games (starting 14) as freshman with Tar Heels in 1995, scoring two goals with five assists.

Personal: Led Hanover High School to New Hampshire state championships in 1990, '92 and '93. ... Two-time all-New England selection and New Hampshire Player of Year in '93, also captained basketball team, playing guard. ... Comes from soccer-playing family: brother, Tommy, played for father at Dartmouth from 1988-91; sister, Jen, is women's head coach at Christopher Newport College in Newport News, VA. ... A history major at Stanford.





Jamie Clark

UNO DE LOS MEJORES defensores del colegio en todo el país, en 1998 paso hacer el primero y único jugador de todos los tiempos en la historia de Stanford ganandole a los Cardinales en la primera presentación de la NCAA, cuartos de final...Además peligroso como delantero, tiene un récord personal de 18 goles y 9 pases de gol en 74 juegos durante su carrera estudiantil...Fue trasladado a Stanford procedente de North Carolina, cuando Bobby, su padre fue nombrado director técnico de los Cradinales en 1996.



Braeden Cloutier

PRIMERA TEMPORADA, con el Clash ganó su puesto como mediocampista jugando 38 de 40 partidos, incluyendo juegos de exhibición y la Copa Abierta de los Estados Unidos siendo titular en 29 ocasiones....Anotó tres goles y cinco pases de gol, como también en los tres juegos consecutivos en abril.

Braeden Cloutier • 7

Position: Midfielder

Height: 5-11 Weight: 165

Born: Oct. 3, 1974, in Wichita, KS

Home: Campbell, CA

How Obtained: Traded to Clash from MetroStars, in exchange second-round selection in 1998 MLS College Draft, on Jan. 31,

1998.

IN FIRST SEASON with Clash, earned regular spot in midfield, playing in 38 of 40 games (including exhibitions and U.S. Open Cup), making 29 starts. ... Scored three goals and had five assists, including assists in three consecutive games in April.

1998 SEASON

MLS: Played in 30 of 32 league games, including 25 starts, scoring three goals and adding five assists. ... Made Clash debut 3/21 at Los Angeles, coming off bench in 59th minute to help Clash rally from 3-1 deficit to 3-3 tie in 4-3 shootout loss. ... Made first Clash start 3/28 vs. Colorado, playing 90 minutes. ... Scored first point as member of Clash 4/5 vs. Dallas, assisting on Eric Wynalda's 13th-minute goal. Scored first MLS goal 7/29 vs. Chicago, on well-struck shot from top of box off Jeff Baicher's assist in 32nd minute. ... Scored go-ahead goal in 60th minute 8/9 vs. MetroStars, outhustling two defenders to deflection and beating goalkeeper Tony Meola from 15 yards. ... Scored third goal of season 9/27 vs. Kansas City, on well-struck 25-yard shot in 27th minute, and was named to Soccer America's MLS Team of Week. ... Had assists in three straight games in April, starting 4/18 at Dallas with perfectly placed cross to set up Victor Mella's 71st-minute goal. ... Assisted on Eddie Lewis' 77th-minute goal 4/25 at MetroStars and on Lawrence Lozzano's 25th-minute goal 4/29 at D.C. beating two defenders into right side of penalty area. ... Other assist came 5/9 at Colorado, on Jeff Baicher's 20thminute goal. Non-league: Played in all eight games, starting four.

1997: Selected by MetroStars in second round of


	Cloutier's MLS Statistics																
Yr/Clb	GP	GS	Min	G	A	Pts	Sh	SOG	GW	SG/A	Bk	FC	FS	Off	CK	C	E
97-MET	17	10	922	0	1	1	11	5	0	0/1	0	11	26	1	0	1	0
98-SJ	30	25	2078	. 3	5	11	44	21	3	1/3	0	53	30	3	0	1	0
Totals	47	35	3000	3	6	12	55	26	3	1/4	0	64	56	4	0	2	0

Cloutier vs. Ö

1998 (G-A-P) - Colorado 0-1-1, Chicago 1-0-2, Columbus 0-0-0, Dallas 0-2-2, D.C. United 0-1-1, Kansas City 1-0-2, Los Angeles 0-0-0, MetroStars 1-1-3, Miami 0-0-0, New England 0-0-0, Tampa Bay 0-0-0. Totals 3-5-11.

Career - Colorado 0-2-2, Chicago 1-0-2, Columbus 0-0-0, Dallas 0-2-2, D.C. United 0-1-1, Kansas City 1-0-2, Los

Angeles 0-0-0, MetroStars 1-1-3, Miami 0-0-0, New England 0-0-0, Tampa Bay 0-0-0. Totals 3-6-12.



MLS Supplemental Draft (15th player selected). ... Played 17 games with MetroStars, starting 11, and assisted on one goal, setting up Giovanni Savarese 6/13 vs. Colorado.

Career: High school star in Wichita, Kansas, went to Germany at age 16 to play with Hamburg SV reserve side in German Third Division. ... Spent three years in Germany before returning to U.S. to play indoors with Las Vegas, San Diego and Wichita. ... Sockers' most valuable player in 1996. ... Former member of U.S. Under-17 national team.

Personal: Married (Danielle) with two children (daughters, Kyra, 2, and Myra, 8 months). ... Enjoys golf and fishing.

international and domestic calls.



Better still,
there are no rules
against using
your hands.



PICK UP A PHONE (NO FEET, PLEASE AND GET OUR GREAT RATES.

AT&T offers outstanding rates on your international and domestic calls. So use you head. Hook up with the official long distance company of Major League Soccer.

It's all within your reach.

CALL NOW FOR OUR GREAT RATES:

1 888 466-6666

Jimmy Conrad • 17

Position: Defender

Height: 6-2 Weight: 165 Born: Feb. 12, 1977 Home: Temple City, CA

College: UCLA

How Obtained: Allocated to Clash by MLS as "discovery

player" on Feb. 11, 1999.

ONE OF BEST defenders in A-League in 1998, helping San Diego Flash to Pacific Division championship. ... In first year as professional, was called on regularly to mark opposing team's best forward. ... Joined Flash after helping UCLA win national collegiate championship in 1997.

1998 SEASON

A-League: Played in 26 of 28 regular-season games, starting 25, while helping San Diego Flash to A-League Pacific Division championship. ... Finished second among Flash players in minutes played (2,305). ... Besides regularly marking opposition's top forward, also contributed on offense, scoring two goals and getting one assist. ... Scored first goal on header 5/29 vs. San Francisco Bay Seals. ... Also scored 9/4 vs. California Jaguars. ... Assist came 6/19 vs. Orange County Zodiac. ... Played all 465 minutes in five playoff games and had one assist.

Career: Won two national championships in same year, helping UCLA to NCAA title and San Dieguito Surf to Under-20 club championship in 1997. ... Had three goals and five assists in two seasons at UCLA, after transferring from San Diego State.

Personal: Single. ... Starred at Temple City High School and in Mountain View Youth Soccer League ... Majored in math at UCLA... Enjoys reading, writing poetry, playing basketball and video games.





UNO DE LOS MEJORES defensores de la liga A en 1998, ayudó a los Flash de San Diego al campeonato de la Pacific Division....En su primer año como profesional, fue titular regularmente para que marque a los mejores delanteros de los equipos opuestos....Se afilia al Clash, después de haber portado a la universidad de UCLA a ganar el campeonato colegial en 1997.

						Conra	id's	A-Lea	gue !	Statistic	es						
Yr/Clb	GP	GS	Min	G	A	Pts	Sh	SOG	GW	SG/A	Bk	FC	FS	Off	CK	C	E
98-SD	26	25	2305	2	1	5	19		1	0/0		48				6	0
Totals			2305								-						0



Raul Diaz Arce

LIDER DE GOLEO en la historia de la MLS, se incorporó al Clash después de un récord personal de 56 goles y 16 pases de gol en 82 juegos con el D.C. United desde 1996 hasta 1997, luego con el New England en 1998....Ha terminado entre los primeros cuatro en la liga, en las pasadas tres temporadas....Titular del equipo Nacional de El Salvador, con 28 goles en 51 presentaciones internacionales.

Raul Diaz Arce

Position: Forward

Height: 5-9 Weight: 160

Born: Feb. 1, 1970, in San Miguel, El Salvador

Home: San Miguel, El Salvador

How Obtained: Traded to Clash from MetroStars, along with Marcelo Vega, in exchange for a future allocation and future considerations, on Jan. 20, 1999, completing three-way deal in which Giovanni Savarese was traded from MetroStars to New

England.

LEADING SCORER in MLS history joins Clash after tallying 56 goals and 16 assists in 82 games with D.C. United (1996-ë97) and New England ('98). ... Has finished among top four in league scoring in each of three seasons. ... Only player in league history to score four goals in a game, has done it twice. ... Star of El Salvador's national team, with 16 goals in 53 international appearances.

1998 SEASON

MLS: Finished fourth in league in scoring, with 18 goals and eight assists in first season with Revolution. ... Was traded to New England from D.C. United on Feb. 4, to enable United to comply with MLS salary-cap regulations. ... Made Revolution debut 3/29 at D.C. United. ... Scored first goal with Revolution 4/4 at Miami. ... Scored in four consecutive games 4/4 to 4/25, including goal and assist 4/25 vs. Miami. ... Had two goals and assist 5/10 vs. Tampa Bay. ... Converted penalty kicks 5/16 vs. Kansas City and 6/14 vs. Chicago. ... Scored two goals 6/24 at MetroStars. ... Broke Revolution single-season scoring record with 11th and 12th goals of season 7/4 at Tampa Bay. ... Named MLS World All-Star Team starter. ... Scored fifth goal in six career games vs. Clash 8/15 at New England. ... Had goal and assist 8/30 at Miami.

1997: Finished third in league in scoring with 15 goals and six assists in 22 regular-season games ... Tallied two goals in three playoff appearances to help lead D.C. United to its second consecutive MLS Cup championship. ... Tied own league record with four goals 4/12 at Colorado.

						Dia	z Arc	e's M	LS S	tatistics	3						
Yr/Clb	GP	GS	Min	G	A	Pts	Sh	SOG	GW	SG/A	Bk	FC	FS	Off	CK	C	E
96-DC	28	28	2351	23	2	48	100	49	4	1/2	0	32	26	35	1	6	1
97-DC	22	20	1790	15	6	36	68	45	4	1/2	0	21	19	32	0	0	0
98-NE	32	32	2878	18	8	44	90	51	1	0/2	0	57	40	44	0	2	0
Totals	82	80	7019	56	16	128	258	145	9	2/6	0	110	85	113	1	8	1

Diaz Arce vs. ...

1998 (G-A-P) ñ Chicago 1-0-2, Colorado 1-0-2, Columbus 2-0-4, Dallas 1-1-3, D.C. United 0-2-2, Kansas City 1-0-2, Los Angeles 1-0-2, MetroStars 3-0-6, Miami 3-2-8, Tampa Bay 4-3-11, San Jose 1-0-2. Totals 18-8-44.

Career ñ Chicago 1-0-2, Colorado 9-0-18, Columbus 7-0-14, Dallas 9-2-20, D.C. United 0-2-2, Kansas City 3-0-6, Los Angeles 2-1-5, MetroStars 5-3-13, Miami 3-2-8, New England 6-0-12, Tampa Bay 6-5-17, San Jose 5-1-11. Totals 56-16-



1996: Selected by D.C. with 10th pick in first round of inaugural MLS Draft, went on to finish fourth in league in scoring with 23 goals and two assists (48 points) as United won first MLS Cup championship. ... Set league record with four goals 7/7 vs. Dallas and was named Fujifilm MLS Player of Week. ... Goal total was second in league, behind Tampa Bay's Roy Lassiter (27). ... Added six goals and one assist in playoffs, including 89th-minute game-winner 10/2 vs. MetroStars in deciding game of first-round series, and three-goal hat trick 10/10 vs. Tampa Bay. ... Scored United's first goal, first penalty kick, first road goal, first shootout goal and first playoff goal.

Career: ...Has scored 16 goals in 53 appearances with El Salvador national team. ... With L.A. Firpo in El Salvador First Division, scored 130 goals from 1991 to 1996, including 25 goals during 1995-96 season. ... Played with Dragon in El Salvador Second Division from 1988 to 1991 ... Also played a single season in Guatemala for Jalapa.

Personal: Married (Marie Antonieta) with one daughter and one son. ... Started playing soccer at age 6, playing in neighborhood in San Miguel.



John Doyle

CAPITAN del CLASH y uno de los cuatro jugadores originales del club, líder como titulares de la MLS con 84 partidos y ha jugado 7,460 minutos, figura segundo con 85 presentaciones comunitarias...Dos veces estrella de todos los tiempos de la conferencia oeste y gandor del premio BIC como él mejor defensor en 1996...58 presentaciones con el equipo Nacional de los Estados Unidos, incluyendo la Copa del Mundo de 1994.

John Doyle • 3

Position: Defender

Height: 6-3 Weight: 200

Born: April 16, 1966, in Oakland, CA

Home: Pleasanton, CA

College: USF

How Obtained: Allocated to Clash by MLS on Dec. 7, 1995

CLASH CAPTAIN and one of only four players remaining from original club leads team in MLS starts (84) and minutes played (7,459) and ranks second in appearances (85). ... Two-time Western Conference All-Star and winner of BIC Tough Defender of Year Award in 1996. ... Made 58 appearances with U.S. national team, including World Cup '90.

1998 SEASON

MLS: Clash captain played 28 games, starting 27, including full 90 minutes in 21 of final 23 games after recovering from sprained left knee that hampered him early in season. ... Scored lone goal of season 8/9 vs. MetroStars, on left-footed full volley from Victor Mella in 20th minute, and was named to Soccer America's MLS Team of Week for third time. ... Also named to Soccer America's MLS Team of Week after starring defensively 5/11 vs. Chicago and 7/25 vs. Kansas City. ... Had two assists, on Victor Mella's goal in 61st minute 3/21 at Los Angeles, and with long pass out of back that led to Lawrence Lozzano's game-winning goal in 76th minute 4/18 at Dallas. Non-league: Scored both goals 7/7 in U.S. Open Cup victory at El Paso Patriots, taking advantage of goalkeeper's fumble in 38th minute and heading home rebound after Victor Mella headed Eric Wynalda's corner kick off crossbar in 76th minute. ... Played all 120 minutes 7/22 in U.S. Open Cup quarterfinal vs. Chicago in Dallas. ... Also played 90 minutes 6/14 at Vancouver 86ers and 11/18 vs. Toluca. ... Played first 60 minutes 7/10 vs. Morelia and first half 6/30 at San Francisco Bay Seals and 5/25 at Central Coast Roadrunners.

						De	oyle'	s MLS	Stat	tistics							
Year	GP	GS	Min	G	A	Pts	Sh	SOG	GW	SG/A	Bk	FC	FS	Off	CK	C	F
96-SJ	30	30	2652	3	6	12	27	13	0	0/3	3	59	37	3	0	6	1
97-SJ	27	27	2376	2	1	5	21	12	1	0/2	3	51	25	1	1	8	0
98-SJ	28	27	2431	1	2	4	23	13	0	0/1	4	46	31	3	0	6	C
Totals	85	84	7459	6	9	21	71	38	1	0/6	10	156	93	7	1	20	1

Doyle vs. ...

1998 (G-A-P) ñ Chicago 0-0-0, Colorado 0-0-0, Columbus 0-0-0, Dallas 0-1-1, D.C. United 0-0-0, Kansas City 0-0-0, Los Angeles 0-1-1, MetroStars 1-0-2, Miami 0-0-0, New England 0-0-0, Tampa Bay 0-0-0. Totals 1-2-4. Career ñ Chicago 0-0-0, Colorado 0-1-1, Columbus 1-1-3, Dallas 0-1-1, D.C. United 1-0-2, Kansas City 1-1-3, Los Angeles 1-2-4, MetroStars 1-0-2, Miami 0-0-0, New England 1-3-5, Tampa Bay 0-0-0. Totals 6-9-21.

1997: Made Western Conference All-Star team for second successive season, playing second half 7/13 in MLS All-Star Game in New York. ... Played 27 league games, scoring two goals and one assist. ... Scored go-ahead goal 4/12 vs. Los Angeles, on 61stminute header off Eric Wynalda free kick. ... Scored second goal of season 6/1 vs. DC, on header off deflection in 86th minute. Recorded lone assist of season 6/8 vs. Kansas City, on long ball to Eric Wynalda to set up 18th-minute goal.

1996: Named BIC Tough Defender of Year as top defender in MLS and was selected to AT&T Best 11. ... Started 37 of Clash's 39 games (including playoffs and internationals), and played all 90 minutes in 35 games. ... Also played all 90 minutes as West captain in MLS All-Star Game. ... Named MLS Player of Week 6/4 for performances 5/29 vs. Kansas City and 6/1 vs. Columbus, including first MLS assist, on header into box that helped set up Altimont Butler's tying goal, vs. Columbus. ... Played best offensive game of season 8/11 vs. New England, scoring on powerful 26-yard shot and recording two assists, and was named to



Soccer America's MLS Team of the Week for third time ... Scored for second straight game 8/15 at Kansas City, heading home long cross from Jorge Rodas in 78th minute. ... Scored first MLS goal 7/20 at Columbus, heading home long throw-in from Ben Iroha in 50th minute. ... Had near-identical assists in back-to-back games vs. Colorado 8/25 and Los Angeles 9/1, heading Eric Wynalda corner kicks to Missael Espinoza for goals. Had assist 7/6 vs. New England with long pass that set up Wynalda's goal

Career: Bay Area native and World Cup veteran was first member of Clash and was named captain on Feb. 12, 1996. ... Grew up in Fremont, starring at Washington High School, and went on to win All-America honors at University of San Francisco. ... Joined U.S. national team in 1987 and played in 1988 Olympics in Seoul and in 1990 World Cup in Italy. ... Has made 58 appearances with national team, scoring four goals. ... Played two seasons with San Francisco Bay Blackhawks, helping win APSL championship in 1991. ... Also played professionally in Sweden and Germany. ... Spent 1995 season with Atlanta Ruckus and was APSL Defender of Year.

Personal: Married (Kaarin) with two children (daughter Kate, 7, son Jay, 4). ... Serves as spokesman for the MLS Kicks in for Kids program and as leader in Clash's community relations program. ... Enjoys golf.



Carlos Farias

REGRESA AL CLASH después de haber jugado una temporada con el Flash de San Diego, seguido con dos temporadas de fútbol de salón....Segundo como líder en goleo para el Flash, ayudando al equipo ha ganar el campeonato de la liga A de la Pacific Division....Seleccionado por el Clash en el Draft en 1996, pero fue suspendido durante las pruebas de prácticas del mismo año.

Carlos Farias • 22

Position: Midfielder Height: 5-6 Weight: 145

Born: May 15, 1976, in Santiago, Chile

Home: Maywood, CA

How Obtained: Selected by Clash in second round of 1999

MLS Supplemental Draft (15th player selected)

RETURNS TO CLASH after playing last season with San Diego Flash following two seasons of indoor soccer. ... Second-leading scorer for Flash, helping team win A-League Pacific Division championship. ... Selected by Clash in inaugural MLS Draft in 1996, but was waived during training camp.

1998 SEASON

A-League: Played only 20 of 28 games but still was second-leading scorer as San Diego Flash won Pacific Division championship. ... Scored nine goals, secondmost on team, and tied for team lead with five assists, for total of 23 points. ... Led team with six game-winning goals. ... Scored or assisted in five consecutive games 7/31 to 8/21, including two goals in less than three minutes 8/14 vs. New Orleans. ... Named four times to A-League Team of Week. ... Added three goals in four playoff games, including game-winning goals in 4-1 victory over Vancouver in first round and 2-1 victory over New Orleans in opening game of conference semifinals. Also scored in 4-3 shootout win over New Orleans in deciding game of conference semifinals.

Career: Selected by Clash in 15th round of inaugural MLS Draft in 1996 (148th player selected), but was waived during training camp. ... Went on to play indoors with current Clash Head Coach Brian Quinn's San Diego Sockers, leading team in scoring. ... Split 1997 season between A-League's Orange County Zodiac and Indiana Twisters indoors team, latter under current Clash Assistant Coach Jorge Espinoza.

Personal: Married (Jacqueline) with one child (son, David, 3). ...Grew up in Chile, playing for club team Cobreloa's youth side. ... Moved with family to Los Angeles at 15 and starred at Bell Gardens High School, scoring 35 goals in 23 games as junior. ... Played for Los Angeles Salsa youth team in 1995, scoring 16 goals in 12 games

						Fari	as' A	-Leag	ue S	tatistics	3						
Yr/Clb	GP	GS	Min	G	A	Pts	Sh	SOG	GW	SG/A	Bk	FC	FS	Off	CK	C	E
98-SD	26	25	2305	2	1	5	19		1	0/0		48				6	0
Totals	26	25	2305	2	1	5	19	-	1	0/0	-	48	-		-	6	0

Adam Frye • 12

Position: Defender

Height: 5-8 Weight: 159

Born: Feb. 15, 1974, in Alamogordo, NM

Home: Alamogordo, NM

College: UCLA

How Obtained: Selected by Clash in first round of 1999 MLS

Supplemental Draft (third player selected)

OFTEN A STARTER during two-plus seasons with Tampa Bay Mutiny, attempting to come back from knee injury that sidelined him for final three months of 1998 season. ... Solid contributor on '96 Mutiny team that posted best record in MLS during league's first season. ... Two of three career assists came in '97 game against Clash.



MLS: Played in 10 of Tampa Bay's first 16 games, starting eight. ... Played 725 minutes before suffering season-ending injury 6/15, spraining ligaments in right knee.



Adam Frye

TITULAR CON FRECUENCIA durante las dos con el Tampa Bay Mutiny, e intentando regresar de una lesión sufrida en la rodilla, paso hacer suplente los últimos tres meses de la temporada de 1998....Un jugador sólido, colaboró para que su equipo figure entre uno de los mejores récords durante la primera temporada en 1996....Consiguió dos de tres pases de gol en 1997 contra el Clash.

1997: Played 18 games, starting 17. ... Enjoyed finest MLS game 6/21 vs. Clash at Houlihan's Stadium, assisting on goals by Carlos Valderrama in eighth minute and Roy Lassiter in 39th minute of Mutiny's 3-1 victory. ... Played full 90 minutes in season debut 5/3 at Kansas City and was regular member of starting lineup until contracting mononucleosis in August.

1996: Fourth player selected in inaugural MLS College Draft, played 15 games, starting nine. ... Made professional debut 5/11 at Colorado, starting and playing 54 minutes before suffering hip flexor injury. ... Made two appearances as reserve before being loaned to USISL's Tampa Bay Cyclones for four games in June and July. ... Scored three goals on two-game road trip with Cyclones, getting two 7/13 in 5-1 victory at New York/New Jersey Stallions and another 7/14 in 4-3 overtime victory at defending USISL champion Long Island Rough Riders. ... Returned to Mutiny starting lineup 7/20 at Columbus, playing 60 minutes before being ejected after receiving second yellow card. ... Next played 8/3 vs. Colorado, starting as left-sided midfielder and recording first professional point with assist on Roy Lassiter's eighth-minute goal in 3-1 victory. ... Appeared in 10 of final 12 games, starting eight.

Career: College teammate of Clash's Eddie Lewis and Sean Henderson at UCLA, starting 63 of 77 games and playing more than 6,000 minutes during four-year career. ... Scored 15 goals and had eight assists. ... Co-captain, All-Far West selection and winner of club's Most Valuable Defensive Player award in 1995, helping Bruins post 13 shutouts.

Personal: Single. ... Parade All-America selection and New Mexico Player of Year as high school senior in 1992. ... Enjoys reading, hiking and biking.

						F	rye's	MLS	Stati	istics							
Yr/Clb	GP	GS	Min	G	A	Pts	Sh	SOG	GW	SG/A	Bk	FC	FS	Off	CK	C	E
96-TB	15	9	725	0	1	1	6	4	0	0/0	0	14	6	3	0	3	1
97-TB	18	17	1437	0	2	2	6	1	0	0/0	1	28	24	2	0	4	0
98-TB	10	8	710	0	0	0	3	0	0	0/0	1	7	10	1	0	1	0
Totals	43	34	2872	0	3	3	15	5	0	0/0	2	49	40	6	0	8	1

Frye vs. ...

1998 (G-A-P) - Chicago 0-0-0, Colorado 0-0-0, Columbus 0-0-0, Dallas 0-0-0, D.C. United 0-0-0, Kansas City 0-0-0, Los Angeles 0-0-0, MetroStars 0-0-0, Maimi 0-0-0, New England 0-0-0, San Jose 0-0-0. Totals 0-0-0.

Career - Chicago 0-0-0, Colorado 0-1-1, Columbus 0-0-0, Dallas 0-0-0, D.C. United 0-0-0, Kansas City 0-0-0, Los Angeles 0-0-0, Miami 0-0-0, MetroStars 0-0-0, New England 0-0-0, San Jose 0-2-2, Tampa Bay 0-0-0. Totals 0-3-3.

SHARING A PASSION



FOR TRADITION





Sean Henderson • 13

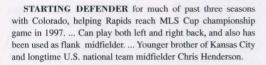
Position: Defender

Height: 6-0 Weight: 160

Born: July 25, 1972, in Everett, WA

Home: Everett, WA College: UCLA

How Obtained: Non-roster invitee to spring training.



1998 SEASON

MLS: In third season as regular defender in Colorado, played 21 games, starting 15. Started five of first six games and was used as substitute in other. ... Returned to starting lineup 5/16 at Dallas and also started 5/23 at Chicago, but was sent off in 72nd minute after being shown second yellow card and did not start next three games. ... Regained starting spot 6/18 at Los Angeles and started nine consecutive games, then missed seven games before being used as substitute in final three games of season.

1997: Played 25 games, starting 19, mostly at left back. ... Two of three goals came at MetroStars, 6/13 and 7/13. ... Other goal came 6/28 in shootout loss vs. Kansas City.

1996: Joined Rapids in July and made MLS debut 8/3 at Tampa Bay. ... Started final nine games, playing all but 30 minutes. ... Scored first MLS goal 8/7 vs. Kansas City.

Career: Played two seasons with Tus Celle in German Third Division, scoring six goals in 1995 as team narrowly missed promotion to Second Division, finishing second. ... Started UCLA career by helping Bruins win national championship coming off bench as freshman in 1990. ... Two-time all-Far West selection, served as tri-captain as senior in 1993, scoring nine goals with nine assists, on team that included current Clash teammates Eddie Lewis and Adam Frye. ... Played in 1991 U.S. Olympic Festival.

Personal: Single ... Majored in history at UCLA. ... Shared two state high school championships, national collegiate championship and three seasons in Colorado with older brother, Chris, traded during offseason to Kansas City.





DENFENSOR TITULAR en las pasadas tres temporadas con Colorado, ayudando a los Rapidos ha disputar el campeonato de la MLS en 1997....Diestro para jugar en la izquierda como también en la derecha y por supuesto en la mediacancha....Su hermano mayor Chris Henderson, jugador del Kansas City y mediocampista de la Selección de los Estados Unidos.

						Hene	lerso	n's M	ILS S	tatistic	s						
Yr/Clb	GP	GS	Min	G	A	Pts	Sh	SOG	GW	SG/A	Bk	FC	FS	Off	CK	C	E
96-COL	9	9	780	1	0	2	7	3	0	0/0	0	7	10	0	6	0	0
97-COL	25	19	1650	3	0	6	20	12	0	1/2	1	40	24	1	0	5	0
98-COL	21	15	1266	0	0	0	6	2	0	1/1	1	20	14	0	0	3	1
Totals	55	43	3696	4	0	8	33	17	0	2/3	2	67	48	1	6	8	1

Henderson vs. ...

1998 (G-A-P) - Chicago 0-0-0, Columbus 0-0-0, Dallas 0-0-0, D.C. United 0-0-0, Kansas City 0-0-0, Los Angeles 0-0-0, MetroStars 0-0-0, Miami 0-0-0, New England 0-0-0, San Jose 0-0-0, Tampa Bay 0-0-0. Totals 0-0-0.

Career - Chicago 0-0-0, Colorado 0-0-0, Columbus 0-0-0, Dallas 0-0-0, D.C. United 0-0-0, Kansas City 2-0-4, Los Angeles 0-0-0, Miami 0-0-0, MetroStars 2-0-4, New England 0-0-0, San Jose 0-0-0, Tampa Bay 0-0-0. Totals 4-0-8.



David Kramer

ARQUERO NUMERO UNO del CLASH en la pasada temporada y media a sido él arquero estrella de todos los tiempos, líder en ocho de nueve categorias mayores de arquero....Incluyendo 36 presentaciones de liga y ha jugado 3,147 minutos, con un total 129 salvadas de gol, 15 victorias y 6 penales (Shutouts)...Comenzo la temporada de 1999 con el club y con un récord seguido de 341 sin dejar otorgar un gol.

David Kramer • 1

Position: Goalkeeper Height: 6-3 Weight: 185

Born: Aug. 1, 1972 in Cupertino, CA

Home: Mountain View, CA College: Fresno State

How Obtained: Signed as free agent July 9, 1997

CLASH'S NO. 1 GOALKEEPER for past 1 1/2 seasons and club's all-time leader in eight of nine major goalkeeping categories, including appearances (36), minutes played (3,146), saves (127), victories (15) and shutouts (6). ... Begins '99 season with club-record streak of 341 minutes without yielding a goal.

1998 SEASON

MLS: After sharing job during first half of season, regained starting role for final three months, compiling 7-4 record in final 11 starts and 1.08 goals-against average in final 12 starts. ... Finished season with three consecutive shutouts -- 9/16 vs. Los Angeles, 9/20 at Los Angeles and 9/27 vs. Kansas City -- setting club record with 341 consecutive scoreless minutes. ... Lowered GAA from 2.63 in June to 1.65 (fifth-best in league) by season's end. ... Started first seven games of season before giving way to rookie Andy Kirk for six games, ending streak of 23 consecutive starts (counting exhibitions and U.S. Open Cup) since joining Clash in July 1997. ... Recorded first shutout of season 4/11 vs. Chicago, making eight saves. ... Made five saves and maintained clean sheet for first 64 minutes 6/27 vs. Los Angeles, before Galaxy rallied to win on two second-chance goals. ... Made two brilliant saves in regulation and another during shootout in 7/3 victory vs. Columbus, ending personal five-game losing streak. ... Saved all three shootout attempts in 7/25 victory vs. Kansas City. ... Made three saves in shutout victo-

						Kr	amer	's ML	S Stat	istics							
Yr/Clb	GP	GS	Min	Sh	Sv	C/P	GA	GAA	PG	PA	SG	SA	W	L	so	C	E
96-LA	15	8	855	83	52	31	22	2.32	4	4	11	21	6	5	2	0	0
97-LA	9	9	810	55	39	30	13	1.44	2	2	11	18	2	7	2	0	0
-SJ	12	12	1021	68	45	50	20	1.76	1	2	5	14	5	7	1	0	0
-Total	21	21	1831	123	84	80	33	1.62	3	4	16	32	7	14	3	0	0
98-SJ	24	24	2125	132	82	66	39	1.65	2	3	19	37	10	14	5	0	0
Totals	60	53	4811	338	218	177	94	1.76	9	11	46	90	23	33	10	0	0

Kramer vs. ...

1998 (W-L-GAA) - Chicago 2-2-1.61, Colorado 0-3-2.33, Columbus 1-0-1.00, Dallas 3-1-1.25, D.C. United 0-1-3.00, Kansas City 2-0-0.50, Los Angeles 1-3-1.25, Metrostars 1-1-2.50, Miami 0-1-2.00, New England 0-1-3.00, Tampa Bay 0-1-1.00. Totals 10-14-1.65.

Career - Chicago 2-2-1.61, Colorado 3-5-1.83, Columbus 2-1-1.24, Dallas 5-4-1.69, D.C. United 0-3-1.67, Kansas City 2-4-1.63, Los Angeles 2-4-1.67, MetroStars 3-4-1.61, Miami 0-1-2.00, New England 1-1-1.74, San Jose 2-1-2.33, Tampa Bay 1-3-2.51. Totals 23-33-1.75.

ry 7/29 vs. Chicago. ... Made seven saves 8/9 vs. MetroStars. ... Made five saves in regulation and three more in shootout 8/22 vs. Dallas. ... Played one of best games of season 9/13 at Dallas, making four saves and recording six catches/punches 3-1 victory. Non-league: Allowed only four goals in 496 minutes (0.73 GAA), including shutout 7/7 in U.S. Open Cup win at El Paso Patriots. ... Did not allow a goal while playing first half 6/14 at Vancouver 86ers and 6/30 at San Francisco Bay Seals and second half 5/25 at Central Coast Roadrunners.

1997: Midseason acquisition started final 15 games (counting exhibition and U.S. Open Cup matches). ... Made Clash debut 7/20 at Tampa Bay. ... Recorded first Clash victory 7/27 in U.S. Open Cup over Central Coast Roadrunners. ... Had eight saves, including club-record seven in first half, in 8/3 victory at New England. earning first MLS victory with Clash. ... Starred in shootout 8/9 vs. Columbus, saving three straight shots as Clash rallied from 3-1 deficit for 4-3 win. ... Tied club record with nine saves 8/17 at Los Angeles, earning fourth consecutive




victory. ... Recorded first shutout as member of Clash and fifth MLS career shutout 9/6 vs. MetroStars, making four saves, and made Soccer America's MLS Team of Week. ... Started season with Los Angeles Galaxy, playing every minute of first nine games. ... Waived 6/13 after going 2-7, despite 1.44 goals-against average that was third-best in league. ... Had two shutouts with Galaxy. ... Played six games with A-League's Colorado Foxes, going 4-2 record with 1.30 GAA, before signing with Clash.

1996: Selected by Galaxy in second round of inaugural MLS Draft (14th player selected). ... Appeared in 15 games as reserve behind Jorge Campos, going 6-5 with 2.29 GAA and two shutouts. ... Went 2-0 and did not allow a goal in three playoff appearances totaling 72 minutes.

Career: High school star at Bellarmine Prep in San Jose ... Played every minute of four-year career at Fresno State, winning first-team All-America honors in 1994. ... Four-time all-conference and two-time All-Far West selection led Bulldogs to Mountain Pacific Sports Federation championship in 1994, setting a school record with 0.46 GAA. ... Started pro career with Monterey Bay Jaguars in 1995, helping team to USISL Western Division title.

Personal: Married (Jennifer) ... Holds bachelor's degree in industrial technology. ... Parents (Peter and Jean) have been Clash season-ticket holders since inaugural season.



Eddie Lewis

BRILLA en el EQUIPO NACIONAL de U.S.A es el líder de todos los tiempos del Clash con 86 presentaciones de la MLS... Entre uno de los terceros con 20 pases de gol, como titular tiene 71 partidos y ha jugado 6,321 minutos, seis de ellos con 30 puntos... Empezó la temporada de 1999 con tres presentaciones para el equipo Nacional de los Estados Unidos, su primer gol internacional lo disfrutó el 21 de febrero con una victoria de 2-1 contra Chile en Fort Lauderdale, después de asistir un pase de gol el 6 de febrero contra Alemania, ganandole 3-0 en Jacksonville.

Eddie Lewis • 21

Position: Midfielder/Defender **Height:** 5-10 **Weight:** 155

Born: May 17, 1974 in Cerritos, CA

Home: Cerritos, CA College: UCLA

How Obtained: Selected by Clash in third round of 1996 MLS

College Draft (23rd player selected)

BUDDING U.S. NATIONAL STAR is Clash's all-time leader in MLS appearances (86). ... Ranks third in assists (20), games started (71) and minutes played (6,321 and sixth in scoring (30 points). ... Began '99 season with three appearances for U.S. national team, scoring first international goal 2/21 in 2-1 victory over Chile in Fort Lauderdale after assisting on goal 2/6 in 3-0 upset of Germany in Jacksonville.

1998 SEASON

MLS: Only Clash player to start all 32 league games, playing 2,835 of 2,880 minutes, sitting out only in second half 7/15 at Miami. ... Left-sided midfielder for most of career also played left back during second half of season. ... Had three goals and four assists and led team in shootout goals with five in seven attempts. ... Scored two goals 4/25 at MetroStars, converting brilliant 28-yard free kick in 10th minute and taking pass from Brian Sebapole to score again in 77th minute. ... Other goal came 5/9 at Colorado, off assists from Jeff Baicher and Wade Barrett 24 seconds into second half. ... Recorded first assist on 61st-minute free kick that led to Victor Mella's goal 3/21 at Los Angeles. ... Recorded two assists 7/29 vs. Chicago, helping set up Jeff Baicher in 70th minute and Eric Wynalda in 77th minute, and was named to Soccer America's MLS Team of Week. ... Other assist came 8/22 vs. Dallas, with perfectly placed free kick that Ronald Cerritos headed home in 32nd minute. ... Had two other near-assists, on free kick that helped set up Francisco Uribe's 76th-minute goal 6/11 at Chicago and corner kick that set up Richard Gough's 15th-minute goal

						L	ewis'	MLS	Stati	istics							
Yr/Clb	GP	GS	Min	G	A	Pts	Sh	SOG	GW	SG/A	Bk	FC	FS	Off	CK	C	E
96-SJ	25	13	1253	0	3	3	14	7	0	0/1	1	18	23	3	7	1	1
97-SJ	29	26	2233	2	13	17	35	21	0	2/4	2	37	41	17	60	0	1
98-SJ	32	32	2835	- 3	4	10	52	23	0	5/7	2	29	63	8	60	3	0
Totals	86	71	6321	5	20	30	101	51	0	7/12	5	84	127	28	127	4	2

Lewis vs. ...

1998 (G-A-P) - Chicago 0-2-2, Colorado 1-0-2, Columbus 0-0-0, Dallas 0-1-1, D.C. United 0-0-0, Kansas City 0-0-0, Los Angeles 0-1-1, MetroStars 2-0-4, Miami 0-0-0, New England 0-0-0, Tampa Bay 0-0-0. Totals 3-4-10.

Career - Chicago 0-2-2, Colorado 1-1-3, Columbus 0-1-1, Dallas 0-3-3, D.C. United 0-2-2, Kansas City 0-1-1, Los

Angeles 1-3-5, MetroStars 2-1-5, Miami 0-0-0, New England 0-3-3, Tampa Bay 1-3-5. Totals 5-20-30.

6/27 vs. Los Angeles. Non-league: Played in all eight Clash non-league games, starting seven. ... Assisted on Ronald Cerritos' 36th-minute goal 5/5 vs. Chivas in Portland. U.S. National Team: Called up by new coach Bruce Arena for 11/6 match vs. Australia at Spartan Stadium. Started and played 73 minutes in scoreless draw.

1997: Led Clash in assists with 13, tying Eric Wynalda's single-season record set in 1996. ... Also had two goals, scoring first MLS goal 7/13 vs. Tampa Bay, on 56th-minute header off assists from Christopher Sullivan and Jeff Baicher, in game in which he also assisted on Ronald Cerritos' 70th-minute goal. ... Second goal came 9/21 vs. Los Angeles, on picturesque header off cross from Eric Wynalda in 68thminute. ... Was named to Soccer America's MLS Team of Week after assisting on two goals 6/28 vs. Dallas, crossing to Shawn Medved to help set up Lawrence Lozzano's go-ahead goal in 71st minute and to Dominic Kinnear for clinching goal in 90th minute. ... Had four assists in three games in April, highlighted



by brilliant cross-field pass to set up Jeff Baicher's game-tying goal in 78th minute 4/26 at DC. ... Set up Ronald Cerritos and Istvan Urbanyi 4/12 vs. Los Angeles and Jeff Baicher 4/19 at Columbus. ... Had third two-assist game of season 8/3 at New England, twice setting up Lawrence Lozzano.

1996: Played in 33 games (including playoffs and internationals), starting 15. ... Started seven straight games from 6/8 through 7/17, helping team to five victories. ... Player of Game 6/12 vs. Pumas, playing all 90 minutes for first time and assisting on Paul Bravo's first-half goal. ... Made MLS debut 4/6 in 89th minute of Inaugural Game and first start 4/28 at Los Angeles. ... Came off bench to play final 32 minutes 5/18 at Tampa Bay and was credited with first MLS assist, crossing to Troy Dayak who fed Bravo for score. ... Made U.S. national team debut 10/16, playing all 90 minutes in 4-1 loss to Peru in Lima.

Career: Played four years at UCLA, scoring 30 goals and recording 28 assists. ... Led Bruins in scoring as senior in 1995, with 11 goals and 10 assists (32 points).

Personal: Single. ... Majored in sociology at UCLA. ... Enjoys snow skiing, surfing, tennis and golf.

THIS HEADER'S RIGHT ON GOAL.

Budweiser



undweiser com

Joey Martinez • 6

Position: Defender

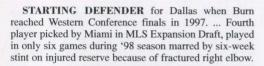
Height: 6-0 Weight: 160

Born: Dec. 28, 1975, in Escondido, CA

Home: Escondido, CA

How Obtained: Selected by Clash in first round of 1998 MLS

Waiver Draft (second player selected).



1998 SEASON

MLS: Fourth player selected by Miami Fusion in MLS Expansion Draft did not play first three months of season, including six-week stint on injured list because of fractured right elbow. ... Made Fusion debut 6/13 vs. MetroStars, starting and playing 59 minutes. ... Started 6/27 vs. Tampa Bay, playing 73 minutes. ... Played 90 minutes for first time 7/15 vs. San Jose. ... Played first half 7/18 vs. Los Angeles. ... Started 9/9 vs. Columbus but was ejected in 33rd minute. ... Played 90 minutes 9/27 vs. Tampa Bay. ... In six games, all starts, totaled 390 minutes, mostly at left back but also in central defense.

1997: Selected by Dallas Burn in second round of MLS Supplemental Draft. ... Appeared in 19 games, all starts, at left back and in central defense. ... Played 1,502 minutes.

Career: At age 18, signed with A-League's Milwaukee Rampage in 1995. Played 16 games, all starts, and was named Midwest Division Rookie of Year. ... Played seven games, six starts, with Rampage in 1996, recording one assist. ... Spent 1995-96 indoor season with Detroit Rockers of NPSL ... At age 15, signed semi-pro contract with San Diego Nomads in 1990.

Personal: Married (Elizabeth) with three children (sons Joey, 3, and Daniel, 2, and daughter Irene, 1). ... Standout midfielder at San Pasqual High School in Escondido from 1990 to '94.



Joey Martinez

DEFENSOR TITULAR del Dallas cuando este alcanzó las finales de la conferencia de oeste en 1997....Cuarto jugador escogido por Miami en la expanción de la MLS, Jugó solamente 6 juegos durante la temporada de 1998, por lesión en el codo derecho....Seleccionado por el Clash en la primera ronda de la MLS de 1998.

			ASSESSMENT AND ADDRESS OF THE PARTY OF THE P
Martine	BATT	0	

Yr/Clb	GP	GS	Min	G	A	Pts	Sh	SOG	GW	SG/A	Bk	FC	FS	Off	CK	C	E
97-DAL	19	19	1503	0	0	0	2	2	0	0/0	2	24	5	0	0	4	0
98-MIA	6	6	390	0	0	0	2	0	0	0/0	1	10	1	0	0	1	1
Totals	25	25	1893	0	0	0	4	2	0	0/0	3	34	6	0	0	5	1

Martinez vs. ...

1998 (G-A-P) - Chicago 0-0-0, Colorado 0-0-0, Columbus 0-0-0, Dallas 0-0-0, D.C. United 0-0-0, Kansas City 0-0-0, Los Angeles 0-0-0, MetroStars 0-0-0, New England 0-0-0, San Jose 0-0-0, Tampa Bay 0-0-0. Totals 0-0-0. Career - Chicago 0-0-0, Colorado 0-0-0, Columbus 0-0-0, Dallas 0-0-0, D.C. United 0-0-0, Kansas City 0-0-0, Los Angeles 0-0-0, Miami 0-0-0, MetroStars 0-0-0, New England 0-0-0, San Jose 0-0-0, Tampa Bay 0-0-0. Totals 0-0-0.



Richard Mulrooney

ESCOGIDO del CLASH en el DRAFT es uno de los siete jugadores en la historia de la NCAA, con un récord personal de 50 pases de gol en su carrera, contando 51 en cuatro temporadas en la universidad de Creighton....Ayudando a Creighton a los cuartos de final, como estudiante de segundo año y en su último año a los octavos de final de la NCAA.

Richard Mulrooney • 30

Position: Midfielder

Height: 5-9 Weight: 160

Born: Nov. 3, 1976, in Memphis, TN

Home: Memphis, TN **College:** Creighton

How Obtained: Selected by Clash in first round of 1999 MLS

College Draft (third player selected)

CLASH'S TOP DRAFT PICK is one of only seven players in NCAA history to record 50 assists in his career, notching 51 in four seasons at Creighton University. ...Helped Creighton to NCAA Final Four as sophomore and to final eight as senior.

1998 SEASON

College: First-team All-America, as selected by National Soccer Coaches Association of America. ... Team co-captain scored eight goals and tied own school and Missouri Valley Conference record of 16 assists while leading Creighton to quarterfinal round of NCAA playoffs. ... MVC Player of Year, also named Most Valuable Player at conference tournament. ... Preseason finalist for both Hermann Trophy and MAC (Missouri Athletic Club) Award. Other: Played in prestigious adidas Summer League for second consecutive season.

Career: At Creighton, set school and Missouri Valley Conference record with 16 assists as sophomore in 1996, helping team to NCAA Final Four. ... Made MVC All-Newcomer team as freshman in 1995 and made first-team all-conference in 1996 and 1997. ... Also made all-MVC Tournament team in '96 and '97. ... First-team All-Midwest Region selection in 1997, after making second team in '96.

Personal: Single. ... As senior at Christian Brothers Academy in Memphis, Tenn., was named a Soccer America "Super 11 Recruit" and one of USA Today's "Top 25 Seniors" in 1994. ... Also won Under-19 All-America honors. ... Played in France with Olympic Development Team in 1994 and helped South team win Puma Cup championship in 1995. ... Majored in business at Creighton and plans to finish degree through correspondence.

Esmundo Rodriguez • 14

Position: Midfielder

Height: 5-8 **Weight:** 140 **Born:** May 25, 1977

Home: Dallas, TX College: Indiana

How Obtained: Assigned to Clash as MLS "Project-40"

player on Aug. 9, 1997.

ENTERING THIRD PRO season, but still only 21 years old. ... Split time between Clash, MLS Pro-40 team and U.S. Under-23 national team in 1998 and will play with P-40 team and U-23 team again in '99. ... Spent part of offseason training with legendary Glasgow Rangers club in Scotland, then joined P-40 team on tour of England, helping club to five-game sweep of English reserve sides.



MLS: Made three league appearances, coming off bench 4/11 vs. Chicago for 12 minutes, 5/3 vs. New England for 19 minutes and 6/6 at Colorado for 21 minutes. ... Non-league: Made five appearances, getting most significant playing time of season 7/22 in final 23 minutes of U.S. Open Cup quarterfinal vs. Chicago in Dallas. ... Played final 35 minutes 5/5 vs. Chivas in Portland, final 60 minutes 5/25 at Central Coast Roadrunners, second half 6/30 at San Francisco Bay Seals and second half 7/10 vs. Morelia. Project-40: Played 18 games (14 starts) with Pro-40 team in A-League, scoring two goals and adding one assist. ... Also played with P-40s during five-game sweep of English reserve sides in December.

1997: Made MLS debut Aug. 9, 1997 against Columbus, coming off bench to play final six minutes. ... In only other Clash appearance, played second half Sept. 24 at California Jaguars. ... Also played on loan to A-League's Seattle Sounders and with U.S. Under-20 national team in World Youth Championships in Malaysia.

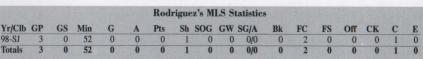
Career: Part of player pool for Under-23 national team that will represent U.S. in Pan-American Games in Canada. Youth soccer star in Dallas spent one season at Indiana University before signing at 18 with Monterrey in Mexican League, playing in fall of 1996 and spring of 1997.

Personal: Married (Catalina) with an infant son (Michael Esmundo).





TERCERA TEMPORADA PROFESIONAL con solo 21 años de edad....Dividió su tiempo entre el Clash, projecto 40 y el equipo Nacional de los Estados Unidos menores de 23 (U-23) en 1998, y jugará en el equipo de projecto 40 en 1999....Fuera de temporada estuvo entrenando con el legendario Glasgow Rangers, club de Escocia, luego con el equipo de projecto 40 fueron a una gira por Inglaterra, dando a una barriada de cinco juegos con la reserva de los ingleses.



Rodriguez vs....

1998 (G-A-P) - Chicago 0-0-0, Colorado 0-0-0, Columbus 0-0-0, Dallas 0-0-0, D.C. United 0-0-0, Kansas City 0-0-0, Los Angeles 0-0-0, MetroStars 0-0-0, Maimi 0-0-0, New England 0-0-0, Tampa Bay 0-0-0. Totals 0-0-0. Career - Chicago 0-0-0, Colorado 0-0-0, Columbus 0-0-0, Dallas 0-0-0, D.C. United 0-0-0, Kansas City 0-0-0, Los

Angeles 0-0-0, Miami 0-0-0, MetroStars 0-0-0, New England 0-0-0, Tampa Bay 0-0-0. Totals 0-0-0.



Tim Weaver

COMO NOVATO EN 1998 como titular se gano el puesto de defensor derecho, jugando 12 juegos antes que la temporada se termine, sufrió una rotedura de pierna en julio en un juego de exhibición contra Morelia...Tercer jugador seleccionado en 1998 en el Draft Supplemental, después de haber ayudado a los Bay Seals de San Francisco a ganar sobre el Clash en el estadio Spartan, y Kansas City en la Copa Abierta de los Estados Unidos en 1997.

Tim Weaver • 16

Position: Defender

Height: 5-11 Weight: 170

Born: April 30, 1975, in Livermore, CA

Home: San Francisco, CA

College: USF

How Obtained: Selected by Clash in first round of 1998 MLS

Supplemental Draft (third player selected)

AS ROOKIE IN 1998, won starting spot at right back, playing 12 games before suffering season-ending broken right leg in July exhibition vs. Morelia. ... Third player selected in '98 Supplemental Draft after helping San Francisco Bay Seals to victories over Clash and Kansas City in '97 U.S. Open Cup.

1998 SEASON

MLS: Rookie defender won starting spot at beginning of season but missed final three months because of broken right leg. ... Started and played all 90 minutes in 12 of first 13 league games, missing only 3/28 vs. Colorado, then sat out four league and three non-league games with strained abdominal muscle. Non-league: In first appearance after recovering from abdominal strain, suffered broken right tibia in 70th-minute collision 7/10 vs. Morelia. ... Played 90 minutes 5/5 vs. Chivas in Portland.

Career: Played on semi-professional basis with San Francisco Bay Seals in 1997, scoring one goal and four assists in 34 games and helping Seals to upsets of Clash and Kansas City on their way to U.S. Open Cup semifinals. ... Played previous three seasons with Seals on amateur basis, earning Defensive Player of Year honors in 1996 ... Played at University of San Francisco from 1993 to 1996. ... Named West Coast Conference Freshman of Year in 1993 and All-WCC in '93 and '94.


Personal: Single. ... Grew up in Tri-Valley Football Club in Livermore and starred at Granada High School. ... Earned degree in Exercise & Sports Science at USF.

Wagnan			

Yr/Clb	GP	GS	Min	G A	Pts	Sh	SOG	GW SG/A	Bk	FC	FS	Off CK C E
98-SJ	12	12	1080	0 0	0	2	2	0 0/0	1	17	13	1 0 3 0
Totals	12	12	1080	0 0	0	2	2	0 0/0	1	17	13	1 0 3 0

Weaver vs. ...

1998 (G-A-P) - Chicago 0-0-0, Colorado 0-0-0, Columbus 0-0-0, Dallas 0-0-0, D.C. United 0-0-0, Kansas City 0-0-0, Los Angeles 0-0-0, MetroStars 0-0-0, Miami 0-0-0, New England 0-0-0, , Tampa Bay 0-0-0. Totals 0-0-0. Career - Chicago 0-0-0, Colorado 0-0-0, Columbus 0-0-0, Dallas 0-0-0, D.C. United 0-0-0, Kansas City 0-0-0, Los Angeles 0-0-0, Miami 0-0-0, MetroStars 0-0-0, New England 0-0-0, Tampa Bay 0-0-0. Totals 0-0-0.



"PROJECT-40"

"Project-40" is a joint venture between Major League Soccer and U.S. Soccer, aimed at identifying America's top young soccer talent and providing it with valuable training opportunities in the professional arena in order to enhance international success. These players are afforded the chance to train with and compete for Major League Soccer teams on a daily basis. Project-40 signees earn the minimum MLS salary and are awarded a five-year academic package covering tuition by the United States Soccer Federation. Project-40's goal is to provide each player with the opportunity to participate in 40-60 quality contests each year, on various professional levels, enabling the player to develop at a faster pace than ever before,during the extremely important years when he is 18 to 22 years of age. MLS has created a traveling Project-40 squad that will compete in the USL's Division II A-League during the summer of 1999. In addition to each player's MLS schedule, this ensures that each Project-40 player would play an unprecedented amount of games at the two highest professional levels available in the United States.



Eric Wynalda

LIDER de TODOS los TIEMPOS de goleó en la historia del equipo de los Estados Unidos, con 32 goles en 101 presentaciones internacionales, veterano de tres copas mundiales....De préstamo al equipo León, hasta que termine la temporada de verano, de la liga de la Primera División de México....Pese a que fue titular solamente en 25 juegos de los 64 juegos de liga en las pasadas dos temporadas en el Clash, figura entre los primeros del club, con un récord personal de 21 goles, 29 pases de gol y 71 puntos, que lo colocan en segundo lugar en las estadisticas de la MLSAnotó el primer gol en la historia de la MLS en el estadio Spartan.

Eric Wynalda • 11

Position: Forward

Height: 6-1 Weight: 172

Born: June 9, 1969, in Fullerton, CA

Home: Westlake Village, CA College: San Diego St.

How Obtained: Allocated to Clash by MLS on Jan. 23, 1996.

ALL-TIME LEADING SCORER in U.S. history, with 32 goals in 101 international appearances, and a three-time World Cup veteran. ... On loan to Leon until end of Mexican First Division season. ... Despite starting only 25 of Clash's 64 league games in past two seasons, ranks first on club in career assists (29) and second in both goals (21) and scoring (71 points). ... Scored first goal in MLS history.

MLS: For second straight season was limited to parttime duty because of injuries and U.S. national team commitments. ... Played only 16 league games, scoring six goals with five assists. ... Scored goals in each of first three games before suffering sprained left tibiofibular ligament 4/5 vs. Dallas. ... Did not return to Clash until after World Cup, then played 13 straight games before missing final four games because of strained right calf. ... Had goal and assist in season opener 3/21 at Los Angeles, setting up Lawrence Lozzano with perfect cross in 43rd minute then scoring stunning goal on curling 23yard shot from left side of penalty arc in 78th minute. ... Converted 74th-minute penalty kick 3/28 vs. Colorado, and also scored in shootout. ... Scored 13th-minute goal 4/5 vs. Dallas before being injured in shootout-attempt collision with goalkeeper Garth Lagerwey. ... Did not rejoin Clash until after World Cup, playing 90 minutes 6/27 vs. Los Angeles, assisting on Richard Gough's 15thminute goal, barely 24 hours after returning from France. ... Assisted on Ronald Cerritos' game-tying goal in 84th minute 7/3 vs. Columbus and converted in first round of shootout. ... Assisted on Richard Gough's 78th-minute goal 7/15 at Miami. ... Scored in 42nd minute 7/25 vs.

						Wy	nalda	a's MI	S Sta	atistics							
Yr/Clb	GP	GS	Min	G	A	Pts	Sh	SOG	GW	SG/A	Bk	FC	FS	Off	CK	C	E
96-SJ	27	26	2326	10	13	33	68	38	3	5/10	0	39	55	40	107	6	0
97-SJ	14	9	923	5	11	21	28	14	1	2/2	0	8	19	10	29	2	0
98-SJ	16	16	1424	6	5	17	60	31	0	3/7	0	17	26	18	68	2	0
Totals	57	51	4673	21	29	71	156	83	4	10/19	0	64	100	68	204	10	0


Wynalda vs. ...

1998 (G-A-P) - Chicago 1-0-2, Colorado 1-0-2, Columbus 0-1-1, Dallas 1-0-2, D.C. United 0-0-0, Kansas City 1-0-2, Los Angeles 1-2-4, MetroStars 1-0-2, Miami 0-1-1, New England 0-0-0, Tampa Bay 0-1-1. Totals 6-5-17.

Career - Chicago 1-0-2, Colorado 2-4-8, Columbus 1-3-5, Dallas 1-2-4, D.C. United 2-2-6, Kansas City 6-4-16, Los

Angeles 2-7-11, MetroStars 2-0-4, Miami 0-1-1, New England 2-2-6, Tampa Bay 2-4-8. Totals 21-29-71

Kansas City, converted in first round of shootout and was named to Soccer America's MLS Team of Week. ... Scored 7/29 vs. Chicago, with well-struck finish off long pass from Eddie Lewis in 77th minute. ... Scored sixth goal of season 8/9 vs. MetroStars, on assist from Ronald Cerritos in 76th minute. ... Assisted on Ronald Cerritos' 80thminute goal 9/3 at Tampa Bay. Nonleague: Had two goals and two assists in five games. ... Played first half 6/30 at San Francisco Bay Seals, scoring in eighth minute and assisting on Ronald Cerritos' goal in 45th minute. ... Played 90 minutes 7/7 in U.S. Open Cup win at El Paso Patriots, assisting on John Doyle's goal in 78th minute. ... Played first half 7/10 vs. Morelia, scoring on penalty kick in 35th minute. ... Played all 120 minutes 7/22 in U.S. Open Cup quarterfinal vs. Chicago in Dallas, and all 90 minutes 11/18 vs. Toluca. U.S. National Team: Played 12 times for U.S. in 1998. recording one goal and three assists. ... Started in World Cup opener 6/15 vs. Germany and came on as substitute 6/25 vs. Yugoslavia.



1997: Missed 22 of Clash's 37 games, because of national team commitments and nagging right groin injury, but still finished fourth on club in scoring with five goals and 11 assists (21 points) in 14 MLS games. . . Started only nine league games, spending three stints on MLS injured reserve with groin problems. . . . Scored two goals 3/29 at Kansas City, first on brilliant run from midfield through Wizards defense in 50th minute, second on penalty kick in 65th minute. . . . Scored highlightfilm goal 6/8 vs. Kansas City, taking long pass from John Doyle and chipping ball over goalkeeper's head from right edge of penalty area, and also assisted on Lawrence Lozzano's goal. . . . Named MLS Fujifilm Player of Week after assisting on all three goals 6/15 at Kansas City. . . . Named four times to *Soccer America's* MLS Team of the Week.

1996: Scored first goal in MLS history, later selected as MasterCard Goal of the Year, to lift Clash to 1-0 victory over D.C. United 4/6 in MLS Inaugural Game. ... Went on to win Clash's Budweiser Scoring Champion award with 33 points (10 goals, 13 assists), tied for sixth in league. ... One of only two MLS players (along with Kansas City's Preki) to reach double figures in both goals and assists.

Career: U.S. national team's all-time leading scorer, with 32 goals in 101 international matches, including appearances in three World Cups. ... Scored one of most memorable goals in U.S. soccer history in Americans' World Cup opener in '94, converting spectacular, bending 28-yard free kick to give Americans 1-1 tie with Switzerland in Detroit. ... Named to all-tournament team after leading U.S. team's surprising run to semifinals of Copa America '95 in Uruguay, scoring two goals in 2-1 victory over Chile and another in stunning 3-0 win over Argentina. ... First American-born player to play in Germany's prestigious Bundesliga, scoring nine goals in first 10 matches with FC Saarbruecken in 1992. ... Also played in Germany with VfL Bochum before contract was purchased by MLS on Jan. 8, 1996. ... Started professional career with San Francisco Bay Blackhawks (1990-92), helping win '91 APSL championship. ... U.S. Soccer Male Athlete of Year in 1996.

Personal: Wife (Amy) is a physical trainer. ... An avid golfer and enthusiastic hockey fan. ... Three-time all-state selection at Westlake Village High School and California Interscholastic Federation Player of the Year in 1986. ... Played three years at San Diego State, leading Aztecs to

NCAA championship game as freshman.



Todd Duncan

Seleccionado por el Clash en la tercera ronda del Draft colegial de la MLS en 1999 (27avo jugador seleccionado), después de haber sido titular en 76 de 77 juegos en la universidad de San José en los pasados cuatro años...también es jardinero titular de béisbol del equipo de la universidad de San José State, y decidirá después de la temporada colegial que profesión escojer para su carrera profesional.

Todd Duncan

Position: Defender

Height: 6-0 Weight: 170 Born: January 26, 1978

Selected by Clash in third round of 1999 MLS College Draft (27th player selected) after starting 76 of 77 games at San Jose State during past four years. ... Also a starting outfielder at SJS, will decide after baseball season which sport to pursue professionally. ... Defensive leader of Spartans, also scored three goals while helping team to 15-6-1 record during senior season. ... All-Western Athletic Conference selection as junior and SJS Most Valuable Player as junior and senior. ... Native of Van Nuys, attended Bellarmine Prep in San Jose, leading Bells to three Central Coast Section championships ... Business major.



Anthony Farace

Seleccionado por el Clash en la tercera ronda del Draft suplemental de la MLS en 1999 (21 avo jugador seleccionado)....Uno de los cuatro jugadores que se alían al Clash, procedentes del Flash de San Diego, equipo campeón de la liga A del Pacific Division, regresa de una lesión en la rodilla, que lo forsó a estar fuera de la temporada de 1998.

Anthony Farace • 28

Position: Forward

Height: 6-0 **Born:** May 10, 1976

Weight: 175

Selected by Clash in third round of 1999 MLS Supplemental Draft (21st player selected). ... One of four players to join Clash from A-League Pacific Division champion San Diego Flash, coming back from knee injury that forced him to miss entire 1998 season. ... Youngest player ever to play in Continental Indoor Soccer League, as member of Anaheim Splash in 1996. ... Former member of U.S. beach soccer team. ... Caught attention of Clash Coach Brian Quinn as two-time All-California Interscholastic Federation player at Patrick Henry High School in San Diego.

Wojtek Krakowiak

Position: Forward

Height: 5-9 Weight: 165 Born: Augutst 6, 1976

Selected by Clash in second round of 1999 MLS College Draft (15th player selected) after winning Hermann Trophy as nation's top player following senior season at Clemson. ... Passed over early in draft after expressing desire to play in Europe and missing pre-MLS Draft camp and Umbro All-Star Game because of tryout in Belgium. ... Playing alongside Clash "Project-40" player Scott Bower, scored 31 goals and added eight assists as Tigers compiled 22-2 record. ... Native of Kielce, Poland, began college career at St. John's, scoring 11 goals with 14 assists to lead Red Storm to NCAA championship in 1996. ... Transferred to Clemson and had 11 goals and five assists in 1997.



Wojtek Krakowiak

Seleccionado por el Clash en la segunda ronda del Draft colegial de la MLS en 1999 (15avo jugador seleccionado), depués de haber ganado el trofeo Herman, como uno de los mejores jugadores en todo la nación en su último año del colegio Clemson....Teniendo como compañero a Scott Bower en el equipo del projecto 40 anotó 31 goles y 8 pases de gol, fue así como termino los Tigers con un récord de 22-2.

Caleb Porter • 5

Position: Midfielder Height: 5-9 Weight: 155 Born: February 18, 1975

Selected by Clash in second round of 1998 MLS College Draft (15th player selected) but missed entire season because of knee injury. ... Defensive midfielder, led Indiana to 23-1 record and Big Ten championship in 1997. ... Despite being used primarily on defense, had 13 goals and three assists during college career. ... Played with U.S. national "B" team in 1996 and in World University Games in Italy in 1997. ... Three-time all-state selection at Gull Lake High in Richland, Mich., scored 25 goals as senior.



Caleb Porter

Seleccionado por el Clash en la segunda ronda del Draft colegial de la MLS en 1998 (15avo jugador seleccionado), estuvo ausente todo la temporada por una lesión en la rodilla...mediocampista defensor, ayudó al equipo de Indiana a un récord de 23-1 en el campeonato de Big Ten en 1997.



Maxi Viera


Seleccionado por el Clash en la primera ronda del Draft Suplemental de la MLS en 1999 (11 avo jugador seleccionado)....Veterano jugador de fútbol de salón con los equipos de: Sandsharks de Arizona, Rockets de Detriot, y los Thunder de Arizona, como profesional jugó en su país natal Uruguay, en Sudamérica, con el equipo de Atacana de Chile, Macaro de Ecuador, y Greece de Paelpholikos. Milton Viera padre de Maxi, fue miembro del equipo de Uruguay en la Copa del Mundo de 1966.

Maxi Viera • 23

Position: Midfielder Height:5-7 Weight: 155 Born: October 24, 1970

Selected by Clash in first round of 1999 MLS Supplemental Draft (11th player selected). ... An indoor soccer veteran with Arizona Sandsharks, Detroit Rockets and Arizona Thunder, also has played professionally in native Uruguay with Sud America and in Chile (Atacana), Ecuador (Macaro) and Greece (Paelpholikos). ... Father, Milton Viera, was member of Uruguayis 1966 World Cup team. ... Married (Debra) with a home in Fountain Hills, AZ.

THE THE THE THE



1998 MAJOR LEAGUE SOCCER STANDINGS

EASTERN CONFERENCE

Team	W	L	Pts	GF	GA	SOW
D.C. United	24	8	58	74	48	7
Columbus	15	17	45	67	56	0
MetroStars	15	17	39	54	63	3
Miami	15	17	35	46	68	5
Tampa Bay	12	20	34	46	57	1
New England	11	21	29	53	66	2

WESTERN CONFERENCE

Team	W	L	Pts	GF	GA	SOW
Los Angeles	24	8	68	85	44	2
Chicago	20	12	56	62	45	2
Colorado	16	16	44	62	69	2
Dallas	15	17	37	43	59	4
San Jose	13	19	33	48	60	3
Kansas City	12	20	32	45	50	2

1998 MAJOR LEAGUE SOCCER PLAYOFFS

EASTERN CONFERENCE

First Round

D.C. United d. Miami, 2-0 D.C. United 2, Miami 1 D.C. United 1, Miami 0 (Shootout)

Columbus d. MetroStars, 2-0 At Columbus 5, MetroStars 3 Columbus 2, at MetroStars 1 (Shootout)

Finals

D.C. United d. Columbus, 2-1 At D.C. United 2, Columbus 0 At Columbus 4, D.C. United 2 At D.C. United 3, Columbus 0

WESTERN CONFERENCE

First Round

Los Angeles d. Dallas, 2-0 At Los Angeles 6, Dallas 1 Los Angeles 3, at Dallas2

Chicago d. Colorado, 2-0
At Chicago 2, Colorado 1 (Shootout)
Chicago 1, at Colorado 0

Finals

Chicago d. Los Angeles, 2-0 Chicago 1, at Los Angeles 0 At Chicago 2, Los Angeles 1 (Shootout)



MLS CUP '98

(Rose Bowl, Pasadena, Calif.)
Chicago 2, D.C. United 0



MLS OFFICIAL SUPPLIERS

adidas (Columbus Crew, D.C. United, Kansas City Wizards);

Kappa (Colorado Rapids);

Nike (Chicago Fire, Dallas Burn, Los Angeles Galaxy, MetroStars, San Jose Clash, Tampa Bay Mutiny):

Reebok (New England Revolution); and

Umbro (Miami Fusion)

1998 MAJOR LEAGUE SOCCER STATISTICAL LEADERS

	DING	

Rk	Player	Club	GP	G	A	Pts
1	Stern John	CLB	27	26	5	57
2	Cobi Jones	LA	24	19	13	51
3	Welton	LA	31	17	11	45
4	Roy Lassiter	DC	31	18	8	44
	Raul Diaz Arce	NE	32	18	8	44
6	Jaime Moreno	DC	31	16	11	43
7	Mauricio Cienfuegos	LA	30	13	16	42
8	Marco Etcheverry	DC	29	10	19	39
9	Ronald Cerritos	SJ	31	13	12	38
10	Eduardo Hurtado	MET	29	11	15	37
11	Giovanni Savarese	MET	30	14	7	35
12	Preki	KC	25	10	13	33
13	Diego Serna	MIA	26	11	9	31
14	Wolde Harris	COL	27	13	4	30
	Paul Bravo	COL	30	11	8	30

GOAL-SCORING LEADERS

R	k Player	Club	GP	G
1	Stern John	CLB	27	26
2	Cobi Jones	LA	24	19
3	Roy Lassiter	DC	31	18
	Raul Diaz Arce	NE	32	18
5	Welton	LA	31	17
6	Jaime Moreno	DC	31	16
7	Giovanni Savarese	MET	30	14
8	Ronald Cerritos	SJ	31	13
	Wolde Harris	COL	27	13
	Maurico Cienfuegos	LA	30	13

ASSIST LEADERS

RI	Player	Club	GP	A
1	Marco Etcheverry	DC	29	19
2	Maurico Cienfuegos	LA	30	16
3	Joe-Max Moore	NE	21	15
	Eduardo Hurtado	MET	29	15
5	Jerzy Podbrozny	CHI	26	14
	Martin Machon	LA	31	14
7	Cobi Jones	LA	24	13
	Preki	KC	25	13
	Adrian Paz	COL	28	13
10	Ronald Cerritos	SJ	31	12
	5 others tied with			12

1998 Major League Soccer Award Winners

Honda MVP

Marco Etcheverry, D.C. United

Budweiser Scoring Champion Stern John, Columbus

BIC Defender of the Year Lubos Kubik, Chicago

Pepsi Goalkeeper of the Year Zach Thornton, Chicago

Bandai Rookie of the Year Ben Olsen, D.C. United

AllSport Coach of the Year Bob Bradley, Chicago

MasterCard Goal of the Year Brian McBride, Columbus

Snickers Fair Play Award Thomas Dooley, Columbus

Snickers Fair Play Team Award Kansas City Wizards

Umbro Golden Whistle Paul Tamberino, Monkton, Md.

AT&T Best Eleven

Forward

Stern John, Columbus

Midfielders

Cobi Jones, Los Angeles Marco Etcheverry, D.C. United Peter Nowak, Chicago Mauricio Cienfuegos, Los Angeles Chris Armas, Chicago

Defenders

Lubos Kubik, Chicago Eddie Pope, D.C. United Thomas Dooley, Columbus Robin Fraser, Los Angeles

GoalkeeperZach Thornton, Chicago

GOALKEEPING LEADERS

Rk	Player	Club	GP	Min	Sht	Sv	C/P	GA	GAA	W-L
1	Zach Thornton	CHI	25	2076	118	85	86	27	1.17	16-8
2	Kevin Hartman	LA	29	2544	146	103	85	39	1.38	22-7
3	Scott Garlock	DC	25	2205	129	88	81	35	1.43	19-5
4	Mike Ammann	KC	27	2430	134	85	64	42	1.56	11-16
5	David Kramer	SJ	24	2125	132	82	66	39	1.65	10-14
6	Thomas Ravelli	TB	23	2053	179	131	109	38	1.67	7-13
7	Juergen Sommer	CLB	21	1890	143	106	93	35	1.67	11-10
8	Mark Dodd	DAL	25	2205	182	134	102	42	1.71	11-13
9	Marcus Hahnemann	COL	28	2520	200	138	135	52	1.86	16-12
10	Jeff Cassar	MIA	21	1890	151	107	82	41	1.95	12-9
11	Tony Meola	MET	31	2790	236	164	110	62	2.00	14-17
12	Ian Feuer	NE	26	2336	180	113	135	55	2.12	8-15

THE SINGLE-ENTITY CONCEPT

MLS features a unique ownership and operating structure. Unlike other professional sports leagues which are a confederation of individual franchise owners, MLS is structured as a single limited liability company (single-entity). In a single-entity endeavor, each team operator owns a financial stake in the league, not just their individual team. In addition, player contracts are owned by the league rather than by individual teams.

The single-entity concept allows teams to operate autonomously in their markets, but with the incentive to see that all teams are financially successful. MLS believes this single-entity structure enables it to avoid many of the pitfalls that have plagued other professional sports leagues. The single-entity design provides MLS and its member teams with the ability to:

- · Limit the financial disparities between large and small markets
- · Offer commercial affiliates an integrated sponsorship and licensing program
- · Decrease the opportunity for sponsor ambush
- · Gain economies of scale in purchasing power and cost control
- · Make decisions in the best interest of the entire league rather than just one team

CLASH MLS STATISTICS

Player	GP	GS	MIN	G	A	PTS	SH	SOG	GW	FC	FS	OF	CK	C	E
Ronald Cerritos	31	30	2702	13	12	38	87	50	5	14	38	41	5	4	0
Eric Wynalda	16	16	1424	6	5	17	60	31	0	17	26	18	68	2	0
Victor Mella	31	25	2350	4	6	14	44	16	0	36	63	10	56	4	0
Braeden Cloutier	30	25	2078	3	5	11	44	21	3	53	30	3	0	1	0
Jeff Baicher	20	15	1099	4	3	11	20	11	0	33	36	11	3	3	0
Eddie Lewis	32	32	2835	3	4	10	52	23	0	29	63	8	60	3	0
Oscar Draguicevich	13	7	774	4	1	9	9	5	1	12	7	0	0	5	0
Francisco Uribe	12	8	734	2	5	9	20	5	0	9	12	9	0	3	0
Lawrence Lozzano	12	6	605	4	1	9	13	8	1	18	19	12	0	1	0
Martin Vasquez	28	24	2076	0	7	7	14	4	0	55	25	1	1	6	0
Wade Barrett	26	22	1921	2	2	6	12	6	0	31	20	0	0	2	1
Richard Gough	19	19	1609	2	1	5	12	8	0	28	11	0	0	1	0
John Doyle	28	27	2431	1	2	4	23	13	0	46	31	3	0	6	0
Shawn Medved	19	12	1059	0	3	3	7	1	0	26	13	0	1	3	0
Brian Sebapole	12	0	238	0	3	3	3	2	0	3	6	0	0	0	0
Troy Dayak	11	7	607	0	1	1	2	2	0	11	4	0	0	0	0
Tim Martin	23	21	1847	0	0	0	0	0	0	13	28	0	0	0	0
Vicente Figueroa	20	10	1005	0	0	0	15	2	0	20	14	2	2	4	1
Tim Weaver	12	12	1080	0	0	0	2	2	0	17	13	1	0	3	0
Harut Karapetyan	5	1	123	0	0	0	2	1	0	4	0	0	0	0	0
With Los Angeles	15	3	409	4	0	8	16	9	1	7	4	6	4	0	0
Totals	20	4	532	4	0	8	16	10	1	11	4	6	4	0	0
Esmundo Rodriguez	3	0	52	0	0	0	1	0	0	2	0	0	0	1	0
Alberto Montoya	1	1	59	0	0	0	0	0	0	1	3	0	0	0	0
David Kramer	24	24	2125	0	0	0	0	0	0	1	5	0	0	0	0
Andy Kirk	9	8	755	0	0	0	0	0	0	0	1	0	0	0	0
TOTALS	32	32	2880	48	61	157	442	211	10	479	468	119	196	52	2

Penalty Kicks: Cerritos 1/2. Wynalda 1/1. Total 2/3.

Shootout Goals: Lewis 5/7, Mella 4/6, Wynalda 3/7, Cerritos 2/4, Cloutier 1/3, Baicher 1/3, Uribe 1/1, Medved 1/1, Karapetyan 1/1 (0/3 w/LA, 1/4 Total), Barrett 0/2, Doyle 0/1. Total 19/36. Blocks: Doyle 4, Lewis 2, Barrett 2, Vasquez 1, Gough 1, Sebapole 1, Weaver 1. Total 12.

Goalkeeper	G	GS	MIN SH	SV	C/P	GAGAA	PG	PA	SG	SA	W	L	SO
David Kramer	24	24	2125 132	82	66	39 1.65	2	3	19	37	10	14	5
Andy Kirk	9	8	755 56	34	17	21 2.50	1	1	0	0	3	5	2
TOTALS	32	32	2880 188	116	83	60 1.88	3	4	19	37	13	19	7

Home Attendance (MLS Games Only): 218,450 Home Average (MLS Games Only): 13,653

CLASH NON-LEAGUE STATISTICS

Player	GP	GS	MIN	G	A	PTS	PG	PA	C	E
Victor Mella	8	5	586	2	2	6	1	1	2	0
Eric Wynalda	5	5	390	2	2	6	1	1	1	0
Ronald Cerritos	7	6	395	2	1	5	0	0	0	0
John Doyle	7	7	540	2	0	4	0	0	2	0
Shawn Medved	2	2	210	1	1	3	0	0	0	0
Oscar Draguicevich	7	7	660	1	0	2	0	0	1	0
Wade Barrett	7	7	566	1	0	2	0	0	0	0
Jeff Baicher	5	4	321	1	0	2	0	0	0	0
Martin Vasquez	5	5	315	1	0	2	0	0	1	0
Eddie Lewis	8	7	528	0	1	1	0	0	0	0
Brian Sebapole	7	1	272	0	1	1	0	0	0	0
Francisco Uribe	2	2	135	0	1	1	0	0	0	0
Vicente Figueroa	7	6	518	0	0	0	0	0	0	0
Braeden Cloutier	8	4	476	0	0	0	0	0	1	0
Tim Martin	5	4	292	0	0	0	0	0	0	0
Esmundo Rodriguez	5	1	208	0	0	0	0	0	0	0
Richard Gough	1	1	120	0	0	0	0	0	1	0
Joey Martinez	1	0	19	0	0	0	0	0	0	0
Others	8	5	828	1	0	2	0	0	2	0
TOTALS	8	8	750	14	9	37	2	2	11	0
Coalkaanan	C	CC M	IIN CV	CA	CAA D	C DA	SC SA	W I	т	ShO.

Goalkeeper	G	GS	MIN	SV	GA	GAA	PG	PA	SG	SA	W	L	T	ShO
David Kramer	8	6	496	17	4	0.73	0	0	0	0	3	1	1	1
Andy Kirk	5	2	225	6	3	1.20	1	1	0	0	1	1	1	0
Others	1	0	29	0	1	3.10	0	0	0	0	0	0	0	0
TOTALS	8	8	750	23	8	0.96	1	1	0	0	4	2	2	1

Notes: Kramer and Kirk had two combined shutouts; Statistics do not include penalty-kicks shootout in 7/22 tie vs. Chicago in U.S. Open Cup quarterfinal in Dallas.

HIGHS AND LOWS
Single Game
Most Goals .5 (8/3 at New England) Most Assists .6 (6/15 at Kansas City) Most Shots .22, twice (6/28 vs. DAL, 7/13 vs. TB) Most Goals .5 (8/9 vs. MetroStars) Most Assists .5, 4 times (most recently 9/13 at Dallas) Most Shots .24 (7/15 at Miami) Most Offsides .8, 3 times (most recently 9/20 at Los Angeles) Most Corner Kicks .13, twice (8/29 vs. Colorado, 7/25 vs. Kansas City) Most Fouls .25 (5/23 at Kansas City) Most Ejections .5 (4/25 at MetroStars) Most Ejections .1, twice (6/3 vs. D.C., 4/25 at MetroStars) Most Penalty Kicks .1, at times (7/25 vs. KC, 5/16 vs. MIA, 3/28 vs. COL) Most Shootout Attempts .6, twice (7/15 at Miami, 4/5 vs. Dallas) Most Shootout Goals .6, twice (7/15 at CHI, 5/23 at KC, 4/29 at D.C.) Fewest Shots .5, 3 times (8/15 at CHI, 5/23 at KC, 4/29 at D.C.) Fewest Fouls .5 (4/29 at D.C.)
Most Goals, Opponent5, twice (9/5 at Kansas City, 6/11 at Chicago)Most Assists, Opponent8 (6/11 at Chicago)Most Shots, Opponent19, twice (9/3 at Tampa Bay; 8/9 vs. MetroStars)Most Shots on Goal, Opponent10 (6/3 vs. D.C.)Most Offsides, Opponent10 (8/15 at Chicago)Most Corner Kicks, Opponent11, twice (9/13 at Dallas, 8/15 at Chicago)Most Fouls, Opponent26 (4/25 at MetroStars)Most Cautions, Opponent4, twice (6/6 at Colorado, 5/9 at Colorado)Most Ejections, Opponent2 (4/25 at MetroStars)Most Penalty Kicks, Opponent1, 4 times (most recently 8/9 vs. MetroStars)Most Shootout Attempts, Opponent6, twice (7/15 at Miami, 4/5 vs. Dallas)Most Shootout Goals, Opponent4, twice (9/16 vs. LA, 3/28 vs. COL)Fewest Shots, Opponent6 (3/28 vs. Colorado)Fewest Shots on Goal, Opponent1 (9/27 vs. Kansas City)Fewest Fouls, Opponent7 (9/5 at Kansas City)
Largest Margin of Victory
Largest Home Attendance.23,861 (5/16 vs. Miami)Largest Road Attendance.36,281 (3/21 at Los Angeles)Smallest Home Attendance.9,102 (8/9 vs. MetroStars)Smallest Road Attendance.5,880 (9/31 at Tampa Bay)
Single Half Most Goals 4, (8/9 vs. MetroStars, 2nd) Most Assists 4, twice (8/9 vs. MetroStars, 2nd; 5/9 at Colorado, 2nd) Most Shots

Most Assists, Opponent .5, twice (9/3 at Kansas City, 2nd; 6/11 at Chicago, 2nd) Most Shots, Opponent .12 (8/9 vs. MetroStars, 1st) Most Shots on Goal, Opponent .6, twice (8/9 vs. MetroStars, 1st; 6/3 vs. D.C., 2nd) Most Offsides, Opponent .6 (8/15 at Chicago, 1st) Most Corner Kicks, Opponent .8 (8/15 at Chicago, 2nd) Most Fouls, Opponent .14, 3 times (8/5 at NE, 1st; 5/23 at KC, 2nd; 4/25 at MetroStars, 2nd) Most Ejections, Opponent .2 (4/25 at MetroStars, 2nd) Most Penalty Kicks, Opponent .1, 4 times (most recently 8/9 vs. MetroStars, 1st) Fewest Shots, Opponent .1 (3/28 vs. Colorado, 2nd) Fewest Shots on Goal, Opponent .0, 3 times, most recently (9/27 vs. KC, 1st) Fewest Fouls, Opponent .2, twice (9/5 at Kansas City, 2nd; 4/18 at Dallas, 2nd)
Individual Fastest Goal
Most Assists
Most Shots
4, Eric Wynalda (8/9 vs. MetroStars) Most Fouls
Most Consecutive Games, Goal
3, Eric Wynalda (4/5, 3/28, 3/21) Most Consecutive Games, Assist
Most Consecutive Games, Point 7, Ronald Cerritos (9/13, 9/5, 9/3, 8/29, 8/22, 8/15,8/9)
Fastest Goal, Opponent
Most Assists, Opponent3, Cobi Jones (3/21 at Los Angeles)Most Points, Opponent8, Preki (9/5 at Kansas City)Most Shots, Opponent8, Stern John (5/30 at Columbus)Most Shots on Goal, Opponent4, Preki (9/5 at Kansas City)Most Fouls, Opponent7 (Diego Gutierrez, 7/29 vs. Chicago)
Goalkeeping
Most Consecutive Shutout Minutes
Most Penalty-Kick Attempts Faced .1, 4 times (most recently David Kramer 8/9 vs. MetroStars) Most Shootout Goals Allowed
Most Goals Allowed, Opponent.5, (Tony Meola, 8/9 vs. MetroStars)Most Shots on Goal Faced, Opponent.12, (Tony Meola, 8/9 vs. MetroStars)Most Saves, Opponent.9, (Mike Ammann 7/25 vs, Kansas CIty)Most Saves, Half, Opponent.7, Garth Lagerwey, 4/5 vs. Dallas, 2nd)

MLS Game 1 Los Angeles Galaxy 4, Clash 3 Saturday, March 21 Rose Bowl

	1	2	(Shootout)	F
San Jose Clash (0-1)	1	2	(1)	3
Los Angeles Galaxy (1-0)	2	1	(3)	4

Lineups

SJ - G David Kramer, D Tim Martin (M Jeff Baicher, 90th minute), D John Doyle, D Tim Weaver, M Martin Vasquez, M Shawn Medved (M Braeden Cloutier, 59th minute), M Alberto Montoya (M Victor Mella, 59th minute), M Eddie Lewis, F Ronald Cerritos, F Lawrence Lozzano, F Eric Wynalda.

LA - G Kevin Hartman, D Greg Vanney, D Robin Fraser, D Dan Calichman, D Paul Caligiuri, M Cobi Jones (F Harut Karapetyan, 87th minute), M Danny Pena (M Clint Mathis, 55th minute), M Mauricio Cienfuegos, M Martin Machon, F Welton (D Joe Franchino, 72nd minute), F Eduardo Hurtado.

Stati	stics	
Total Shots	SJ 10	LA 13
Shots on Goal	. 6	8
Saves	5	3
Fouls	15	20
Offsides	2	5
Corner Kicks	5	6

Cautions - Vasquez (SJ) 9th minute; Pena (LA) 52nd minute; Caligirui (LA), 72nd minute; Weaver (SJ), 76th minute); Ejections - None. Referee -Noel Kenny; Referee's Assistants -Chip Reed, Bryan Elliott; Fourth Official - Ted Bennett. Attendance -36,281.

MLS West Standing (Points) - T4th (0).

Scoring Summary

LA - Machon 1 (Jones 1), 18th minute; LA - Hurtado 1 (Cienfuegos 1, Jones 2), 27th minute; SJ - Lozzano 1 (Wynalda 1, Vasquez 1), 43rd minute; LA - Welton (Jones 3), 48th minute; SJ - Mella 1 (Doyle 1, Lewis 1), 62nd minute; SJ - Wynalda 1 (Vasquez 2), 78th minute.

Shootout Summary

SJ - Wynalda NG (saved), Lewis NG (saved), Baicher NG (left post), Cerritos G. LA - Karapetyan NG (wide), Vanney G, Mathis G, Caligirui G.

MLS Game 2 Colorado Rapids 3, Clash 2 Saturday, March 28 Stanford Stadium

	1	2	(Shootout)	F
Colorado Rapids (1-1)	1	1	(4)	3
San Jose Clash (0-2)	0	2	(2)	2

Lineups

C - G Marcus Hahnemann, D Sean Henderson, D Peter Vermes, D Steve Trittschuh, M Chris Martinez, M Chris Henderson, M Marcelo Balboa, M Ross Paule (D Tahj Jakins, 82nd minute), M Adrian Paz (D Joey DiGiamarino, 71st minute), F Paul Bravo, F Waldir Saenz (F Marquis White, 63rd minute).

SJ - G David Kramer, D Tim Martin (M Wade Barrett, 76th minute), D John Doyle, D Vicente Figueroa, M Martin Vasquez (M Shawn Medved, 75th minute), M Braeden Cloutier, M Jeff Baicher (F Lawrence Lozzano, 64th minute), M Eddie Lewis, M Victor Mella, F Ronald Cerritos, Eric Wynalda.

Statis	stics	
Total Shots	C 6	SJ 17
Shots on Goal	4	6
Saves	4	2
Fouls	9	10
Offsides	2	7
Corner Kicks	0	10
Percentage of Posses	ssion 29	71

Cautions - Paule (C), 55th minute, Hahnemann (C), 57th minute; Wynalda (SJ), 82nd minute, Mella (SJ), 88th minute. Ejections - C. Henderson (C), 6th minute; Referee - Rich Grady; Referee's Assistants - Michael Kennedy, Roger Itaya. Fourth Official -David Bragg. Attendance - 15,028.

MLS West Standing (Points) - T5th (0).

Scoring Summary

C - Saenz 1 (Paz 1, Bravo 1), 11th minute; C - White 1 (Bravo 2, Paule 1), 62nd minute; SJ - Wynalda 2 (penalty kick), 74th minute; SJ - Lozzano 1 (Mella 1), 87th minute.

Shootout Summary

C - Bravo G, DiGiamarino G, White NG (saved), S. Henderson G, Vermes G. SJ - Wynalda G, Lewis G, Cerritos NG (saved), Cloutier NG (saved).

MLS Game 3 Dallas Burn 3, Clash Sunday, April 5	2			
Stanford Stadium				
	1	2	(Shootout)	F
Dallas Burn (3-0)	1	1	(3)	3
San Jose Clash (0-3)	1	1	(2)	2

Statis	stics	
	D	SJ
Total Shots	11	15
Shots on Goal	4	9
Saves	7	2
Fouls	20	18
Offsides	3	2
Corner Kicks	6	6
Percentage of Posse	ssion 47	53

Lineups

D - G Garth Lagerwey, D Brandon Pollard, D Tom Soehn, D Jorge Rodriguez, M Richard Farrer, M Leonel Alvarez, M Ted Eck, M Alain Sutter, M Jason Kreis, F Dante Washington, F Temoc Suarez (M Brian Haynes, 75th minute)

SJ - G David Kramer, D Tim Weaver, D Tim Martin (D Wade Barrett, 39th minute), D John Doyle, D Vicente Figueroa, M Martin Vasquez, M Braeden Cloutier (M Victor Mella, 70th minute), M Eddie Lewis, F Ronald Cerritos, F Lawrence Lozzano (F Jeff Baicher, 82nd minute), F Eric Wynalda.

Cautions - Suarez (D), 34th minute; Vasquez (SJ), 86th minute; Ejections -None. Referee - Noel Kenny; Referee's Assistants - Ricardo Valenzuela, Sandra Hunt. Fourth Official - Joe Pimentel. Attendance - 10,069.

MLS West Standing (Points) - 6th (0).

Scoring Summary

D - Eck 1 (Suarez 1), 5th minute; SJ - Wynalda 3 (Cerritos 1, Cloutier 1), 12th minute; D -- Kreis 1 (Suarez 2), 48th minute; SJ - Mella 2 (Vasquez 3), 83rd minute.

Shootout Summary

D - Haynes NG (saved), Soehn NG (saved), Farrer G, Kreis NG (wide left), Eck G, Sutter G; SJ - Mella NG (saved), Wynalda NG (saved), Lewis G, Cerritos G, Baicher NG (saved), Barrett NG (wide right).

MLS Game 4			
Clash 1, Chicago Fir	e 0		
Saturday, April 11			
Stanford Stadium			
	1	2	F
Chicago Fire (2-2)	0	0	0
San Jose Clash (1-3)	1	0	1

Stati	stics	
	C	SJ
Total Shots	14	10
Shots on Goal	9	6
Saves	5	8
Fouls	11	16
Offsides	1	5
Corner Kicks	6	8
Percentage of Posse	ssion 55	45

Lineuns

C - G Zach Thornton, D Lubos Kubik, D Francis Okaroh, D C.J. Brown (M Jesse Marsch, 82nd minute), M Jorge Salcedo, M Rich Kotschau, M Chris Armas, M Zak Ibsen (M Frank Klopas, 46th minute), M Peter Nowak, F Jerzy Podbrozny (F Ante Razov, 72nd minute), F Roman Kosecki.

SJ - G David Kramer, D Tim Weaver, D John Doyle, D Wade Barrett, M Martin Vasquez (M Vicente Figueroa, 57th minute), M Shawn Medved, M Braeden Cloutier (M Oscar

Ibsen (C) 32nd minute. Referee -Marcel Yonan; Referee's Assistants -Chris Strickland, Alex del Angel. Fourth Official - Joe Pimentel. Attendance - 9,937.

Cautions - Mella (SJ), 26th minute,

MLS West Standing (Points) - 5th (3).

Draguicevich, 74th minute), M Eddie Lewis, M Victor Mella, F Ronald Cerritos, F Jeff Baicher (M Esmundo Rodriguez, 79th minute).

Scoring Summary

SJ - Cerritos 1 (Baicher 1, Vasquez 4), 37th minute.

MLS Game 5			Statistics			
Clash 2, Dallas Burn	ı 1			Total Shots	SJ	D 13
Saturday, April 18				Shots on Goal	6	8
Cotton Bowl				Saves	5	3
	1	2	\mathbf{F}	Fouls	14	11
San Jose Clash (2-3)	0	2	2	Offsides	3	0
Dallas Burn (3-2)	0	1	1	Corner Kicks	6	2
				Percentage of Posse	ession 40	25

SJ - G David Kramer, D Tim Weaver, D John Doyle, D Wade Barrett, M Martin Vasquez, M Shawn Medved (M Vicente Figueroa, 66th minute), M Braeden Cloutier, M Eddie Lewis, M Victor Mella, F Ronald Cerritos, F Jeff Baicher (F Lawrence Lozzano, 66th minute).

D - G Garth Lagerwey, D Eric Dade, D Jorge Rodriguez, D Brandon Pollard (D Brian Haynes, 81st minute), M Richard Farrer, M Leonel Alvarez, M Ted Eck, M Temoc Suarez (M

MLS West Standing (Points) - T2nd (6).

Attendance - 12,939.

Cautions - Doyle (SJ) 28th minute,

Cerritos (SJ) 43rd minute, Weaver (SJ)

45th minute. Ejection - Kreis (D) 14th

minute. Referee - Ali Saheli. Referee's

Assistants - Laszlo Nagy, Misail

Tsapos. Fourth Official - Kevin Oliver.

Jorge Flores, 55th minute), M Jason Kreis, F Gerell Elliott Haynes, F Dante Washington (F Damian, 61st minute).

Scoring Summary

D - Elliott 2 (Washington 1), 52nd minute; SJ - Mella 3 (Cloutier 2), 71st minute; SJ - Lozzano 3 (Doyle 2, Cerritos 2), 76th minute.

1	2	F
2	1	3
1	3	4
	1 2 1	1 2 2 1 1 3

Lineups

C- G David Kramer, D Tim Weaver, D John Doyle, D Wade Barrett, M Braeden Cloutier (F Lawrence Lozzano, 84th minute), M Shawn Medved, M Martin Vasquez, M Eddie Lewis, M Victor Mella (F Brian Sebapole, 75th minute), F Ronald Cerritos, F Jeff Baicher (M Vicente Figueroa, 59th minute).

M- G Tony Meola, D Mike Petke, D Jeff Zaun, D Alexi Lalas, D Mark Semioli, M Diego Sonora (M Tab Ramoz, 46th minute), M Kerry Zavagnin, M Cristian da Silva (M Marcelo Vega, 46th minute), M Jim Rooney, F Giovanni Savarese (M Paul Dougherty, 84th minute), F Eduardo Hurtado.

Stati	istics	
Total Shots	C 15	M 17
Shots on Goal	9	5
Saves	0	6
Fouls	20	26
Offsides	2	0
Corner Kicks	5	8

Percentage of Possession 56 44
Cautions - da Silva (M), 25th minute;
Cloutier (C), 30th minute; Baicher (C), 37th
minute; Figueroa (C), 63rd minute; Doyle
(C), 66th minute; Cerritos (C), 72nd minute;
Semioli (M), 80th minute. Ejection - Barrett
(M), 14th minute; Rooney (M), 71st minute;
Zavagnin (M), 78th minute. Referee - Rich
Grady. Referee's Assistants - Edwin
Resendes, Matthew Lawlor. Fourth Official
- Jorge de la Bandera. Attendance - 17,380.

MLS West Standing (Points) - T3rd (6).

Scoring Summary

C - Lewis 1 (free kick), 10th minute; C - Cerritos 2 (Mella 2, Vasquez 5), 16th minute; M - Rooney 3 (Hurtado 4, Petke 1), 26th minute; M - Savarese 2 (penalty kick), 66th minute; M - Hurtado 3 (Ramos 1), 69th minute; C - Lewis 2 (Cloutier 3, Sebapole 1), 77th minute; M - Lalas 2 (Vega 1, Ramos 2), 90th minute.

MLS Game 7			
D.C. United 3, Class	h 1		
Wednesday, April 29	9		
RFK Stadium			
	1	2	F
San Jose Clash (2-5)	1	0	1
D.C. United (6-2)	1	2	3

Statistic	s	
	SJ	DC
Total Shots	5	13
Shots on Goal	2	6
Saves	3	1
Fouls	7	17
Offsides	3	1
Corner Kicks	0	7
Percentage of Possession	46	54

SJ - G David Kramer, D Tim Martin, D Oscar Draguicevich, D Tim Weaver, M Braeden Cloutier (M Shawn Medved, 63rd minute), M Martin Vasquez, M Vicente Figueroa (F Jeff Baicher, 69th minute), M Eddie Lewis, M Victor Mella (F Brian Sebapole, 80th minute), F Ronald Cerritos, F Lawrence Lozzano.

DC - G Scott Garlick, D Clint Peay, D Eddie Pope, D Carlos Llamosa, D Jeff Agoos, M Tony Sanneh, M Richie Williams, M John Harkes (M Carey Talley, 88th minute), M Marco Etcheverry, F Jaime Moreno, F Ben Olsen (F Roy Lassiter, 46th minute).

Cautions - Williams (DC), 21st minute; Peay (DC), 54th minute; Cerritos (SJ) 55th minute; Draguicevich (SJ), 60th minute; Figueroa (SJ), 68th minute; Ejections -None. Referee - Marcel Yonan; Referee's Assistants - Greg Barkey, Lorenzo Sanz; Fourth Official - Ken Kaplan. Attendance -9.755.

MLS West Standing (Points) - T3rd (6).

Scoring Summary

DC - Harkes 2 (Etcheverry 6), 11th minute; SJ - Lozzano 4 (Cloutier 4, Cerritos 3), 25th minute; DC - Harkes 3 (Peay 1, Sanneh 3), 59th minute; DC - Lassiter 1 (Harkes 3, Agoos 1), 70th minute;

MLS Game 8

New England Revolution 3, Clash 1 Sunday, May 3 Spartan Stadium

- F	1	2	F
New England Revolution (3-3)	2	1	3
San Jose Clash (2-6)	1	0	1

Statistics NE **Total Shots** 5 Shots on Goal 3 Saves Fouls 14 11 Offsides 3 8 9 Corner Kicks 56 Percentage of Possession

Lineups

NE - G Ian Feuer, D Mike Burns, D Ivan McKinley, D Brian Dunseth, D Ted Chronopoulos, M Imad Baba, M Richard Goulooze, M Jair, F Joe-Max Moore (M Evans Wise, 86th minute), F Johnny Torres (M Edwin Gorter, 46th minute), F Raul Diaz Arce.

SJ - G Andy Kirk, D Tim Weaver, D Oscar Draguicevich, D Tim Martin, D Wade Barrett, M Martin Vasquez (M Esmundo Rodriguez, 71st minute), M Vicente Figueroa (M Braeden Cloutier, 60th minute), M Eddie Lewis, M Victor Mella, F Ronald Cerritos, F Lawrence Lozzano (F Jeff Baicher, 67th minute).

Cautions - Draguicevich (SJ), 39th minute; Burns (NE), 58th minute; Ejections - None. Referee - Paul Tamberino; Referee's Assistants - Roger Itaya, Chris Strickland. Fourth Official - Cory Dean. Attendance 13,563.

MLS West Standing (Points) - T3rd (6).

Scoring Summary

NE—Baba 2 (Chronopoulos 2), 21st minute; SJ - Barrett 1 (Mella

3), 36th minute; NE - Goulooze 1 (Moore 1), 41st minute; NE - Gorter 1 (Baba 1, Moore 2), 63rd minute.



International Game 1 Clash 1, Chivas 1 Tuesday, May 5 Civic Stadium (Portland, Ore.)

	1	2	F
San Jose Clash	1	0	1
Chivas	0	1	1

Lineups

SJ - G Andy Kirk (G David Kramer, 46th minute), D Tim Weaver, D Oscar Draguicevich, D Tim Martin (D Ben Parry, 58th minute), D Wade Barrett, M Vicente Figueroa (M Esmundo Rodriguez, 55th minute), M Braeden Cloutier, M Victor Mella, M Eddie Lewis, F Ronald Cerritos (F Brian Sebapole, 55th minute), F Jeff Baicher (F Lawrence Lozzano, 58th minute).

C - G Martin Zuniga (G Alfredo Toxqui, 62nd minute), D Angel

Monarres (D Marcelino Perez, 46th minute), D Miguel Acosta, D
Camilo Romero, D Noe Zarate, M Alberto Coyote, M Hector Castro, M Mariano Varela, M Manuel Martinez
(M. Juan Pahlo Alfaro, 46th minute), F. Hector Valenzuela (F. Marcelino Perez, 46th minute), F. Roberto I. opez

Seoring Summary

SJ - Cerritos (Lewis), 36th minute; C - Varela (unassisted), 58th minute.

Stat	tistics	
Shots	SJ 13	C 13
Saves	3	2
Fouls	10	19
Offsides	5	2
Corner Kicks	5	2

Cautions - Romero (C), 31st minute; Cloutier (SJ), 43rd minute; Varela (C), 43rd minute; Coyote (C), 53rd minute; Ejections - None. Referee - Ricardo Valenzuela. Referee's Assistants - Juan Baroque, Padman Senthirajah. Fourth Official - Aldo Pizzarello. Attendance -- 10,093.

MLS Game 9			
Clash 3, Colorado R	apids 2		
Saturday, May 9			
Mile High Stadium			
	1	2	F
San Jose Clash (3-6)	1	2	3
Colorado Rapids (3-6)	1	1	2
San Jose Clash (3-6)	1 1 1	2 2 1	

SJ - G Andy Kirk, D Tim Weaver, D Oscar Draguicevich, D Tim Martin, D Wade Barrett (D John Doyle, 90th minute), M Braeden Cloutier (M Vicente Figueroa, 79th minute), M Martin Vasquez, M Victor Mella, M Eddie Lewis, F Ronald Cerritos, F Jeff Baicher (F Brian Sebapole, 65th minute).

C - G Paul Grafer, D Joey DiGiamarino, D Peter Vermes, D Steve Trittschuh, D Chris Martinez (M Ross Paule, 63rd minute), M Chris Henderson (F Wolde Harris, 73rd minute), M Marcelo Balboa, M Marquinho, M Adrian Paz, F Paul Bravo, F Waldir.

Statistic	s	
	SJ	C
Total Shots	15	18
Shots on Goal	8	8
Saves	6	5
Fouls	17	14
Offsides	7	4
Corner Kicks	5	7
Percentage of Possession	45	55

Cautions - Trittschuh (C), 7th minute, Vasquez (SJ), 15th minute; Lewis (SJ), 22nd minute; DiGiamarino (C), 38th minute, Martinez (C), 40th minute; Draguicevich 54th minute; Weaver (SJ), 55th minute; Paz (C), 90th minute. Ejections - None. Referee Michael Kennedy; Referee's Assistants -Chris Neuzil, Sandy Hunt. Fourth Official -Scott McCaslin. Attendance 11,543. MLS West Standing (Points) - 3rd (9).

Scoring Summary

SJ - Baicher 1 (Vasquez 6, Cloutier 5), 20th minute; C - Marquinho 3 (Waldir 2), 32nd minute; SJ - Lewis 3 (Baicher 2, Barrett 1), 46th minute; C - Bravo 5 (Marquinho 3, Paz 5), 73rd minute; SJ - Cerritos 3 (Sebapole 2, Draguicevich 1), 80th minute.

MLS Game 10			
Clash 2, Miami Fus	ion 0		
Saturday, May 16			
Spartan Stadium			
	1	2	F
Miami Fusion (5-5)	0	0	0
San Jose Clash (4-6)	1	1	2

Lineups

M - G Jeff Cassar, D Cle Kooiman, D Leo Cullen, D Wade Webber (F Brian Taylor, 81st minute), M David Vaudreuil, M Marcelo Herrera, M Henry Gutierrez, M Matt Kmosko, M Diego Serna (M John Maessner 71st minute), F Pablo Mastroeni (F Jerry Tamashiro, 70th minute), F Dan Stebbins.

SJ - G Andy Kirk, D Tim Weaver, D John Doyle, D Tim Martin, D Wade Barrett, M Braeden Cloutier (M Vicente Figueroa, 60th minute), M Martin Vasquez, M Victor Mella, M Eddie Lewis, F Ronald Cerritos, F Jeff Baicher (F Lawrence Lozzano 73rd minute).

Statistic	s	
Tatal Chata	M	SJ 13
Total Shots	10	
Shots on Goal	5	8
Saves	5	5
Fouls	16	24
Offsides	0	1
Corner Kicks	8	5
Percentage of Possession	54	46

Cautions - Baicher (SJ), 18th minute; Serna (M), 19th minute; Mella (SJ) 28th minute; Kooiman (M), 58th minute; Barrett (SJ), 59th minute; Gutierrez (M), 60th minute; Ejections - None. Referee - Ali Saheli. Referee's Assistants - Jorge Reyes, Terry Mashino. Fourth Official - Kari Seitz. Attendance - 23,861.

MLS West Standing (Points) - 3rd (12).

Scoring Summary

SJ - Cerritos 4 (penalty kick), 34th minute; SJ - Cerritos 5 (Lozzano 1), 81st minute.

MLS Game 11 Clash 1, Kansas City	Wizard	s 0	
Saturday, May 23			
Arrowhead Stadium			
	1	2	F
San Jose Clash (5-6)	1	0	1
Kansas City Wizards (5-7)	0	0	0

Statistic	es	
Total Shots	SJ 5	KC 16
Shots on Goal	2	6
Saves	6	1
Fouls	25	22
Offsides	4	0
Corner Kicks	2	5
Percentage of Possession	47	53

SJ - G Andy Kirk, D Tim Weaver, D John Doyle, D Richard Gough, D Tim Martin, M Wade Barrett (M Vicente Figueroa, 66th minute), M Martin Vasquez (M Braeden Cloutier, 84th minute), M Victor Mella, M Eddie Lewis, F Ronald Cerritos, F Jeff Baicher (F Brian Sebapole, 61st minute).

KC - G Mike Ammann, D Scott Uderitz, D Scott Vermillion, D Sean Bowers, D Matt McKeon (D Brian Bliss, 77th minute), D Ryan Tinsley, M Chris Klein (F Nino DaSilva, 58th minute), M Mo Johnston, M Paul Wright (M Goran Hunjak, 46th minute), F Paul Rideout, F Digital Takawira.

Cautions - Bowers (KC), 71st minute. Ejections - None. Referee - Richard Heron. Referee's Assistants - Ricardo Valenzuela, Thomas Smith, Fourth Official - Joseph Heyden. Attendance - 10,333.

MLS West Standing (Points) - T2nd (15)

Scoring Summary

SJ—Cerritos 6 (unassisted), 1st minute.

USISL Exhibition Clash 2, Central Coast Roadrunners 0 Monday, May 25

Mustang Stadium (San Luis Obispo)

1	2	F
1	1	2
0	0	0
	1 1 0	1 2 1 1 0 0 0

Statistics CC Shots Shots on Goal Saves Fouls 20 Offsides Corner Kicks

Lineups

SJ - G Andy Kirk (G David Kramer, 46th minute), D Wade Barrett (D Jeremy Oetman, 46th minute), D John Doyle (D Ben Parry, 46th minute), D Oscar Draguicevich, D Tim Martin (D Chris Davini, 46th minute), M Vicente Figueroa, M Martin Vasquez (M Braeden Cloutier, 46th minute), M Victor Mella (M Esmundo Rodriguez, 30th minute), M Eddie Lewis (M John Cairel, 46th minute), F Brian Sebapole (M Javier Gomez, 46th minute), F Ronald Cerritos (F Clay Harty, 46th

Cautions - Mella (SJ), 16th minute; Espindola (CC), 59th minute; Oetman (SJ), 78th minute; Davini (SJ), 86th minute. Referee - Joshua Patlak. Referee's Assistants - Chris Gearhaut, Paul Klock. Fourth Official - Kevin Sherwood. Attendance - 2,315.

CC - G Alan Beille, D Brandon Jensen, D Ricardo Ramirez, D Jose

Delgadillo (D Davin Smyth, 53rd minute), D Mike Rosander, M Jacob Carter, M Danny Risch (M Francisco Soto, 69th minute), M Alex Azini, M Jesse Morgan (M Dana MacGregor, 54th minute), F Abel Gutierrez, F Jose Espindola (F Jake Crisp, 72nd minute).

Scoring Summary

SJ - Barrett (Sebapole), 45th minute; SJ - Draguicevich (free kick), 90th minute.

MLS Game 12 Columbus Crew 4, 6 Saturday, May 30 Ohio Stadium	Clash 1		
Ono Statium	1	2	F
San Jose Clash (5-7)	1	0	1
Columbus Crew (7-5)	1	3	4

Statistic	s	
	SJ	C
Total Shots	17	16
Shots on Goal	9	4
Saves	0	7
Fouls	15	19
Offsides	4	2
Corner Kicks	10	4
Percentage of Possession	51	49

SJ - G Andy Kirk, D Tim Weaver, D John Doyle, D Richard Gough, D Tim Martin, M Braeden Cloutier (M Vicente Figueroa, 62nd minute), M Martin Vasquez, M Victor Mella, M Eddie Lewis, F Ronald Cerritos, F Jeff Baicher (F Lawrence Lozzano, 67th minute).

C - G Mark Dougherty, D Michael Clark, D Scott Cannon, D Ansil Elcock, M Todd Yeagley, M Billy Thompson (M Andrew Gregor, 85th minute), M Jason Farrell, M Marcelo Carrera (M Rob Smith, 75th Cautions - Doyle (SJ), 60th minute. Ejections - None. Referee - Kevin Terry. Referee's Assistants - Ed Resendes, Brian Darling. Fourth Official - Mikael Lundquist. Attendance - 10,903.

MLS West Standing (Points) - 3rd (15).

minute), M Robert Warzycha, F Jeff Cunningham, F Stern John (F Jimmy Glenn, 80th minute).

Scoring Summary

C - Cunningham 3 (Thompson 3, Clark 2), 27th minute; SJ - Baicher 2 (Cerritos 4), 31st minute; C - John 5 (Cunningham 1), 62nd minute; C - John 6 (Carrera 2, Cannon 2), 72nd minute; C - John 7 (unassisted), 80th minute.

MLS Game 13			
D.C. United 4, Clash 0			
Wednesday, June 3			
Spartan Stadium			
	1	2	F
D.C. United (12-3)	1	3	4
San Jose Clash (5-8)	0	0	0

Statistic	es	
	DC	SJ 13
Total Shots	13	13
Shots on Goal	10	5
Saves	5	5
Fouls	18	18
Offsides	2	8
Corner Kicks	3	7
Percentage of Possession	55	45

Lineups

DC - G Scott Garlick, D Geoff Aunger, D Carlos Llamosa, D Brian Kamler, D John Harkes, M Richie Williams, M Tony Sanneh (D Mario Gori, 78th minute), M Ben Olsen (M Carey Talley, 84th minute), M Marco Etcheverry, F Jaime Moreno (F A.J. Wood, 78th minute), F Roy Lassiter.

SJ - G Andy Kirk, D Tim Weaver, D John Doyle, D Richard Gough, M Wade Barrett (M Braeden Cloutier, 53rd minute), M Vicente Figueroa, M Martin Vasquez, M Victor Mella (F Brian Sebapole, 73rd minute), M Eddie Lewis, F Ronald Cerritos, F Jeff Baicher (F Lawrence Lozzano 64th minute).

Cautions - Figueroa (SJ), 36th minute; Doyle (SJ), 70th minute; Figueroa (SJ), 74th minute; Aunger (DC), 81st minute; Vasquez (SJ), 88th minute. Ejections - Figueroa (SJ), 74th minute. Referee - Richard Heron. Referee's Assistants - Tom Bobadilla, Javier Padilla. Fourth Official - David Bragg. Attendance - 10,191.

MLS West Standing (Points) - 4th (15).

Scoring Summary

DC - Moreno 6 (penalty kick), 41st minute. DC - Olsen 3 (Moreno 8, Lassiter 6), 54th minute; DC - Williams 3 (unassisted), 65th minute; DC - Sanneh 4 (Olsen 3), 76th minute.



MLS Game 14 Colorado Rapids 2, Clash 0 Saturday, June 6 Mile High Stadium

	1	2	F
San Jose Clash (5-9)	0	0	0
Colorado Rapids (6-8)	0	2	2

Lineups

SJ - G David Kramer, D Tim Martin, D John Doyle, D Richard Gough, D Wade Barrett, M Braeden Cloutier, M Martin Vasquez, M Victor Mella (M Shawn Medved, 87th minute) M Eddie Lewis, F Jeff Baicher (M Esmundo Rodriguez, 69th minute), F Lawrence Lozzano (F Brian Sebapole, 63rd minute).

C - G Marcus Hahnemann, D Joey DiGiamarino, D Peter Vermes, D Steve Trittschuh, D Chris Martinez, M Chris Henderson, M Tahi Jakins, M Ross Paule, M Adrian Paz (F Marquis White, 76th minute), F Paul Bravo (D Sean Henderson, 83rd minute), F Wolde Harris (F Waldir, 58th minute).

Stati	stics	
T-4-1 Cl4-	SJ	C
Total Shots	11	16
Shots on Goal	4	5
Saves	3	4
Fouls	17	20
Offsides	3	8
Corner Kicks	1	7
D (D		20

Percentage of Possession 62 38 Cautions – Jakins (C), 51st minute; Trittschuh (C), 65th minute; Waldir (C),

78th minute; Bravo (C), 79th minute. Ejections - None. Referee - Ali Saheli. Referee's Assistants - Roger Itaya, Paul Scott. Fourth Official - Scott McCaslin. Attendance - 18,473.

MLS West Standing (Points) - 4th (15).

Scoring Summary

C - Paule 4 (Paz 7, Bravo 5), 50th minute; C - Henderson 1 (Jakins 2, DiGiamarino 1), 56th minute.

MLS Game 15			
Chicago Fire 5, Clash	h 2		
Thursday, June 11			
Solider Field			
	1	2	F
San Jose Clash (5-10)	0	2	2
Chicago Fire (8-5)	2	3	5

Statistic	s	
	SJ	C
Total Shots	17	12
Shots on Goal	4	8
Saves	3	1
Fouls	16	19
Offsides	0	2
Corner Kicks	5	6
Percentage of Possession	47	53

SJ - G David Kramer (G Andy Kirk, 55th minute), D Tim Martin, D Oscar Draguicevich, D Richard Gough, D Wade Barrett, M Braeden Cloutier (F Francisco Uribe, 56th minute), M Shawn Medved, M Vicente Figueroa (M Martin Vasquez, 68th minute), M Eddie Lewis, F Ronald Cerritos, F Lawrence Lozzano.

Caution - Lozzano (SJ), 8th minute. Ejections - None. Referee - Kevin Stott. Referee's Assistants - Michael Kennedy, Alberto Echeverria. Fourth Official -Manuel Arias. Attendance - 7,598.

C - G Zach Thornton, D Lubos Kubik, D Francis Okaroh, D C.J. Brown, M Chris Armas, M Roman Kosecki (M Josh Wolff, 68th minute), M Jesse Marsch, M Rich Kotschau, M Peter Nowak (M Jorge MLS West Standing (Points) - 4th (15).

Salcedo, 72nd minute), F Jerzy Podbrozny (D Andrew Lewis, 82nd minute), F Ante Razov.

Scoring Summary

C - Razov 3 (Podbrozny 5), 4th minute; C - Nowak 5 (Kosecki 5, Razov 4), 33rd minute; C - Nowak 6 (Podbrozny 6), 49th minute; C - Kotschau 3 (Kosecki 6, Razov 5), 52nd minute; C - Wolff (Podbrozny 7, Salcedo 2), 74th minute; SJ - Uribe 1 (unassisted), 76th minute; SJ - Cerritos 7 (unassisted), 80th minute.

A-League Exhibition 1 Clash 3, Vancouver 86ers 1 Sunday, June 14 Rotary Stadium (Abbotsford, B.C.) 1 2 F San Jose Clash 3 0 3 Vancouver 86ers 0 1 1

Stat	istics	
	SJ	V
Shots	11	10
Saves	4	3
Fouls	12	16
Offsides	3	0
Corner Kicks	3	5

Lineups

SJ - G David Kramer (G Andy Kirk, 46th minute), D John Doyle, D Oscar Draguicevich, D Wade Barrett, D Martin Vasquez, M Victor Mella, M Shawn Medved, M Eddie Lewis (M Braeden Cloutier, 64th minute), M Ronald Cerritos (M Vicente Figueroa, 64th minute), F Lawrence Lozzano (F Brian Sebapole, 46th minute), F Francisco Uribe.

Cautions - Clarke (V), 63rd minute; Kusch (V), 68th minute. Ejections - None. Referee - Jerry Procter. Referee's Assistants - Gary Docherty, Martin Leid. Fourth Official - Mark Budd. Attendance - 1,200 (est.)

V - G Didar Sandhu (G Mike Franks, 46th minute), D Steve MacDonald, D Richie Sumner (D Nick Seddon, 72nd minute), D Randy Samuel, M Paul Dailly, M Oliver Heald (M Alfredo Valente, 53rd minute), M Craig Dalrymple (D Spenser Coppin, 72nd minute), M Ian Clarke, M Jeff Skinner (M Aaron Keay, 69th minute), F Jason Jordan, F Garrett Kusch.

Scoring Summary

SJ - Medved (Mella), 16th minute; SJ - Lozzano (Cerritos), 37th minute; SJ - Vasquez (unassisted), 41st minute; V - Dalrymple (penalty kick), 55th minute.

MLS Game 16			
Los Angeles Galaxy 2.	, Clash	1	
Saturday, June 27			
Spartan Stadium			
	1	2	F
Los Angeles Galaxy (14-2)	0	2	2
San Jose Clash (5-11)	1	0	1

Statistic	s	
Total Shots	LA 9	SJ 9
Shots on Goal	7	5
Saves	4	5
Fouls	14	16
Offsides	2	5
Corner Kicks	9	5
Percentage of Possession	57	43

LA - G Matt Reis, D Greg Vanney, D Paul Caligiuri, D Robin Fraser, D Steve Jolley, M Danny Pena, M Martin Machon, M Mauricio Cienfuegos (F Harut Karapetyan, 81st minute), M Wellington Sanchez (M Clint Mathis, 72nd minute), F Carlos Hermosillo, F Welton.

SJ - G David Kramer, D Tim Martin, D John Doyle, D Richard Gough, D Vicente Figueroa, M Wade Barrett (F Jeff Baicher, 88th minute), M Martin Vasquez, M Ronald Cerritos, M Eddie Lewis, F Eric Wynalda, F Francisco Uribe (M Victor Mella, 75th minute).

Cautions - Sanchez (LA), 26th minute;
Cerritos (SJ) 39th minute; Caligirui (LA),
69th minute; Figueroa (SJ), 69th minute.
Ejections - None. Referee - Kevin Terry.
Referee's Assistants - Craig Lowry, Reggie
Rutty. Fourth Official - David Bragg.
Attendance - 22,694.

MLS West Standing - 5th (15).

Scoring Summary

SJ - Gough 1 (Wynalda 2), 15th minute; LA - Caligirui 1 (Cienfuegos 10), 64th minute; LA - Karapetyan 4 (Vanney 2), 85th minute.

A-League Exhibition 2 Clash 3, San Francisco Bay Seals 0 Tuesday, June 30

Kezar Stadium (San Francisco)

Mezar Staurum (San)	rancis	(0)	
	1	2	F
San Jose Clash	2	1	3
San Francisco Bay Seals	0	0	0

Statistics SJ SF Shots 11 8 Saves 3 4 Fouls 7 13 Offsides 0 1 Corner Kicks 6 4

Lineups

SJ - G David Kramer (G Andy Kirk, 46th minute), D Tim Martin, D John Doyle (D Esmundo Rodriguez, 46th minute), D Oscar Draguicevich, D Vicente Figueroa, M Wade Barrett, M Martin Vasquez (M Braeden Cloutier, 46th minute), M Ronald Cerritos (M Victor Mella, 46th minute), M Eddie Lewis (M Jeff Baicher, 46th minute), F Eric Wynalda (F Brian Sebapole, 46th minute), F Francisco Uribe (F Lawrence Lozzano, 46th minute).

Cautions - Wynalda (SJ), 7th minute; Gall (SF), 18th minute; K. Simpson (SF), 79th minute; S. Simpson (SF), 84th minute; Ejections - None. Referee - Tim Weyland. Referee's Assistants - Farhad Mausourian, David Bragg. Fourth Official - Kari Seitz. Attendance - 1,492.

SF -G Bill May, D Angelo Sablo, D Shani Simpson, D Keith Ratzburg, D Jason Wescott, M Rob Gallo, M Ken Folan, M Josh Kalkstein (M Kimtai Simpton, 63rd minute), M Rodney Dumlao, F Ryshiem Henderson, F Marco Bonacorsi (F Shane Watkins, 59th minute).

Scoring Summary

SJ - Wynalda (Uribe), 8th minute; SJ - Cerritos (Wynalda), 45th minute; SJ - Mella (unassisted), 90th minute.

MLS Game 17 Clash 2, Columbus Crew 1 Friday, July 3 Spartan Stadium

	1	2	(Shootout)	F
Columbus Crew (8-8)	1	0	(2)	1
San Jose Clash (6-11)	0	1	(4)	2

Statistic	s	
	C	SJ
Total Shots	7	17
Shots on Goal	3	9
Saves	7	2
Fouls	17	20
Offsides	3	4
Corner Kicks	6	5
Percentage of Possession	46	54

Cautions - Gough (SJ), 2nd minute; Clask (C), 36th minute. Ejections - None. Referee - Ted Covaciu. Referee's Assistants - Javier Padilla, David Bragg. Fourth Official - Cory Dean. Attendance - 10,326.

MLS West Standing (Points) - 6th (16).

Lineups

C - G Juergern Sommer, D Mike Clark, D Thomas Dooley (M Andrew Gregor, 87th minute), D Ansil Elcock, D Ricardo Iribarren (F Brian West, 90th minute), M Billy Thompson, M Andrew Grego, M Brian Maisonneuve, M Jason Farrell, F Stern John (F Jeff Cunningham, 78th minute), F Brian McBride.

SJ -- G David Kramer, D Tim Martin (M Braeden Cloutier, 58th minute), D John Doyle, D Richard Gough, D Vicente Figueroa, M

Wade Barrett, M Martin Vasquez (M Victor Mella, 58th minute), M Ronald Cerritos, M Eddie Lewis, F Eric Wynalda, F Francisco Uribe (F Brian Sebapole, 71st minute).

Scoring Summary

C - Maisonneuve 2 (John 3), 39th minute; SJ - Cerritos 8 (Wynalda 3, Sebapole 3), 83rd minute.

Shootout Summary

C - Thompson G, Elcock NG (saved), Cunningham G, McBride NG (wide left); SJ - Wynalda G, Lewis G, Cloutier G, Mella G.

U.S. Open Cup (Third Round) Clash 2, El Paso Patriots 0

Tuesday, July 7

Socorro Student Activitie	s Complex (El Paso, Texas)	
	1	2	F
San Jose Clash	1	1	2
El Paso Patriots	0	0	0

Statistics Shots SJ EP Saves 22 9 Saves 2 4 Fouls 17 15 Offsides 5 3 Corner Kicks 15 4

Lineups

SJ - G David Kramer, D Tim Martin (M Braeden Cloutier, 69th minute), D John Doyle, D Oscar Draguicevich, D Vicente Figueroa, M Wade Barrett, M Martin Vasquez, M Ronald Cerritos, M Eddie Lewis (M Victor Mella, 59th minute), F Jeff Baicher (F Brian Sebapole, 76th minute), F Eric Wynalda.

Cautions - Vasquez (SJ), 38th minute; Juarez (EP), 59th minute, 65th minute. Ejections - Juarez (EP), 65th minute. Referee - Kevin Terry. Referee's Assistants - Sergio Vega, Gibby Widner. Fourth Official - Anthony Kelly. Attendance -3,175.

EP -G Nathan Buseck (G Alfredo Estrada, 46th minute), D Steve Guaardino, D Hector Velez, D Humberto Mier, D Patrick Kabuye (M David Stewart, 46th minute), D Freddy Juarez, M Lorenzo Baeza, M Kirk Wilson, M Aldo Tovar, F Matthew Stewart, F Antonio Marti.

Scoring Summary

SJ - Doyle (unassisted), 38th minute; SJ - Doyle (Mella, Wynalda), 78th minute.

International Exhi	bition 2			Statistic	es
Morelia 3, Clash 2					SJ
Friday, July 10				Shots	. 9
Spartan Stadium				Shots on Goal	6
Spartan Stadium		•		Saves	5
	1	2	r	Fouls	16
Morelia	. 1	2	3	Offsides	9
San Jose Clash	1	1	2	Corner Kicks	2
				Percentage of Possession	54

M - G Fernando Pina (G Ricardo Martinez, 83rd minute), D Roberto Hernandez, D Ramon Morales, D Jesus Gomez (D Javier Hernandez, 46th minute), D Hugo Chavez (Mario Juarez, 74th minute), M Dario Franco, M Flavio Davino (M Miguel Hernandez, 46th minute), M Emilio Mora (F Daniel Deeke, 85th minute), M Gabriel Garcia, F Claudio Da Silva, F Ariel Grazziani.

Cautions - Franco (M), 40th minute; Doyle (SJ), 58th minute; Da Silva (M), 86th minute. Ejections - None. Referee - Joshua Patlak. Referee's Assistants - Joe Pimental, David Bragg. Fourth Official - David Higgason. Attendance - 14,852.

SJ - G David Kramer (G Andy Kirk, 46th minute), D Wade Barrett,

D John Doyle (D Tim Martin, 59th minute), D Oscar Draguicevich, D Vicente Figueroa, M Ronald Cerritos (M Esmundo Rodriguez, 46th minute), M Martin Vasquez (D Tim Weaver, 46th minute; M Eddie Lewis, 75th minute), M Braeden Cloutier, M Victor Mella, F Jeff Baicher (F Lawrence Lozzano, 46th minute), F Eric Wynalda (F Brian Sebapole, 46th minute).

Scoring Summary

SJ - Wynalda (penalty kick), 35th minute; M - Da Silva (Garcia), 42nd minute; M - Franco (J. Hernandez) 59th minute; SJ - Mella (penalty kick), 62nd minute; M - Franco (Mora), 82nd minute.

MLS Game 18 Miami Fusion 3, Cla	sh 2			
Wednesday, July 15				
Lockhart Stadium				
	1	2	(Shootout)	F
San Jose Clash (6-12)	1	1	(2)	2
Miami Fusion (7-11)	1	1	(3)	3

Statistic	s	
Total Shots	SJ 24	M 10
Shots on Goal	6	4
Saves	2	4
Fouls	11	15
Offsides	3	6
Corner Kicks	3	2
Percentage of Possession	50	50

Lineups

SJ -- G David Kramer, D Wade Barrett, D John Doyle, D Richard Gough, D Vicente Figueroa, M Ronald Cerritos (M Brian Sebapole, 69th minute), M Martin Vasquez (D Tim Martin, 59th minute), M Braeden Cloutier, M Eddie Lewis (M Victor Mella, 46th minute), F Jeff Baicher, F Eric Wynalda.

M - G Jeff Cassar, D Wade Webber, D Joey Martinez, D Matt Knowles (D Kris Kelderman, 76th minute), D Leo Cullen, M Carlos Parra, M Marcelo Herrera, M David Vaudreuil, M Carlos Valderrama, F Dan Stebbins (M Nelson Vargas, 66th minute), F Paulinho McLaren (M Pablo Mastroeni, 84th minute).

Cautions - Knowles (M), 28th minute; Cassar (M), 56th minute; Ejections - None. Referee - Marcel Yonan. Referee's Assistants - Ed Resendes, Andrew Barnes. Fourth Official - Greg Watson. Attendance - 8,078.

MLS West Standing (Points) - 6th (16).

Scoring Summary

SJ - Baicher 3 (Cerritos 5, Vasquez 7), 20th minute; M - Stebbins, 4 (Vaudreuil 2, Herrera 4), 32nd minute; M - Cullen 1 (Stebbins 2, Parra 1), 47th minute; SJ - Gough 2 (Wynalda 4), 78th minute.

Shootout Summary

SJ - Wynalda NG (crossbar), Barrett NG (high), Mella G, Cloutier NG (high), Baicher G, Doyle NG (wide).

M - Vaudreuil G, Kelderman NG (saved), Mastroeni G, Vargas NG (wide), Cullen NG (saved), Cassar G.

MLS Game 19 Tampa Bay Mutiny 1, Clash 0 Saturday, July 18 Spartan Stadium 1 2 F Tampa Bay Mutiny (6-15) 0 1 1 San Jose Clash (6-13) 0 0 0

Statistic	es	
	TB	SJ
Total Shots	12	17
Shots on Goal	6	6
Saves	6	4
Fouls	11	17
Offsides	1	4
Corner Kicks	6	12
Percentage of Possession	50	50

Lineups

TB - G Doug Petras, D Frank Yallop, D Jan Eriksson, D Chris Houser, D Frankie Hejduk, M Paul Dougherty, M Jorge Salcedo, M Steve Ralston (M Dominic Kinnear 79th minute), M Mauricio Ramos (F Guillermo Jara, 88th minute), F Alan Prampin, F Paul Young (D Sam George, 88th minute).

Cautions - None. Ejections - None. Referee - Michael Kennedy. Referee's Assistants - Roger Itaya, Robert Sabella. Fourth Official - Joe Pimental. Attendance - 10,136.

SJ -- G David Kramer, D Tim Martin, D John Doyle, D Richard Gough, D Vicente Figueroa (M Brian Sebapole, 64th minute), M Jeff Baicher, M Braeden Cloutier (M Shawn Medved, 82nd minute), M MLS West Standing (Points) - 6th (16).

Baicher, M Braeden Cloutier (M Shawn Medved, 82nd minute), M Victor Mella, M Eddie Lewis, F Eric Wynalda, F Francisco Uribe (F Ronald Cerritos, 67th minute).

Scoring Summary

TB - Ramos 3 (Kinnear 3, Prampin 5), 86th minute.

U.S. Open Cup (Quarterfinal Round) Chicago Fire 1, Clash 1 Wednesday, July 22 Cotton Bowl

1	2	OT	F
0	1	0	1
0	1	0	1
	1 0 0	1 2 0 1 0 1	1 2 OT 0 1 0 0 1 0

 Statistics

 SJ
 C

 Total Shots
 13
 14

 Shots on Goal
 8
 6

 Saves
 4
 6

 Fouls
 17
 18

 Offsides
 4
 7

 Corner Kicks
 5
 7

Lineups

SJ -- G David Kramer, D Oscar Draguicevich, D John Doyle, D Richard Gough, D Vicente Figueroa (F Brian Sebapole, 77th minute), M Shawn Medved, M Victor Mella, M Braeden Cloutier (M Ronald Cerritos, 69th minute), M Eddie Lewis, F Jeff Baicher (M Esmundo Rodriguez, 97th minute), F Eric Wynalda.

Chicago advances, 4-3, on penalty kicks.

Cautions - Kubik (C), 48th minute; Gough (SJ), 94th minute; Draguicevich (SJ), 99th minute; Ejections - None. Referee - Kevin Terry. Referee's Assistants - Nancy Lay, Misail Tsapos. Fourth Official - Troy Travis. Attendance -3,812.

C - G Jorge Campos, D Lubos Kubik, D C.J. Brown, D Andrew Lewis, M Chris Armas, M Josh Keller, M Jesse Marsch (M Tony Kuhn, 111th minute), M Diego Gutierrez, M Frank Klopas (M Zak Ibsen, 77th minute), F Roman Kosecki (F Ante Razov, 77th minute), F Josh Wolff.

Scoring Summary

C - Kubik (free kick), 56th minute; SJ - Baicher (Medved), 66th minute.

Penalty Kicks

(Chicago advances, 4-3)

SJ - Medved G, Wynalda NG (saved), Mella G, Cerritos G, Gough NG (right post); C - Kubik G, Wolff NG (saved), Razov G, Kuhn G, Gutierrez G.



MLS Game 20 Clash 2, Kansas City Wizards 1 Saturday, July 25 Spartan Stadium

	1	2	(Shootout)	F
Kansas City Wizards (9-11)	1	0	(0)	1
San Jose Clash (7-13)	. 1	0	(3)	2

Lineups

KC - G Mike Ammann, D Sean Bowers, D Uche Okafor, D Scott Vermillion, D Scott Uderitz, M Ryan Tinsley, M Mark Chung, M Matt McKeon, M Preki, F Paul Wright, F Mo Johnston.

SJ -- G David Kramer, D Oscar Draguicevich (D Troy Dayak, 86th minute), D John Doyle, D Richard Gough, D Eddie Lewis, M Jeff Baicher (F Brian Sebapole, 79th minute), M Shawn Medved, M Braeden Cloutier, M Victor Mella, F Ronald Cerritos, F Eric Wynalda.

Scoring Summary

SJ -- Wynalda 4 (unassisted), 42nd minute; KC - Johnston 9 (free kick), 45th minute.

Sho	-	-	a	

KC - Chung NG (saved), Johnston NG (saved), Preki NG (saved). SJ -- Wynalda G, Lewis G, Mella G.

Statistic	es	
	KC	SJ
Total Shots	10	21
Shots on Goal	4	11
Saves	9	3
Fouls	12	7
Offsides	5	6
Corner Kicks	3	13
Percentage of Possession	45	55

Cautions - McKeon (KC), 26th minute, Draguicevich (SJ), 32nd minute, Uderitz (KC), 80th minute. Ejections - None. Referee - Kevin Stott. Referee's Assistants - Terry Mashino, Alex del Angel. Fourth Official - David Bragg. Attendance -10,182.

MLS West Standing (Points) - 6th (17).

MLS Game 21 Clash 3, Chicago Wednesday, July 2 Spartan Stadium			
Spartan Staaran	1	2	F
Chicago Fire (13-9)	0	0	0
San Jose Clash (8-13)	1	2	3

Statistic	s	
Total Shots	C 14	SJ 14
Shots on Goal	4	9
Saves	6	3
Fouls	17	17
Offsides	2	4
Corner Kicks	8	6
Percentage of Possession	46	54

C - G Jorge Campos, D Lubos Kubik, D C.J. Brown, D Tom Soehn, M Chris Armas, M Diego Gutierrez, M Jesse Marsch (M Zak Ibsen, 77th minute), , M Jerzy Podbrozny (M Frank Klopas, 80th minute), M Roman Kosecki (F Mike Richardson, 84th minute), F Ante Razov, F Josh Wolff.

SJ -- G David Kramer, D Oscar Draguicevich (D Troy Dayak, 68th minute), D John Doyle, D Richard Gough, D Eddie Lewis, M Jeff Baicher (M Wade Barrett, 75th minute), M Shawn Medved, M Braeden Cloutier, M Victor Mella, F Ronald Cerritos, F Eric Wynalda.

Cautions - Soehn (C), 7th minute; Medved (SJ), 50th minute; Kosecki (C), 60th minute; Doyle (SJ), 61st minute; Podbrozny (C), 71st minute; Baicher (SJ), 74th minute. Ejections - Gutierrez (C), 68th minute. Referee - Ricardo Valenzuela. Referee's Assistants - Tom Bobadilla, Javier Padilla. Fourth Official - Cory Dean. Attendance -12,299.

MLS West Standing (Points) - 6th (20).

Scoring Summary

SJ -- Cloutier 1 (Baicher 3, Gough 1), 32nd minute; SJ - Baicher 4 (Lewis 2, Medved 1), 70th minute; SJ -Wynalda 5 (Lewis 3), 77th minute.

MLS Game 22 New England Revolution 3, Clash 0 Wednesday, Aug. 5 Foxboro Stadium

Foxboro Stadium			
	1	2	F
San Jose Clash (8-14)	0	0	0
New England Revolution (7-16)	2	1	3

Statistic	es	
Total Shots	NE 14	SJ 14
Shots on Goal	9	6
Saves	2	8
Fouls	12	22
Offsides	3	3
Corner Kicks	12	9
Percentage of Possession	52	48

Lineups

SJ -- G David Kramer, D Troy Dayak (F Francisco Uribe, 73rd minute), D Oscar Draguicevich, D Richard Gough, D Eddie Lewis, M Jeff Baicher (M Wade Barrett, 46th minute), M Shawn Medved (M Martin Vasquez, 72nd minute), M Braeden Cloutier, M Victor Mella, F Ronald Cerritos, F Eric Wynalda.

NE - G Ian Feuer, D Mike Burns, D Edwin Gorter, D Richard Goulooze, D Janusz Michallik (D Manny Motajo, 82nd minute), M

Cautions - Medved (SJ), 20th minute; Burns (NE), 38th minute; Pareja (NE), 44th minute. Ejections - None. Referee - Robert Sheker. Referee's Assistants - Robert Feredey, Mark Oliver. Fourth Official -Wayshak Hill. Attendance - 14,163.

MLS West Standing (Points) - 6th (20).

Ivan McKinley, M Paul Keegan, M Oscar Pareja, M Imad Baba (M Jesse Van Saun, 84th minute), F Joe-Max Moore, F Raul Diaz Arce.

Scoring Summary

NE -- McKinley 3 (Keegan 2, Moore 9), 13th minute; NE - Moore 4 (unassisted), 42nd minute; NE - Diaz Arce 15 (Moore 10, Motajo 1), 89th minute.

MLS Game 23			
Clash 5, MetroStars	1		
Sunday, Aug. 9			
Spartan Stadium			
	1	2	F
MetroStars (12-10)	1	0	1
San Jose Clash (9-14)	1	4	5

Statistic	8	
Total Shots	M 19	C 20
Shots on Goal	8	12
Saves	6	7
Fouls	12	9
Offsides	4	2
Corner Kicks	6	11
Percentage of Possession	48	52

M - G Tony Meola, D Diego Sonora, D Alexi Lalas, D Mike Petke D Mike Duhaney (M Mike Sorber, 75th minute), M Tab Ramos, M Kerry Zavagnin, M Jim Rooney, M Brian Kelly (D Arley Palacios, 89th minute), F Eduardo Hurtado, F Giovanni Savarese (M Marcelo Vega, 66th minute).

Referee's Assistants - Jorge Reves, Robert Sabella. Fourth Official - Joe Pimentel. Attendance - 9,102. C -- G David Kramer, D Troy Dayak, D John Doyle, D Richard Gough (D Oscar Draguicevich, 34th minute), D Eddie Lewis, M Wade

MLS West Standing (Points) - 6th (23).

Cautions - Zavagnin (M), 23rd minute;

Zavagnin (M), 71st minute; Draguicevich

(C), 82nd minute. Ejections - Zavagnin

(M), 72nd minute. Referee - Kevin Stott.

Barrett, M Shawn Medved (M Martin Vasquez, 67th minute), M

Braeden Cloutier (M Harut Karapetyan, 80th minute), M Victor Mella, F Ronald Cerritos, F Eric Wynalda.

Scoring Summary

C -- Doyle 1 (Mella 4), 20th minute; M - Sonora (penalty kick), 39th minute; C - Cloutier 2 (unassisted), 60th minute; C - Draguicevich 1 (Cerritos 6, Mella 5), 73rd minute; C - Wynalda 6 (Cerritos 7), 77th minute; C - Mella 4 (Cerritos 8), 85th minute.

MLS Game 24

Chicago Fire 2, Clash 1 Saturday, Aug. 15 C 1:1 E: 11

Sonder Field			
	1	2	F
San Jose Clash (9-15)	1	0	1
Chicago Fire (14-10)	1	1	2

Lineups

SJ - G David Kramer, D Troy Dayak, D Tim Martin, D John Doyle, D Eddie Lewis, M Victor Mella (M Harut Karapetyan, 70th minute), M Martin Vasquez, M Shawn Medved (M Vicente Figueroa, 88th minute), M Wade Barrett, F Ronald Cerritos, F Eric Wynalda.

C - G Jorge Campos, D Lubos Kubik, D C.J. Brown, D Francis Okaroh, M Chris Armas, M Jesse Marsch, M Frank Klopas (M Josh Wolff, 70th minute), M Jerzy Podbrozny (M Josh Keller, 88th minute), M Diego Gutierrez, F Roman Kosecki, F Ante Razov.

Statistic	s	
Total Shots	SJ 5	C 13
Shots on Goal	5	6
Saves	4	4
Fouls	11	10
Offsides	1	10
Corner Kicks	2	11
Percentage of Possession	40	60

Cautions - Mella (SJ), 32nd minute; Kubik (C), 61st minute; Campos (C), 64th minute; Vasquez (SJ), 87th minute. Ejections -None. Referee - Ted Covaciu. Referee's Assistants - Chris Neuzil, Sandra Hunt. Fourth Official - Terry Vaughn. Attendance

MLS West Standing (Points) - 6th (23).

Scoring Summary

SJ - Cerritos 9 (Dayak 1, Medved 2), 7th minute; C - Kosecki 9 (Podbrozny 11, Armas 6), 15th minute; C -Wolff 3 (Kubik 7, Podbrozny 12), 80th minute.

MLS Game 25 Clash 2, Dallas Burn 1 Saturday, Aug. 22 Sportan Stadium

Spartan Stadium				
	1	2	(Shootout)	F
Dallas Burn (12-14)	0	1	(0)	1
San Jose Clash (10-15)	1	0	(2)	2

Lineups

D - G Mark Dodd, D Chad Deering, D Jorge Rodriguez, D Brandon Pollard, M Richard Farrer, M Leonel Alvarez, M Ted Eck (D Eric Dade, 74th minute), M Jason Kreis, M Mark Santel (F Gerell Elliott, 68th minute), F Mickey Trotman, F Dante Washington (F Brian Haynes, 58th minute).

SJ - G David Kramer, D Troy Dayak, D Tim Martin, D John Doyle, D Eddie Lewis, M Victor Mella, M Shawn Medved, M Braeden Cloutier (F Francisco Uribe, 79th minute), M Wade Barrett, F Ronald Cerritos, F Eric Wynalda.

Statistic	s	
Total Shots	D	SJ 19
Shots on Goal	6	8
Saves	7	5
Fouls	18	14
Offsides	4	3
Corner Kicks	1	7
Percentage of Possession	52	48

Cautions - Medved (SJ), 29th minute; Barrett (SJ), 34th minute; Alvarez (D), 49th minute; Trotman (D), 66th minute. Ejections - None. Referee - Noel Kenny. Referee's Assistants - Jorge Reycs, Terry Mashino. Fourth Official - David Bragg. Attendance - 11,706.

MLS West Standing (Points) - 6th (24).

Scoring Summary

SJ - Cerritos 10 (Lewis 4), 32nd minute; D - Haynes 3 (Alvarez 4), 76th minute.

Shootout Summary

D - Farrar NG (saved), Haynes NG (saved), Elliott NG (wide right), Trotman NG (saved); SJ - Wynalda NG (saved), Lewis NG (wide right), Mella G, Medved G.

MLS Game 26

Colorado Rapids 3, 0	Clash 1		
Saturday, Aug. 29 Spartan Stadium			
partan statement	1	2	F
Colorado Rapids (12-15)	2	1	3
San Jose Clash (10-16)	0	1	1

Sta	usues	
	C	SJ
Total Shots	11	16
Shots on Goal	6	7
Saves	6	3
Fouls	18	17
Offsides	2	2
Corner Kicks	- 1	13
Percentage of Posse	ession 44	56

Statistics

Lineups

C - G Marcus Hahnemann, D Steve Trittschuh, D Peter Vermes, D Jason Bent, D Chris Martinez, M Joey DiGiamarino, M Ross Paule (D Tahj Jakins, 86th minute), M Marcelo Balboa, M David Vaudreuil, M Paul Bravo (M Chris Henderson, 75th minute), F Marquis White (F Wolde Harris, 65th minute).

SJ - G David Kramer, D Troy Dayak (F Francisco Uribe, 53rd minute), D Tim Martin, D John Doyle, D Eddie Lewis, M Victor Mella (M Vicente Figueroa, 73rd minute), M Shawn Medved (M Martin Vasquez, 53rd minute), M Braeden Cloutier, M Wade Barrett, F Ronald Cerritos, F Eric Wynalda.

Cautions - DiGiamarino (C), 22nd minute, Paule (C), 52nd minute; Trittschuh (C), 57th minute, Lewis (SJ), 73rd minute. Ejections

None. Referee - Michael Kennedy.
 Referee's Assistants - Scott Weyland, Javier
 Padilla. Fourth Official - Cory Dean.
 Attendance - 15,101.

MLS West Standing (Points) - 6th (24).

Scoring Summary

C - Paule 9 (Vermes 4, White 1), 23rd minute; C - Vermes 2 (Paule 5, Trittschuh 1), 25th minute; C - White 4 (Bravo 8), 46th minute; SJ - Uribe 2 (Cerritos 9, Barrett 2), 75th minute.

MLS Game 27			
Tampa Bay Mutiny 2,	Clash	1	
Thursday, Sept. 3			
Houlihan's Stadium			
	1	2	F
San Jose Clash (10-17)	0	1	1
Tampa Bay Mutiny (9-19)	1	1	2

Statistic	es	
Total Shots	SJ 23	TB 19
Shots on Goal	7	7
Saves	5	6
Fouls	22	14
Offsides	4	7
Corner Kicks	8	7
Percentage of Possession	50	50

SJ - G Andy Kirk, D Troy Dayak, D John Doyle, D Richard Gough, D Eddie Lewis, M Braeden Cloutier (M Shawn Medved, 77th minute), M Martin Vasquez, M Wade Barrett (M Victor Mella, 46th minute), M Ronald Cerritos, F Eric Wynalda, F Francisco Uribe (F Brian Sebapole, 70th minute).

TB - G Doug Petras, D Frank Yallop, D Jan Eriksson, D Chad McCarty, D Sam George, M Frankie Hejduk, M Jorge Salcedo, M Steve Ralston (M Dominic Kinnear, 70th minute), M Mauricio Ramos, F Alan Prampin, F Paul Young (F Roy Wegerle, 73rd minute).

Cautions - Yallop (TB), 17th minute; George (TB), 19th minute; Doyle (SJ) 25th minute; Salcedo (TB), 89th minute; Wynalda (SJ), 90th minute. Ejections -None. Referee - Alberto Giordano. Referee's Assistants - Craig Lowry, Shane Moody. Fourth Official - Sharon Wheeler. Attendance - 5,880.

MLS West Standing (Points) - 6th (24)

Scoring Summary

TB - Ramos 5 (Young 5, Ralston 7), 33rd minute; SJ - Cerritos 11 (Wynalda 5, Medved 3), 80th minute; TB - Wegerle 3 (Prampin 7, Ramos 8), 85th minute.

MLS Game 28

Kansas City Wizards 5	, Clas	h 1	
Saturday, Sept. 5			
Arrowhead Stadium			
	1	2	F
San Jose Clash (10-18)	1	0	1
Kansas City Wizards (12-17)	2	3	5

Statistics KC **Total Shots** 13 Shots on Goal 4 9 3 Saves 4 Fouls 10 7 Offsides 2 5 Corner Kicks 2

Percentage of Possession 50 50 Cautions - Uribe (SJ), 73rd minute; Tinsley (KC), 73rd minute. Ejections - None. Referee - Jose Manuel Garcia-Aranda. Referee's Assistants - Greg Barkley, Francisco Sanchez. Fourth Official - Joe Heyden. Attendance -6,755.

MLS West Standing (Points) - 6th (24).

Lineups

SJ - G Andy Kirk, D Troy Dayak, D John Doyle, D Richard Gough (D Tim Martin, 46th minute), D Eddie Lewis, M Braeden Cloutier, M Martin Vasquez (M Shawn Medved, 46th minute), M Victor Mella, M Ronald Cerritos, F Eric Wynalda (F Brian Sebapole, 74th minute), F Francisco Uribe.

KC - G Mike Ammann, D Sean Bowers, D Uche Okafor, D Scott Vermillion, D Scott Uderitz, M Paul Wright (M Goran Hunjak, 77th minute), M Mark Chung, M Preki (M Chris Klein, 81st minute), M Ryan Tinsley, F Digital Takawira (F Pete Marino, 74th minute), F Mo Johnston.

Scoring Summary

SJ - Cerritos 12 (unassisted), 7th minute; KC - Johnston 11 (Preki 12), 12th minute; KC - Preki 8 (Wright 6), 18th minute; KC - Preki 9 (Chung 7, Tinsley 4), 48th minute; KC - Wright 6 (Preki 13), 59th minute; KC - Preki 10 (Chung 8, Tinsley 5), 81st minute.

MLS Game 29 Clash 3, Dallas Burn Sunday, Sept. 13 Cotton Bowl	1		
Cotton Dowl	1	2	F
San Jose Clash (11-18)	1	2	3
Dallas Burn (14-15)	1	0	1

L	٠				a	3		
	а	n	e	1	1	т	ı	

SJ - G David Kramer, D Tim Martin, D John Doyle, D Richard Gough, D Eddie Lewis, M Braeden Cloutier (M Oscar Draguicevich, 65th minute), M Martin Vasquez (M Shawn Medved, 87th minute), M Victor Mella, M Wade Barrett, F Ronald Cerritos, F Francisco Uribe (D Troy Dayak, 89th minute).

D - G Mark Dodd, D Chad Deering, D Eric Dade, D Jorge Rodriguez, D Brandon Pollard, M Leonel Alvarez, M Ted Eck (M Brian Haynes, 70th minute), M Oscar Pareja, M Richard Farrer (M Gerell Elliott, 46th minute), F Jason Kreis, F Mickey Trotman (F Dante Washington, 46th minute).

Statistic	s	
	SJ 15	D
Total Shots	15	12
Shots on Goal	7	7
Saves	4	4
Fouls	11	9
Offsides	2	1
Corner Kicks	6	11
Percentage of Possession	56	44

Cautions - Vasquez (SJ), 31st minute; Alvarez (D), 54th minute, Lewis (SJ), 64th minute; Uribe (SJ), 80th minute; Dade (D), 85th minute. Ejections - None. Referee -Paul Tamberino. Referee's Assistants - Chip

Reed, Sergio Vega. Fourth Official - Kevin

Oliver. Attendance - 10,325.

MLS West Standing (Points) - 6th (27).

Scoring Summary

D - Deering 3 (Kreis 8), 19th minute; SJ - Barrett 2 (Cerritos 10, Uribe 2), 25th minute; SJ - Draguicevich 2 (Cerritos 11, Uribe 3), 67th minute; SJ - Draguicevich 3 (Cerritos 12), 73rd minute.

MLS Game 30 Los Angeles Galaxy 1, Clash 0 Wednesday, Sept. 16 Sporten Stadium

Spartan Stadium	1	2	(Shootout)	F
Los Angeles Galaxy (23-7)	0	0	(4)	1
San Jose Clash (11-19)	0	0	(3)	0

Lineups

LA - G Kevin Hartman, D Paul Caligiuri, D Steve Jolley, D Greg Vanney (D Daniel Hernandez, 69th minute), D Lawrence Lozzano (D Jose Vasquez, 75th minute), M Joe Franchino, M Danny Pena, M Mauricio Cienfuegos, M Cobi Jones, F Welton, F Carlos Hermosillo.

SJ - G David Kramer, D Tim Martin (D Oscar Draguicevich, 69th minute), D John Doyle, D Richard Gough, M Martin Vasquez, D Victor Mella, M Braeden Cloutier (M Harut Karapetyan, 74th minute), M Wade Barrett, M Eddie Lewis, F Ronald Cerritos, F Francisco Uribe.

Statistic	s	
	LA	SJ
Total Shots	9	11
Shots on Goal	3	4
Saves	4	2
Fouls	18	19
Offsides	5	1
Corner Kicks	2	6
Percentage of Possession	51	49

Cautions - Cienfuegos (LA), 12th minute; Uribe (SJ), 21st minute; Franchino (LA), 23rd minute; Jolley (LA), 59th minute. Ejections - None. Referee - Brian Hall. Referee's Assistants - Levon Baladjanian, Jorge Reyes. Fourth Official - Robert Sabella, Attendance - 15,893.

MLS West Standing (Points) - 6th (27).

Shootout Summary

LA - Jones G, Caligiuri G, Welton G, Cienfuegos G, Jolley NG (wide right). SJ - Mella NG (saved), Lewis G, Uribe G, Karapetyan G, Cerritos NG (wide right).



MLS Game 31 Clash 1, Los Angeles	Colovy	0	
Sunday, Sept. 20	Galaxy	U	
Rose Bowl			
	1	2	F
San Jose Clash (12-19)	1	0	1
Los Angeles Galaxy (23-8)	. 0	0	0

SJ - G David Kramer, D Tim Martin, D John Doyle, D Richard Gough, M Martin Vasquez, D Victor Mella, M Braeden Cloutier (M Oscar Draguicevich, 64th minute), M Wade Barrett, M Eddie Lewis, F Ronald Cerritos, F Harut Karapetyan (M Vicente Figueroa, 72nd minute).

LA - G Matt Reis, D Greg Vanney (D Joey Franchino, 63rd minute), D Robin Fraser, D Steve Tolley (D Jose Vasquez, 80th minute), D Ezra Henderickson (D Paul Caligiuri, 63rd minute), M

Statistic	cs	
Total Shots	SJ 9	LA 16
Shots on Goal	6	6
Saves	5	5
Fouls	13	14
Offsides	8	2
Corner Kicks	2	9
Percentage of Possession	47	53

Cautions - None. Ejection - Mathis (LA), 66th minute. Referee - Nancy Lay. Referee's Assistants - Tom Bobadilla, Scott Weyland. Fourth Official - Ted Bennet. Attendance - 11,123.

MLS West Standing (Points) - 6th (30).

Clint Mathis, M Martin Machon, M Cobi Jones, M Mauricio Cienfuegos, F Welton, F Carlos Hermosillo.

Scoring Summary

SJ - Cerritos 13 (free kick), 41st minute.

MLS Game 32	MLS Game 32					
Clash 2, Kansas City V Sunday, Sept. 27	Vizard	s 0		Total Shots Shots on Goal	KC 9 6	SJ 11 1
Spartan Stadium				Saves	6	1
	1	2	F	Fouls	14	10
Kansas City Wizards (12-20)	0	0	0	Offsides	6	6
San Jose Clash (13-19)	1	1	2	Corner Kicks Percentage of Possession	4 48	3 52

KC - G Chris Snitko, D Jake Dancy, D Uche Okafor, D John DeBrito (M Brian Johnson, 57th minute), D Scott Uderitz, M Chris Klein (F Digital Takawira, 82nd minute), M Refik Sabanadzovic, M Paul Wright, F Pete Marino (F Preki, 60th minute), F Paul Rideout, F Mo Johnston.

Cautions - None, Ejections - None, Referee - Kevin Stott. Referee's Assistants - Jorge Reyes, Alex del Angel. Fourth Official -David Bragg. Attendance - 18,316.

MLS West Standing (Points) - 5th (33).

SJ - G David Kramer, D Tim Martin, D John Doyle, D Richard Gough, M Martin Vasquez, M Victor Mella (D Troy Dayak, 86th minute), M Braeden Cloutier (M Oscar Draguicevich, 65th minute), M Wade Barrett, M Eddie Lewis, F Ronald Cerritos, F Francisco Uribe (F Harut Karapetyan, 85th minute).

Scoring Summary

SJ - Cloutier 3 (Uribe 4, Mella 6), 27th minute; SJ - Draguicevich 4 (Uribe 5), 84th minute.

International Exh	ibition 3		
Toluca 2, Clash 0			
Wednesday, Nov.	18		
Spartan Stadium			
	1	2	F
Toluca	1	1	2
San Jose Clash	0	0	0

Lineups

T - G Hernan Cristante (G Mario Albarran, 46th minute), D Omar Blanco, D Alberto Macias, D Adrian Garcia Arias (M Eugenio Villason, 82nd minute), M Victor Ruiz, M Fabian Estay, M Edgar Garcia (D Adan Nunez, 76th minute), M Darko Vukic (M Robert Forbes, 76th minute), M David Rungel, F Jose Cardozo (F Mario Ordiales, 79th minute), F Hugo Santana (F Eduardo Lillingston, 71st minute).

SJ - G David Kramer (G Joe Cannon, 62nd minute), D Leo Cullen, D John Doyle, D Mike Petke (D Jim Conrad, 71st minute), D Eddie

Percentage of Possession Cautions - Doyle (SJ), 49th minute; Santana (T), 70th minute. Ejections - None. Referee - Brian Hall, Referee's Assistants - Levon Baladjanian, Ricardo Valenzuela. Fourth Official - Tim Weyland. Attendance -

Statistics

4 8

8

8

58

9

7

42

Overall Record: 17-21-2

Shots Shots on Goal

Saves

Fouls

Offsides

15,431.

Corner Kicks

Lewis, M Wade Barrett (D Joey Martinez, 71st minute), M Braeden Cloutier, M Victor Mella, M Clint Mathis, F Cobi Jones, F Eric Wynalda.

Scoring Summary

T - Cardozo (Garcia, Estay), 9th minute; T - Estay (unassisted), 88th minute.

CLASH 1998 TRANSACTIONS


Jan. 7, 1998	Announced MLS would not offer 1998 contracts to M Zico, D Michael Emenalo and D Arnold Cruz.
Jan. 8, 1998	Appointed Jorge Espinoza assistant coach, replacing Francisco Matturano.
Jan. 15, 1998	Acquired M Victor Mella as an MLS allocated player.
Jan. 26, 1998	Acquired G Andy Kirk as MLS Project-40 player.
Jan. 29, 1998	Acquired M Martin Vasquez from Tampa Bay Mutiny in exchange for M Dominic Kinnear.
Jan. 30, 1998	Returned third-round selection in 1998 MLS Supplemental Draft to Miami Fusion after F Christopher Sullivan failed to report to Miami.
Jan. 31, 1998	Acquired D Ben Parry and M Wade Barrett in MLS College Draft; Acquired M Braeden Cloutier from MetroStars in exchange for second-round selection in 1998 MLS College Draft.
Feb. 1, 1998	Acquired M Caleb Porter in MLS College Draft; Acquired D Tim Weaver, G Kevin Rueda, F Eddie Soto and M Alberto Montoya in MLS Supplemental Draft.
Feb. 9, 1998	Acquired D Richard Gough as an MLS allocated player.
March 27, 19	98 Acquired M Vicente Figueroa as an MLS "discovery player."
March 30, 19	98 Placed G Kevin Rueda on MLS waivers.
April 2, 1998	Placed D Troy Dayak on injured reserve.
April 7, 1998	Placed F Eric Wynalda on injured reserve.
April 8, 1998	Acquired M Juan Pablo Rodriguez as an MLS allocated player.
April 22, 199	Acquired F/M Brian Sebapole as an MLS "discovery player"; Acquired G Bill May as an A-League call-up player; Placed M Alberto Montoya on waivers.
May 1, 1998	Returned G Bill May to A-League.
May 14, 1998	Placed M Shawn Medved and D Ben Parry on injured reserve.
May 15, 1998	Acquired D Jeremy Oetman as A-League call-up player.
May 18, 1998	
May 27, 1998	Pablo Rodriguez was being returned to Atlas of Guadalajara.
June 25, 1998	Placed D Ben Parry on MLS waivers.
July 27, 1998	지 않아 그렇게 하는 것이 되었다. 그들이 사람이 되는 사람이 되었다면 하는 사람들이 되었다면 하는 것이 되었다.
Aug. 6, 1998	Placed F/M Jeff Baicher on injured reserve; Returned G Joe Cannon to A-League.
Aug. 7, 1998	Acquired M/F Harut Karapetyan from Los Angeles Galaxy in exchange for F Lawrence Lozzano.
Aug. 9, 1998	Acquired G Kevin Rueda as an A-League call-up player.
Aug. 10, 1998	League.
Oct. 30, 1998	Placed F Brian Sebapole, M Harut Karapetyan, M Shawn Medved, M Martin Vasquez, D Troy Dayak, T Oscar Draguicevich, D Vicente Figueroa and D Tim Martin on MLS waivers; Announced MLS would sell F Francisco Uribe to Mexican League.
Nov. 2, 1998	Selected D Joey Martinez in MLS Waiver Draft.
Nov. 18, 1998	Sports Group.
Dec. 17, 1998	Announced agreement with Head Coach Brian Quinn on new, one-year contract.

two front-row tickets: \$62

John Harkes key chain: \$10

souvenir poster: \$16


seeing your heroes life-size:



there are some things money can't buy.

for everything else there's MasterCard.





KEY DATES IN CLASH HISTORY

San Jose becomes a charter member of Major League Soccer, along with Boston, Columbus June 15, 1994 (Ohio), Los Angeles, New Jersey, New York and Washington D.C. The New Jersey and New York entries later were merged. In November 1994, Chicago and Tampa were added. The 10-team alignment for MLS' first season is completed, as Denver and Kansas City are June 6, 1995 added to the league and Dallas replaces Chicago. San Jose is assigned to the Western Conference, along with Dallas, Denver, Kansas City and Los Angeles. Veteran Bay Area soccer promoter Peter Bridgwater, former owner and general manager of the Aug. 1, 1995 San Jose Earthquakes and Venue Executive Director for the San Francisco venue of World Cup 1994, is named President and General Manager of the San Jose club. The San Jose team is nicknamed the "Clash," and the team's logos and uniforms are unveiled. Oct. 17, 1995 Laurie Calloway is named Head Coach of the Clash. Francisco Matturano Ruiz is named Dec. 7, 1995 Assistant Coach and U.S. World Cup veteran John Doyle and Nigerian World Cup veteran Michael Emenalo are introduced as the Clash's first players. U.S. national team star Eric Wynalda is allocated to the Clash by MLS. The announcement of Jan. 23, 1996 Wynalda's allocation comes one day after the two-time World Cup veteran becomes the U.S. team's all-time leading scorer by netting his 22nd international goal in a 3-0 victory over Guatemala in the third-place game at the CONCACAF Gold Cup. Paul Bravo is the Clash's first selection in the inaugural Major League Soccer Draft. The Clash Feb. 6, 1996 selects seven more players on the first day of the draft and eight more the following day. The Clash completes the first trade in MLS history, getting Troy Dayak from the MetroStars in Feb. 17, 1996 exchange for Rhett Harty and the Clash's first-round selection in the MLS College Draft. The Clash opens its first training camp, on the South Campus at San Jose State University. March 1, 1996 The Clash defeats D.C. United, 1-0, in the MLS Inaugural Game at Spartan Stadium, before a April 6, 1996 crowd of 31,683, the largest ever to attend a sporting event in San Jose. The Clash breaks its San Jose attendance record, with crowd of 31,728 for a game against Los May 12, 1996 Angeles. The Clash becomes the first MLS team to defeat an international opponent, downing UNAM June 12, 1996 Pumas of the Mexican First Division, 2-1, at Spartan Stadium. The Clash becomes the first MLS team to take an international tour, leaving for a 13-day trip Oct. 26, 1996 through the People's Republic of China during which the club splits a pair of games. The Clash again plays host to the MLS Opening Game, defeating the MetroStars, 1-0, in a March 22, 1997 shootout before a crowd of 23,501 at Spartan Stadium. Goalkeeper Dave Salzwedel scores the winning goal in the 11th round. Brian Quinn is named Head Coach of the Clash, replacing Laurie Calloway, relieved of his June 25, 1997 duties two days earlier. The Clash plays its first game on a newly-widened field at Spartan Stadium. The club was forced May 3, 1998 to play its first three home games of the season at Stanford Stadium, after winter rains delayed construction at Spartan Stadium. MLS, which has operated the Clash as a league-owned team since the league's inception, Nov. 18, 1998 announces an agreement to sell investor-operator rights to the Kraft Group Sports, investoroperator of the New England Revolution and owner of the NFL's New England Patriots. Kraft Sports Group assumes operation of the Clash; Lynne Meterparel is named Owners Jan. 4, 1999 Representative and Renato Capobianco is named Director of Soccer. Lynne Meterparel is named General Manager. Feb. 17, 1999

CLASH ALL-TIME RESULTS

Clash	1996	Opponent	Score	Record At	tendance
Month-by-Month	Sat., April 6	D.C. United	W 1-0	1-0 (1-0)	31,683
	Sun., April 14	at Dallas	L 0-1 (1-2)	1-1 (1-1)	27,779
March	Sun., April 21	Kansas City	L 2-3 (7-8)	1-2 (1-2)	17,580
997 1-1 (1-1)	Sun., April 28	at Los Angeles	L 1-2	1-3 (1-3)	40,347
9980-2 (0-2)					
otal1-3 (1-3)	Sat., May 4	at New England	W 2-1	2-3 (2-3)	16,334
	Wed., May 8	Colorado	W 3-1	3-3 (3-3)	12,972
April	Sun., May 12	Los Angeles	L 1-2	3-4 (3-4)	31,728
996 1-3 (1-3)	Sat., May 18	at Tampa Bay	L 2-3	3-5 (3-5)	12,047
97 2-2 (2-2)	Sun., May 26	Bayer Leverkusen-i	L 3-4	n/a (3-6)	10,389
82-3 (2-3)	Wed., May 29	Kansas City	W 2-1	4-5 (4-6)	10,299
al5-8 (5-8)					
	Sat., June 1	Columbus	W 3-2 (2-1)	5-5 (5-6)	16,077
May	Wed., June 6	at D.C. United	L 1-3	5-6 (5-7)	15,845
963-2 (3-3)	Sat., June 8	at Dallas	L 1-4	5-7 (5-8)	25,187
971-4 (1-4-1)	Wed., June 12	UNAM Pumas-i	W 2-1	n/a (6-8)	11.955
98 3-2 (4-2-1)	Sun., June 16	at MetroStars	W 1-0	6-7 (7-8)	18,404
otal7-8 (8-9-2)	Sun., June 23	D.C. United	W 2-1	7-7 (8-8)	14,088
	Sun., June 30	Tampa Bay	W 4-0	8-7 (9-8)	19,380
June					
96 4-2 (5-2)	Sat., July 6	New England	L 1-2 (3-4)	8-8 (9-9)	18.813
972-3 (2-4)	Wed., July 17	at Colorado	W 2-1	9-8 (10-9)	6,117
98 0-4 (2-4)	Sat., July 20	at Columbus	W 4-3	10-8 (11-9)	18,156
otal6-9 (9-10)	Wed., July 24	MetroStars	L 0-1	10-9 (11-10)	15,096
	Sun., July 28	at MetroStars	L 1-4	10-10 (11-11)	
July	Wed., July 31	at New England	L 0-2	10-11 (11-12)	12,871
62-4 (2-4)					
971-5 (2-5)	Sun., Aug. 11	New England	W 6-1	11-11 (12-12)	12,099
983-2 (4-3-1)	Thu., Aug. 15	at Kansas City	L 1-4	11-12 (12-13)	
al .6-11 (8-12-1)	Sun., Aug. 18	at Columbus	L 0-2	11-13 (12-14)	
	Thu., Aug. 22	Dallas	W 1-0 (3-2)	12-13 (13-14)	
August	Sun., Aug. 25	Colorado	W 1-0	13-13 (14-14)	12,369
96 3-2 (3-2)	THE STATE OF THE S				
973-2 (3-3)	Sun., Sept. 1	Los Angeles	L 1-2 (1-3)	13-14 (14-15)	
98 2-3 (2-3)	Sun., Sept. 8	at Colorado	W 3-1	14-14 (15-15)	
tal8-7 (8-8)	Wed., Sept. 11	Dallas	L 2-3 (1-3)	14-15 (15-16)	
	Sun., Sept. 15	at Los Angeles	L 2-4	14-16 (15-17)	
September	Wed., Sept. 18	Tampa Bay	L 1-2 (1-3)	14-17 (15-18)	
963-5 (3-5)	Sat., Sept. 21	at Kansas City	W 1-0 (2-1)	15-17 (16-18)	18,594
97 2-3 (3-3)					
98 3-3 (3-3)		MLS W	est Playoffs		
otal8-11 (9-11)	Thu., Sept. 26	Los Angeles	W 1-0	1-0 (17-18)	17,209
	Sun., Sept. 29	at Los Angeles	L 0-2	1-1 (17-19)	27,833
October	Wed., Oct. 2	at Los Angeles	L 0-2	1-2 (17-20)	30,231
96 0-1 (1-1)					
otal0-1 (1-1)		Tour	of China		
	Wed., Oct. 30	at Quan Xing-i	W 3-0	1-0 (18-20)	35,000-6
November	Tue., Nov. 5	at Beijing Guoan-i	L 0-1	1-1 (18-21)	20,000-6
996 0-0 (0-1)					
970-0 (0-0-1)		Cleak All Te II	P. A 1	Rosanda	T GOLDE
998 0-0 (0-1)	1 Property and the	Clash All-Time Ho	ome & Away I	necoras	
Total0-0 (0-2-1)		П		Neutral	
	Vaan	Hama	Average	Contro	

Year	Home	Away	Neutral
1996	9-7 (11-8)	6-10 (7-13)	
1997	6-10 (6-11-2)	6-10 (8-11)	
1998	8-8 (8-10)	5-11 (9-11)	(0-0-2)
Total	23-25 (25-29-2)	17-31 (24-35)	(0-0-2)

MLS All-Time Record 40-56 Overall All-Time Record 49-64-4

1997	Opponent	Score		ttendance	Clash All-Time Shootout
Sat., March 22	MetroStars	W 1-0 (4-3)	1-0 (1-0)	23,501	(MLS Regular Season Games)
Sat., March 29	at Kansas City	L 2-3 (3-4)	1-1 (1-1)	10,198	Year Home Away Total
	D 11	1.10	1.0 (1.0)	C 105	1996 2-5 1-1 3-6
Sat., April 5	at Dallas	L 1-2	1-2 (1-2)	6,195	1997 2-3 1-3 3-6
Sat., April 12	Los Angeles	W 4-1	2-2 (2-2)	17,628	1998 3-3 0-2 3-5
Sat., April 19	at Columbus	L 1-2 (1-2)	2-3 (2-3)	18,358	Total 7-11 2-6 9-17
Sat., April 26	at D.C. United	W 3-2 (2-0)	3-3 (3-3)	24,775	Iotai /-11 2-0 9-1/
Sat., May 3	Columbus	L 1-3	3-4 (3-4)	14,295	
Fri., May 9	at MetroStars	W 1-0	4-4 (4-4)	14,724	
Tue., May 13	Aston Villa-i	T 1-1	n/a (4-4-1)	13,522	
Fri., May 16	New England	L 1-2 (0-3)	4-5 (4-5-1)	10,532	
Sun., May 18	at Los Angeles	L 1-2 (2-3)	4-6 (4-6-1)	10,333	
Thu., May 22	at D.C. United	L 1-3	4-7 (43-7-1)	12,214	
Sun., June 1	D.C. United	L 2-3	4-8 (4-8-1)	14,071	
Wed., June 4	at Seattle-a	L 0-1 (1-2)	n/a (4-9-1)	6,601	
Sun., June 8	Kansas City	L 2-3	4-9 (4-10-1)	11,629	
Sun., June 15	at Kansas City	W 3-1	5-9 (5-10-1)	7,431	
Sat., June 21	at Tampa Bay	L 1-3	5-10 (5-11-1)	9,462	
Sat., June 28	Dallas	W 3-1	6-10 (6-11-1)	11,941	
Fri., July 4	at Colorado	L 1-3	6-11 (6-12-1)	36,252	
Sun., July 6	New England	W 3-2	7-11 (7-12-1)		
Sun., July 13	Tampa Bay	L 2-3 (3-5)	7-12 (7-13-1)		
Fri., July 18	at Dallas	L 1-3	7-13 (7-14-1)		
Sun., July 20	at Tampa Bay	L 1-3	7-14 (7-15-1)		
Fri., July 25	Colorado	L 1-2	7-15 (7-16-1)	The second second	
Sun., July 27	at Central Coast-u	W 5-2	n/a (8-16-1)	7,112	
Sun., Aug. 3	at New England	W 5-1	8-15 (9-16-1)	22,673	
Sat., Aug. 9	Columbus	W 2-1 (4-3)	9-15 (10-16-1		
Sun., Aug. 17	at Los Angeles	W 3-2	10-15 (11-16-	A CONTRACTOR OF THE PARTY OF TH	
Wed., Aug. 20	S.F. Bay Seals-u	L 1-2	n/a (11-17-1)		
Sun., Aug. 24	Kansas City	L 2-3 (1-2)	10-16 (11-18-		
Fri., Aug. 29	at MetroStars	L 0-3	10-17 (11-19-		
Sat., Sept. 6	MetroStars	W 4-0	11-17 (12-19-	-1) 14.020	
Thu., Sept. 11	Dallas	L 0-1	11-18 (12-20-		
Wed., Sept. 17	at Colorado	W 2-1	12-18 (13-20		
Sun., Sept. 21	Los Angeles	L 2-3	12-19 (13-21		
Wed., Sept. 24	at Calif. Jaguars-a	W 3-1	n/a (14-21-1)		
Sun., Sept. 28	Colorado	L 1-3	12-20 (14-22		
Fri., Nov. 7	Atlas-i	T 1-1	n/a (14-22-2)	11,533	
	gue exhibition, i - Interr				

		Away	
1996		1-1	3-6
1997	2-3	1-3	3-6
1998	3-3	0-2	3-5
Total	7-11	2-6	9-17

	San Jose	Clash At	tendanc	e Records	
Home				Away	
Date	Opponent (Result)	Att.	Date	Opponent (Result)	Att.
5/12/96	Los Angeles (1-2)	31,728	4/28/96	Los Angeles (1-2)	40,347
4/6/96	D.C. United (1-0)	31,683	3/21/98	Los Angeles (3-4)	36,281
9/1/96	Los Angeles (1-2)	26,184	7/4/97	Colorado (1-3)	36,252
5/16/98	Miami (2-0)	23,861	11/5/96	Quan Xing (3-0)	35,000*
3/22/97	MetroStars (1-0)	23,501	10/2/96	Los Angeles (0-2)**	30,231
6/27/98	Los Angeles (1-2)	22,694	9/29/96	Los Angeles (0-2)**	27,833
9/21/97	Los Angeles (2-3)	20,117	4/14/96	Dallas (0-1)	27,779
6/30/96	Tampa Bay (4-0)	19,380	6/8/96	Dallas (1-4)	25,187
7/6/96	New England (1-2)	18,813	4/26/97	D.C. United (3-2)	24,775
	Kansas City (2-0)	18,362	8/3/97	New England (5-1)	22,673
* estima	ite		** play	off game	

CLASH vs	1998	Opponent	Score	Record A	ttendance
Chicago2-2	Sat., March 21	at Los Angeles	L 3-4 (1-3)	0-1 (0-1)	36,281
Colorado 6-6	Sat., March 28	Colorado (S)	L 2-3 (3-4)	0-2 (0-2)	15,028
Columbus	Dati, march 20	Colorado (5)	L 2-3 (3-1)	0-2 (0-2)	13,020
Dallas	Sun., April 5	Dallas (S)	L, 1-2 (2-3)	0-3 (0-3)	10,089
D.C. United3-5	Sat., April 11	Chicago (S)	L, 1-2 (2-3) W, 1-0		
Kansas City6-6				1-3 (1-3)	9,937
Los Angeles4-11*	Sat., April 18	at Dallas	W, 2-1	2-3 (2-3)	12,936
MetroStars5-4	Sat., April 25	at MetroStars	L, 3-4	2-4 (2-4)	17,380
Miami1-1	Wed., April 29	at D.C. United	L, 1-3	2-5 (2-5)	9,755
New England4-5 Tampa Bay1-7	Sun., May 3	New England	L, 1-3	2-6 (2-6)	13,563
* includes playoffs	Tue., May 5	Chivas-i (P)	T, 1-1	n/a (2-6-1)	10,093
merades play one	Sat., May 9	at Colorado	W, 3-2	3-6 (3-6-1)	11,543
HOME RECORD vs.	Sat., May 16	Miami	W, 2-0	4-6 (4-6-1)	23,861
Chicago2-0	Sat., May 23	at Kansas City	W, 1-0	5-6 (5-6-1)	10,333
Colorado 2-4	Mon., May 25	at Central Coast-a	W, 2-0		2,315
Columbus	Sat., May 30	at Central Coast-a at Columbus	The state of the s	n/a (6-6-1)	
Dallas	Sat., May 30	at Columbus	L, 1-4	5-7 (6-7-1)	10,892
D.C. United 2-2				(5 0 1)	10.101
Kansas City3-3	Wed., June 3	D.C. United	L, 0-4	5-8 (6-8-1)	10,191
Los Angeles2-5*	Sat., June 6	at Colorado	L, 0-2	5-9 (6-9-1)	18,473
MetroStars3-1	Thu., June 11	at Chicago	L, 2-5	5-10 (6-10-1)	
Miami1-0	Sun., June 14	at Vancouver-a	W, 3-1	n/a (7-10-1)	1,200-е
New England 2-3	Sat., June 27	Los Angeles	L, 1-2	5-11 (7-11-1)	
Tampa Bay 1-3	Tue., June 30	at S.F. Bay Seals-a	W, 3-0	n/a (8-11-1)	1,492
* includes playoffs				-4-	
mount I - 3	Fri., July 3	Columbus	W, 2-1 (4-2)	6-11 (9-11-1)	10,326
ROAD RECORD vs.	Tue., July 7	at El Paso-u	W, 2-1 (4-2) W, 2-0	n/a (10-11-1)	
Chicago0-2	Fri., July 10	Morelia-I	W, 2-0 L, 2-3		
Colorado 4-2				n/a (10-12-1)	
Columbus 1-3	Wed., July 15	at Miami	L, 2-3 (2-3)	6-12 (10-13-1	
Dallas 2-4	Sat., July 18	Tampa Bay	L, 0-1	6-13 (10-14-1	
D.C. United 1-3	Wed., July 22	Chicago-u (D)	T, 1-1	n/a (10-14-2)	and the second second
Kansas City3-3	Sat., July 25	Kansas City	W, 2-1 (3-0)	7-13 (11-14-2)	
Los Angeles2-6*	Wed., July 29	Chicago	W, 3-0	8-13 (12-14-2	.) 12,299
MetroStars2-3	THE PARTY OF THE P				
Miami0-1	Wed., Aug. 5	at New England	L 0-3	8-14 (12-15-2	14,163
New England2-2	Sun., Aug. 9	MetroStars	W, 5-1	9-14 (13-15-2	
Tampa Bay 0-4	Sat., Aug. 15	at Chicago	L, 1-2	9-15 (13-16-2	
* includes playoffs	Sat., Aug. 22	Dallas	W, 2-1 (2-0)	10-15 (14-16-	
	Sat., Aug. 29	Colorado	L, 1-3	10-15 (14-10-	
SHOOTOUTS vs.	Sat., Aug. 2>	Colorado	L, 1-3	10-10 (1-17	2) 13,101
Chicago0-0	Thu Cant 3	Tomas Bay	T 10	10 17 (14 18	2 5 090
Colorado 0-1	Thu., Sept. 3	at Yangas City	L, 1-2	10-17 (14-18-	
Columbus 3-1	Sat., Sept. 5	at Kansas City	L 1-5	10-18 (14-19-	
Dallas 2-3	Sun., Sept. 13	at Dallas	W, 3-1	11-18 (15-19-	
D.C. United1-0	Wed., Sept. 16	Los Angeles	L, 0-1 (3-4)	11-19 (15-20-	
Kansas City2-3	Sun., Sept. 20	at Los Angeles	W, 1-0	12-19 (16-20-	
Los Angeles0-4	Sun., Sept. 27	Kansas City	W, 2-0	13-19 (17-20-	
MetroStars1-0		ATT MAY AST ASTERNA			
Miami0-1	Wed., Nov. 18	Toluca-I	L, 0-2	n/a (17-21-2)	15,431
New England0-2		20100	-, -	11/4 (2	,
Tampa Bay 0-2	a - A-League/	USISL exhibition, i - Int	ternational exhibi	tion u - IIS O	man Cup
		S -at Stanford, P - at Pe			pen cup
ALL-TIME SCORING		5 - at Stalliott, 1 at 1	Oluanu, Ore., D	at Dallas	
(GF-GA) vs		e-estimate	ed attendance		
Chicago7-7					
Colorado 20-21		CI I All Th	1 1 1		111111
Columbus 11-17			me Attendance	e	
Dallas 16-18		(MLS Regular	r Season Games)		
D.C. United 10-19					
Kansas City 19-21	Year	Home (Average)	Roa	ad (Average)	
Los Angeles21-25*	1996	275,712 (17,232)		,941 (17,559)	
MetroStars15-13	1005	017 546 (10 507)	222	251 (14 552)	

ge) 275,712 (17,232) 280,941 (17,559) 217,546 (13,597) 232,854 (14,553) 218,451 (13,653) 208,139 (13,008)

1997

1998

Miami4-2

New England . . 19-15

Tampa Bay12-15 * includes playoffs...

1996 CLASH MLS STATISTICS

Player	GP	GS	MIN	G	A	PTS	SH	SOG	GW	FC	FS	OF	CK	C	E
Eric Wynalda	27	26	2326	10	13	33	68	38	3	39	55	40	107	6	0
Paul Bravo	31	31	2654	13	5	31	58	29	4	36	69	30	2	2	0
Missael Espinoza	26	26	2310	10	5	25	54	30	3	33	49	35	23	5	1
John Doyle	30	30	2652	3	6	12	27	13	0	59	37	3	0	6	1
Ben Iroha	29	24	2194	2	8	12	34	20	0	54	26	4	5	6	0
Troy Dayak	25	25	2232	2	3	7	20	8	0	27	16	3	0	3	0
Jeff Baicher	30	28	2180	3	1	7	28	12	2	48	50	10	10	2	0
Jorge Rodas	29	17	1773	1	3	5	58	25	0	41	33	4	15	7	0
Altimont Butler	14	4	411	2	0	4	7	4	0	12	2	0	0	0	0
Eddie Lewis	25	13	1253	0	3	3	14	7	0	18	23	3	7	1	1
Ramiro Corrales	11	5	461	1	1	3	4	3	0	9	5	0	0	1	0
Henry Gutierrez	7	4	360	1	1	3	6	3	0	6	6	0	0	1	0
Tim Martin	32	32	2871	1	0	2	10	3	0	26	40	0	0	2	0
Michael Emenalo	29	28	2534	0	2	2	14	8	0	53	32	3	0	13	0
Victor Mella	5	5	426	0	2	2	8	3	0	5	7	1	8	0	0
Paul Holocher	4	2	205	1	0	2	2	2	0	3	1	1	0	0	0
Dave Salzwedel	14	12	1168	0	1	1	0	0	0	1	1	0	0	0	0
Tom Liner	20	20	1712	0	0	0	0	0	0	0	2	0	0	0	0
Oscar Draguicevich	19	17	1416	0	0	0	4	0	0	37	26	0	1	5	1
Tayt Ianni	6	3	287	0	0	0	0	0	0	2	1	0	0	0	0
Rafael Amaya	7	0	97	0	0	0	1	0	0	1	2	0	2	0	0
Ryshiem Henderson	3	0	78	0	0	0	3	1	0	5	2	0	0	0	0
TOTALS	32	32	2880	50	54	154	420	209	12	515	475	137	180	60	4

Penalty Kicks: Wynalda 2/2, Bravo 1/1. Totals 3/3.

Shootout Goals: Wynalda 5/10, Bravo 2/4, Espinoza 2/4, Doyle 0/3, Iroha 4/10, Dayak 1/1, Baicher 1/3, Rodas 2/9, Butler 1/2, Lewis 0/1, Martin 0/1, Emenalo 1/2, Holocher 1/2, Others 1/1. Totals 21/53

Blocks: Bravo 2, Doyle 3, Iroha 2, Dayak 3, Baicher 4, Rodas 2, Lewis 1, Martin 1, Holocher 1, Draguice-vich 2. **Total 21.**

Goalkeeper	G	GS	MIN	SH	SV	C/P	GA	GAA	PG	PA	SG	SA	W	L	SO
Tom Liner	20	20	1712	119	75	63	33	1.73	1	2	18	35	7	12	4
Dave Salzwedel	14	12	1168	80	53	51	17	1.31	2	2	9	21	8	5	3
TOTALS	32	32	2880	199	128	1153	50	1.56	3	4	27	56	15	17	7

Home Attendance (MLS Games Only):275,712 Home Average (MLS Games Only): 17,232

1997 CLASH MLS STATISTICS

Player	GP	GS	MIN	G	A	PTS	SH	SOG	GW	FC	FS	OF	CK	C	E
Ronald Cerritos	22	22	1847	12	10	34	40	21	2	15	28	34	5	0	0
Lawrence Lozzano	29	23	2096	10	10	30	65	36	3	39	58	40	0	2	0
Jeff Baicher	32	20	2031	10	2	22	74	36	1	37	54	19	24	4	0
Eric Wynalda	14	9	923	5	11	21	28	14	1	8	19	10	29	2	0
Eddie Lewis	29	26	2233	2	13	17	35	21	0	37	41	17	60	0	1
Shawn Medved	31	15	1591	4	4	12	30	15	0	18	25	3	2	0	1
Christopher Sullivan	24	8	1017	2	6	10	17	8	1	16	19	1	3	0	0
Dominic Kinnear	28	24	1939	2	4	8	17	6	0	39	39	1	21	1	0
Troy Dayak	21	21	1817	3	2	8	18	9	0	28	15	2	0	3	0
Istvan Urbanyi	23	19	1555	1	3	5	22	9	0	28	25	0	17	3	1
John Doyle	27	27	2376	2	1	5	21	12	- 1	51	25	1	1	8	0
Michael Emenalo	27	26	2283	1	2	4	10	4	0	43	25	2	0	8	0
Tim Martin	28	28	2422	0	3	3	7	2	0	25	20	2	0	2	0
Arnold Cruz	20	18	1608	0	2	2	15	6	0	13	22	0	0	3	1
With DC United	5	5	450	0	1	1	2	1	0	3	6	0	0	0	0
Totals	25	23	2058	0	3	3	17	7	0	16	28	0	0	3	1
Zico	7	3	257	1	1	3	4	3	0	2	14	3	6	0	0
Dave Salzwedel	20	18	1679	0	1	1	0	0	0	1	3	0	0	1	0
Oscar Draguicevich	13	10	890	0	1	1	6	0	0	18	12	0	0	3	0
Daniel Guzman	3	3	219	0	1	1	0	0	0	3	4	9	0	0	0
David Kramer	12	12	1021	0	0	0	0	0	0	0	0	0	0	0	0
With Los Angeles	9	9	810	0	0	0	0	0	0	0	4	0	0	0	0
Totals	21	21	1831	0	0	0	0	0	0	0	4	0	0	0	0
Ramiro Corrales	14	11	1033	0	0	0	10	4	0	21	13	0	2	2	0
Ben Iroha	4	3	287	0	0	0	3	0	0	11	0	0	2	0	0
Tom Liner	2	2	180	0	0	0	0	0	0	0	0	0	0	0	0
Curt Onalfo	6	3	179	0	0	0	0	0	0	5	1	0	0	1	0
Tayt Ianni	1	1	45	0	0	0	0	0	0	0	0	0	0	0	0
Esmundo Rodriguez	1	0	5	0	0	0	0	0	0	0	0	0	0	0	0
TOTALS	32	32	2880	55	77	187	421	206	9	458	462	144	172	43	4

Penalty Kicks: Wynalda 2/2, Baicher 0/1. Totals 2/3.

Shootout Goals: Medved 4/6, Baicher 4/8, Wynalda 2/2, Kinnear 2/3, Lewis 2/4, Lozzano 2/6, Salzwedel 1/1, Corrales 1/3, Sullivan 1/4, Urbanyi 1/4, Dayak 0/1, Cruz 0/1, Zico 0/1, Cerritos 0/2, Doyle 0/2, Draguicevich 0/2, Iroha 0/2. Totals 20/52.

Blocks: Dayak 3, Doyle 3, Martin 3, Cruz 3, Lewis 2, Lozzano 1. Total 15.

Goalkeeper	G	GS	MIN SH	SV	C/P	GAGAA	PG	PA	SG	SA	W	L	SO
David Kramer	12	12	1021 68	45	50	20 1.76	1	2	5	14	5	7	1
With Los Angeles	9	9	810 55	39	30	13 1.44	2	2	11	16	2	7	2
Totals	21	21	1831 123	84	80	33 1.62	3	4	16	30	7	14	3
Dave Salzwedel	20	18	1679 118	72	54	35 1.88	1	3	17	34	7	11	2
Tom Liner	2	2	180 19	14	8	4 2.00	1	1	3	4	0	2	0
TOTALS	32	32	2880 205	131	112	59 1.84	5	8	25	52	12	20	3

Home Attendance (MLS Games Only): 217,546 Home Average (MLS Games Only): 13,597

CLASH ALL-TIME ROSTER

(Players who have appeared in at least one MLS game)

A	I M
Amaya, Rafael (D)	Martin, Tim (D)
	Medved, Shawn (M
B	Mella, Victor (F/M)
Baicher, Jeff (F/M)	Montoya, Alberto (M)
Barrett, Wade (D/M)	(
Bravo, Paul (F/M)	0
Butler, Altimont (M	Onalfo, Curt (D)
	The second of th
C	R
Cerritos, Ronald (F/M)	Rodas, Jorge (M)
Cloutier, Braeden (M	Rodriguez, Esmundo (M)1997-98
Corrales, Ramiro (D/M)	
Cruz, Arnold (D	S
	Salzwedel, Dave (G)
D	Sebapole, Brian (F)
Dayak, Troy (D	Sullivan, Christopher (M/F)1997
Doyle, John (D) 1996-98	
Draguicevich, Oscar (D) 1996-98	U
	Urbanyi, Istvan (M)
E	Uribe, Francisco (F)
Emenalo, Michael (M/D)	V
Espinoza, Missael (F/M) 1996	Vasquez, Martin (M)
F	W
Figueroa, Vicente (D 1998	Weaver, Tim (D)
and at a face of the first of the state of t	Wynalda, Eric (F)1996-98
G	
Gough, Richard (D)	Z
Gutierrez, Henry (M)	Zico (Milton Antonio Nunes) (M)
Guzman, Daniel (F)	
н	
Henderson, Ryshiem (F)	
Holocher, Paul (M)	est it am to be made or of the substitutional
I	
Ianni, Tayt (D/M)	
Iroha, Ben (M/D)	
, (-4-)	Market and the American State of the Control of the
K	
Karapetyan, Harut (F)	
Kinnear, Dominic (M)	
Kirk, Andy (G	
Kramer, David (G)1997-98	
L	
Lewis, Eddie (M/D)	
Liner, Tom (G)1996-97	
Lozzano, Lawrence (F) 1997-98	

CLASH CLUB RECORDS

TEA	AM RECORDS	Most Cautions
Single Season		(most recently 4/25/98 at MET)
		Most Ejections
		Most Penalty Kicks
		(most recently 7/25/98 at Kansas City)
		Fewest Shots 4, 3 times (most recently 5/22/97 at DC)
		Fewest Shots on Goal
		(most recently 8/15/98 at Chicago)
		Fewest Fouls
	3 (1997)	
	3, three times (1996, 97, 98)	Most Goals, Opponent
	6, twice (1996, 1997)	(6/11/98 at CHI, 9/5/98 at KC)
		Most Assists, Opponent 8 (6/11/98 at Chicago)
Longest Winning Streak	3, 3 times	Most Shots, Opponent
(6/16-30/96, 8/3-17/9	7, 5/9-23/98)	(most recently 6/21/97 at TB)
Longest Losing Streak .		Most Shots on Goal, Opponent
		Most Offsides, Opponent
Most Goals		(7/4/97 at COL, 8/15/98 at CHI)
		Most Corner Kicks, Opponent 13 (7/28/96 at MetroStars)
		Most Fouls, Opponent
		Most Cautions, Opponent
		Most Ejections, Opponent
		(7/13/97 vs. TB, 4/25/98 at MET)
	515 (1996)	Most Penalty Kicks, Opponent
		(most recently 8/9/98 vs. MET)
		Fewest Shots, Opponent
Most reliaity Kicks		(4/6/96 vs. DC, 8/23/96 vs. DAL)
Favort Coals		Fewest Shots on Goal, Opponent
		(8/23/96 vs. DAL, 9/27/98 vs. KC)
		Fewest Fouls, Opponent
		(4/26/97 at DC, 9/5/98 at KC)
		Most Goals, Both Teams
		(most recently 6/11/98 at CHI, 2-5)
Fewest Cautions		Most Shots, Both Teams
Fewest Ejections		I STATE OF THE STA
Fewest Penalty Kicks		Largest Margin of Victory 5 (8/11/96 vs NE 6-1)
		Largest Margin of Defeat
		(0/3/98 VS. DC 0-4, 9/3/98 at RC 1-3)
		Largest Home Attendance 31,728 (4/12/96 vs.LA, 1-2)
	ponents	Largest Road Attendance
		Smallest Home Attendance 7,955 (9/11/97 vs. DAL, 0-1)
	onents	Smallest Road Attendance 5,880 (9/3/98 at TB, 1-2)
	s50 (1996)	(7,0,000 (7,0,000) (7,0,000 (7,0,000 (7,0,000 (7,0,000 (7,0,000 (7,0,000 (7,0,000) (7,0,000 (7,0,000 (7,0,0)0) (7,0,000 (7,0,0)0 (7,0,000 (7,0,0)0) (7,0,000 (7,0,0)0
	5	Single Half
	Opponents	Most Goals
	pponents	Most Assists
rewest renalty Kicks, O	pponents 4, twice (1990, 98)	Most Shots
Largest Home Attendance	e	Most Shots on Goal10 (6/28/97 vs. Dallas, 2nd)
	2	Most Offsides
	ice	Most Corner Kicks
	ce	Most Fouls
Simmost Hour Patient		Most Cautions
Single Game		Most Ejections .1, 10 times (most recently 6/3/98 vs. DC, 2nd)
Most Goals	6 (8/11/96 vs. New England)	Most Penalty Kicks .1, 9 times (most recently 7/25/98 vs KC, 1st)
	ce (8/11/96 vs. NE; 6/15/97 vs. KC)	Fewest Shots
		Fewest Fouls2, twice (most recently 8/9/97 vs. CLB, 1st)
		Most Cools Opponent 2 10 th of the day of 0/5/00 TG 2 D
		Most Goals, Opponent 3, 10 times (most recently 9/5/98 at KC, 2nd)
	13, twice	Most Assists, Opponent
(7/25/98 vs. KC, 8/29		(6/11/98 at CHI, 2nd; 9/3/98 at KC, 2nd) Most Shots, Opponent 14 (7/24/96 vs. Metro Stars, 1st)
Most Fouls		Most Shots, Opponent 14 (7/24/96 vs, MetroStars, 1st)

Most Shots on Goal, Opponent 9 (6/5/96 at DC, 1st)	Most Penalty-Kick Attempts Faced .5, Dave Salzwedel (96-97),
Most Offsides, Opponent 6, twice (7/4/97 at COL, 1st;	David Kramer (97-98)
8/154/98 at CHI, 1st)	Most Shootout Goals Allowed .26, Dave Salzwedel (1996-97) Most Shootout Attempts Faced52, Dave Salzwedel (1996-97)
Most Corner Kicks, Opponent 9 (7/28/96 at MetroStars, 1st)	Most Shootout Attempts Paced52, Dave Saizweet (1949)
Most Fouls, Opponent	Most Consecutive Shutouts 3, David Kramer (1998)
Most Ejections, Opponent	Most Consecutive Shutout Minutes .341, David Kramer (1998)
(7/13/97 vs. TB, 1st; 4/25/98 at MET, 2nd)	Wost Consecutive Situation Financial Consecutive Situation (Consecutive Situation Consecutive Situation Consec
Most Penalty Kicks, Opponent	Single Season
(most recently 8/9/98 vs. MET, 1st)	Most Games Played .32, Tim Martin (96), Jeff Baicher (97),
Fewest Shots, Opponent	Eddie Lewis (98)
(most recently 3/28/98 vs. COL, 2nd)	Most Games Started .32, Tim Martin (96); Eddie Lewis (98)
Fewest Shots on Goal, Opponent0, 9 times	Most Minutes Played2,871, Tim Martin (1996)
(most recently 9/5/98 at KC, 2nd)	
Fewest Fouls, Opponent	Most Goals 13, Paul Bravo (96); Ronald Cerritos (98)
(most recently 9/5/98 at KC, 2nd)	Most Assists 13, Eric Wynalda (96), Eddie Lewis (97)
	Most Points
Most Goals, Both Teams	07 P 11 C 1 (1008)
(most recently 6/11/98 at Chi, 2-5)	Most Shots
	Most Shots on Goal
	Most Game-Winning Goals 5, Ronald Cerritos (1998)
INDIVIDUAL RECORDS	Most Game-Winning Assists 3, B. Iroha (96), L. Lozzano (97),
Career	E. Lewis (97) Most Penalty-Kick Goals 2, Eric Wynalda (1996, 97)
Most Games Played	Most Penalty-Kick Attempts 2, Eric Wynalda (96,
Most Games Started	Ronald Cerritos (98)
Most Minutes Played 7,459, John Doyle (1996-98)	Most Shootout Goals5, Eric Wynalda (96), Eddie Lewis (98)
	Most Shootout Attempts 10, Eric Wynalda (96), Ben Iroha (96)
Most Goals	Most Blocks 4, Jeff Baicher (96), John Doyle (98)
Most Assists	Most Fouls
Most Points	Most Fouls Suffered
456 F. W. 11 (1006 00)	Most Offsides
Most Shots	Most Corner Kicks
Most Shots on Goal83, Eric Wynalda (1996-98)	Most Cautions
Most Game-Winning Goals 7, Ronald Cerritos (1997-98) Most Game-Winning Assists 4, Eric Wynalda (96-98),	Most Ejections
Ronald Cerritos (97-98)	Single-Season Goalkeeping
Most Penalty-Kick Goals 5, Eric Wynalda (1996-98)	Most Games Played24, David Kramer (1998)
Most Penalty-Kick Attempts 5, Eric Wynalda (1996-98)	Most Games Started
Most Shootout Goals 10, Eric Wynalda (1996-98)	Most Minutes Played 2,125, David Kramer (1998)
Most Shootout Attempts 19, Eric Wynalda (96-98)	Most Victories
Most Blocks	Most Losses
Most Fouls	Most Shutouts 5, David Kramer (1998)
Most Fouls Suffered140, Jeff Baicher (1996-98)	(AS) Manager Asset of the Control of
Most Offsides	Most Shots on Goal Faced 132, David Kramer (1998)
Most Corner Kicks204, Eric Wynalda (1996-98)	Most Saves
Most Cautions	Most Catches/Punches
Most Ejections 2, Eddie Lewis (1996-97)	Most Goals Allowed
Most Consequeive Comes w/Goal 5 Royald Cerritos (1997)	Lowest Goals-Against Average 1.31, Dave Salzwedel (1996)
Most Consecutive Games w/Goal , Ronald Cerritos (1997) Most Consecutive Games w/Assist 4, Eric Wynalda (1996)	Most Penalty-Kick Goals Allowed2, D. Salzwedel (1996) D. Kramer (1998)
Most Consecutive Games w/Point	Most Penalty-Kick Attempts Faced .3, D. Salzwedel (1997),
Wost Consecutive Games with other 1111, rounts consecutive	D. Kramer (1998)
Career Goalkeeping	Most Shootout Goals Allowed 19, David Kramer (1998)
Most Games Played	Most Shootout Attempts Faced37, David Kramer (1998)
Most Games Started	
Most Minutes Played 3,146, David Kramer (1997-98)	Single Game
Most Victories 15, Dave Salzwedel (96-97), David Kramer (97-98)	Most Goals2, Jeff Baicher, 3 times (most recently 8/17/97 at LA)
Most Losses	2, Eric Wynalda, 3 times (most recently 3/29/97 at KC);
Most Shutouts	2, Paul Bravo, 3 times (most recently 7/20/96 at CLB);
Most Shots on Goal Faced 198, Dave Salzwedel (1996-97)	2, Missael Espinoza, twice (8/11/96 vs. NE, 9/8/96 vs.
Most Saves	COL); 2, Ronald Cerritos, twice (6/15/97 at KC, 5/16/98
Most Catches/Punches 116, David Kramer (1997-98)	vs. MIA); 2, Troy Dayak (8/11/96 vs. New England); 2
Most Goals Allowed59, David Kramer (1997-98)	Lawrence Lozzano (8/3/97 at New England); 2, Eddie
Lowest Goals-Against Average 1.64, Dave Salzwedel (1996-97)	Lewis (4/25/98 at MET); 2, Oscar Draguicevich (9/13/98
Most Penalty-Kick Goals Allowed .3, Dave Salzwedel (96-97),	at Dallas)

David Kramer (97-98)



Most Assists .3, Ronald Cerritos, twice (8/9/98 at MET, 9/13/98 at DAL) 3, Eric Wynalda (6/15/97 at Kansas City)

Most Points 6, Eric Wynalda (6/15/97 at Kansas City)
Most Shots . 6, Eric Wynalda, 4 times (most recently 9/3/98 at TB);
6, Jorge Rodas (9/21/96 at Kansas City); 6, Eddie Lewis
(7/13/97 vs. Tampa Bay); 6, Lawrence Lozzano (9/6/97
vs. MetroStars); 6, Ronald Cerritos (5/9/98 at Colorado)

Most Shots on Goal.........4, Ronald Cerritos, 4 times (most recently 9/3/98 at TB); 4, Eric Wynalda, 4 times (most recently 8/9/98 vs. MET); 4, Lawrence Lozzano, twice (8/24/97 vs. KC, 9/21/97 vs. LA); 4, Eddie Lewis (7/13/97 vs. Tampa Bay)

Most Fouls 6, Martin Vasquez, twice (5/16/98 vs. MIA, 6/27/98 at LA); 6, Michael Emenalo (9/1/96 vs. Los Angeles)

Fastest Goal From Start of Game :35, Missael Espinoza (8/25/96 vs. Colorado)

Fastest Consecutive Goals 6 minutes, O. Draguicevich (9/13/98 at Dallas, 67', 73')

Most Goals, Opponent 3, Dante Washington (7/18/97 at Dallas); 3, Jose Vasquez (9/21/97at Los Angeles); 3
Stern John (5/30/98 at Columbus); 3, Preki (9/5/98 at Kansas City)

Most Assists, Opponent . . .3, Carlos Valderrama (5/18/96 at Tampa Bay); 3 Cobi Jones (3/21/98 at Los Angeles)

Most Fouls, Opponent 7, Richard Farrer (9/11/96 vs. Dallas) 7, Cle Kooiman (9/18/96 vs. Tampa Bay)

7, Diego Gutierrez (7/29/98 vs. Chicago)

Fastest Goal From Start of Game 2nd minute, Ma Balboa (5/8/96 vs. Colorado)

Fastest Consecutive Goals, Opp. 4 minutes, J. Vasq (9/21/97 vs. LA, 76', 80')

Single-Game Goalkeeping

Most Saves, Half 7, David Kramer, twice (8/3/97 at N 8/17/97 at LA)

Most Catches/Punches .9, Dave Salzwedel (6/23/96 vs. DC United)

Most Goals Allowed . .5, Andy Kirk (9/5/98 at Kansas City) Most Penalty-Kick Goals Allowed .1, 9 times (most recently D. Kramer, 8/9/98 vs. MET)

Most Penalty-Kick Attempts Faced .1, 14 times (most recently D. Kramer, 8/9/98 vs. MET

Most Shootout Goals Allowed8, Tom Liner (4/21/96 vs. KC)
Most Shootout Attempts Faced . .16, Tom Liner (4/21/96 vs. KC)

Most Goals Allowed, Opponent 6, Jim St. Andre, England (8/11/96)

Most Shots on Goal Faced, Opponent 13, Mark Dodd, Dallas (6/28/97)

Most Saves, Opponent 9, Mark Dodd, Dallas (9/11/97) 9, Mike Ammann, Kansas City (7/25/98)

Most Saves, Half, Opponent7, Garth Lagerwey, Da (4/5/98)

CLASH ALL-TIME STATISTICAL LEADERS

(MLS Games Only)

1	LS (2 or more)	Vos	Goals	16	Christopher Sullivan Francisco Uribe		
	Player	Years			Dominic Kinnear		
	Ronald Cerritos			17	Martin Vasquez		
	Eric Wynalda Jeff Baicher			18 19	Wade Barrett		
	Lawrence Lozzano			19	Michael Emenalo		
	Paul Bravo	97-98	12	21	Tim Martin		
	Paul Bravo	96	13	21	Richard Gough		
	Missael Espinoza	96	10		Istvan Urbanyi		
	John Doyle				Jorge Rodas		
	Troy Dayak				Jorge Rodas	90	
•	Eddie Lewis			ADE	PEARANCES (30 or n		
0	Oscar Draguicevich Shawn Medved				Player	Years	App
	Victor Mella			1	Eddie Lewis		
2	Braeden Cloutier			2	John Doyle		
3	Francisco Uribe			3	Tim Martin		
4				4	Jeff Baicher		
	Wade Barrett			5	Troy Dayak		
	Richard Gough	98	2	3	Eric Wynalda		
	Christopher Sullivan			7	Michael Emenalo		
	Dominic Kinnear			8	Ronald Cerritos		
	Altimont Butler	96		8	Shawn Medved		
	rama (a				Oscar Draguicevich		
	ISTS (3 or more)	• 7		10	Lawrence Lozzano	07.09	4.
	Player	Years	Assists	11	Victor Mella		
	Eric Wynalda			12	David Kramer		
!	Ronald Cerritos			14	David Kramer Dave Salzwedel		
	Eddie Lewis			-	Ben Iroha		
	Lawrence Lozzano	97-98		15	Paul Bravo		
	John Doyle	96-98		16			
5	Victor Mella			17	Braeden Cloutier IES STARTED (25 or n		
	Ben Iroha			Rk	Player	Years	G
3	Shawn Medved			1 1 KK	John Doyle		
	Martin Vasquez			2	Tim Martin		
10	Jeff Baicher			3	Eddie Lewis		
10	Troy Dayak Braeden Cloutier			4	Jeff Baicher		
12	Francisco Uribe			5	Michael Emenalo		
				6	Trov Davak		
	Missael Espinoza						
	D. 1 D.	06					
	Paul Bravo			7	Ronald Cerritos		
16	Michael Emenalo	96-97	4	8	Eric Wynalda	96-98	5
	Michael Emenalo Dominic Kinnear	96-97		8 9	Eric Wynalda David Kramer	96-98 97-98	
	Michael Emenalo Dominic Kinnear Tim Martin	96-97		8 9 10	Eric Wynalda David Kramer Oscar Draguicevich	96-98 97-98 96-98	
	Michael Emenalo Dominic Kinnear Tim Martin Brian Sebapole	96-97	433	8 9 10 11	Eric Wynalda David Kramer Oscar Draguicevich Paul Bravo	96-98 97-98 96-98	
	Michael Emenalo Dominic Kinnear Tim Martin Brian Sebapole Zico	96-97	4 3 3 3	8 9 10	Eric Wynalda	96-98 97-98 96-98 96	
	Michael Emenalo Dominic Kinnear Tim Martin Brian Sebapole	96-97	4 3 3 3	8 9 10 11 12	Eric Wynalda	96-98	
18	Michael Emenalo Dominic Kinnear Tim Martin Brian Sebapole Zico Istvan Urbanyi	96-97	4 3 3 3	8 9 10 11 12	Eric Wynalda	96-98	
18 PO:	Michael Emenalo Dominic Kinnear Tim Martin Brian Sebapole Zico Istvan Urbanyi INTS (5 or more)	96-97		8 9 10 11 12	Eric Wynalda	96-9897-9896-989696,9896-9797-9897-98	
PO Rk	Michael Emenalo Dominic Kinnear Tim Martin Brian Sebapole Zico Istvan Urbanyi INTS (5 or more) Player	96-97		8 9 10 11 12 14 15	Eric Wynalda	96-9897-9896-9896,9896-9797-9897-9896-97	
PO Rk	Michael Emenalo Dominic Kinnear Tim Martin Brian Sebapole Zico Istvan Urbanyi INTS (5 or more) Player Ronald Cerritos	96-97		8 9 10 11 12 14 15	Eric Wynalda	96-9897-9896-9896-9896,9896-9797-9897-9896-9796-9796-9796	
18 PO Rk 1	Michael Emenalo Dominic Kinnear Tim Martin Brian Sebapole Zico Istvan Urbanyi INTS (5 or more) Player Ronald Cerritos Eric Wynalda	96-97		8 9 10 11 12 14 15	Eric Wynalda	96-9897-9896-9896-9896,9896-9797-9897-9896-9796-9796-9796	
PO:Rk	Michael Emenalo Dominic Kinnear Tim Martin Brian Sebapole Zico Istvan Urbanyi INTS (5 or more) Player Ronald Cerritos Eric Wynalda Jeff Baicher	96-97		8 9 10 11 12 14 15	Eric Wynalda	96-9896-9896-9896-9796-9797-9897-9896-9796-9796-9796-9796-97969896	
8 PORk	Michael Emenalo Dominic Kinnear Tim Martin Brian Sebapole Zico Istvan Urbanyi INTS (5 or more) Player Ronald Cerritos Eric Wynalda Jeff Baicher Lawrence Lozzano	96-97		8 9 10 11 12 14 15 17 18	Eric Wynalda	96-9896-9896-9896-9797-9897-9897-9897-9896-9796-979696969796969796979698999796989898999899	
18 PO: Rk 1 2 3 4	Michael Emenalo Dominic Kinnear Tim Martin Brian Sebapole Zico Istvan Urbanyi INTS (5 or more) Player Ronald Cerritos Eric Wynalda Jeff Baicher Lawrence Lozzano Paul Bravo	96-97		8 9 10 11 12 14 15 17 18 MIN Rk	Eric Wynalda	96-9897-9896-9896-9896,9896,9797-9897-9897-9897-98999997	
18 PORk 1 1 2 2 3 3 4 5 6	Michael Emenalo Dominic Kinnear Tim Martin Brian Sebapole Zico Istvan Urbanyi INTS (5 or more) Player Ronald Cerritos Eric Wynalda Jeff Baicher Lawrence Lozzano Paul Bravo Eddie Lewis	96-97		8 9 10 11 12 14 15 17 18 MIN Rk 1	Eric Wynalda	96-9896-9896-9896-9796-9797-9897-9899-979969999699899-9899-9899-9899-9899-9899-9899-9899899-9899-9899	
118 PO! Rk 11 22 33 44 55 66 77	Michael Emenalo Dominic Kinnear Tim Martin Brian Sebapole Zico Istvan Urbanyi INTS (5 or more) Player Ronald Cerritos Eric Wynalda Jeff Baicher Lawrence Lozzano Paul Bravo Eddie Lewis Missael Espinoza	96-97		8 9 10 11 12 14 15 17 18 MIN Rk 1 2	Eric Wynalda	96-9896-9896-9896-9797-9897-9897-9896-9799969896-979999999999999999999999	
PO:Rk 11 22 33 44 55 66 77	Michael Emenalo Dominic Kinnear Tim Martin Brian Sebapole Zico Istvan Urbanyi INTS (5 or more) Player Ronald Cerritos Eric Wynalda Jeff Baicher Lawrence Lozzano Paul Bravo Eddie Lewis Missael Espinoza John Doyle	96-97		8 9 10 11 12 14 15 17 18 MIN Rk 1 2 3	Eric Wynalda	96-9896-9896-9896-9896-9796-9796-9796-9796-97969899-9899-9899-9899-9899-9899-9899-9899-9899-9899-9899-98	
PO:Rk 11 22 33 44 55 66 77	Michael Emenalo Dominic Kinnear Tim Martin Brian Sebapole Zico Istvan Urbanyi INTS (5 or more) Player Ronald Cerritos Eric Wynalda Jeff Baicher Lawrence Lozzano Paul Bravo Eddie Lewis Missael Espinoza John Doyle Troy Dayak	96-97		8 9 10 11 12 14 15 17 18 MIN Rk 1 2 3 4	Eric Wynalda	96-9896-9896-9896-9796-9796-9796-979696-979696-979696999699969896-98	
PO:Rk 11 22 33 44 55 66 77 88	Michael Emenalo Dominic Kinnear Tim Martin Brian Sebapole Zico Istvan Urbanyi INTS (5 or more) Player Ronald Cerritos Eric Wynalda Jeff Baicher Lawrence Lozzano Paul Bravo Eddie Lewis Missael Espinoza John Doyle Troy Dayak Victor Mella	96-97		8 9 10 11 12 14 15 17 18 MIN Rk 1 2 3 4 5	Eric Wynalda	96-9896-9896-9896-9796 or more) Years96-98	
PO Rk 1 2 3 4 5 5 6 6 7 8 8 9 11	Michael Emenalo Dominic Kinnear Tim Martin Brian Sebapole Zico Istvan Urbanyi INTS (5 or more) Player Ronald Cerritos Eric Wynalda Jeff Baicher Lawrence Lozzano Paul Bravo Eddie Lewis Missael Espinoza John Doyle Troy Dayak Victor Mella Shawn Medved	96-97		8 9 10 11 12 14 15 17 18 MIN Rk 1 2 3 4 5 6	Eric Wynalda	96-9896-9896-9896-9896-9797-9897-98996-97996998996-9799896-9896-9896-9896-9896-9896-9896-9896-9896-9896-9896-9896-9896-9896-9896-9896-9796-98	
	Michael Emenalo Dominic Kinnear Tim Martin Brian Sebapole Zico Istvan Urbanyi INTS (5 or more) Player Ronald Cerritos Eric Wynalda Jeff Baicher Lawrence Lozzano Paul Bravo Eddie Lewis Missael Espinoza John Doyle Troy Dayak Victor Mella	96-97		8 9 10 11 12 14 15 17 18 MIN Rk 1 2 3 4 5	Eric Wynalda	96-9896-9896-9896-9896-9896-9797-9896-979969896-979969896-98	

9	David Kramer	07 08	2 146	CO	ALKEEPER APPEAR	NCES	
	Oscar Draguicevich				Player	Years	App.
11	Dave Salzwedel			1	David Kramer		
12	Victor Mella			2	David Kramer		
13	Lawrence Lozzano			3	Tom Liner		
14	Paul Bravo			4	Andy Kirk		
15	Shawn Medved			4	Alldy Kirk	90	9
13	Shawii ivicavca			COA	ALKEEPER GAMES S	TARTED	
GAI	ME-WINNING GOALS (2	or more)			Player	Years	GS
	Player	Years	GW	1	David Kramer		
1	Ronald Cerritos			2	Dave Salzwedel		
2	Eric Wynalda			3	Tom Liner		
	Lawrence Lozzano			4	Andy Kirk		
	Paul Bravo				That Ithin		
5	Jeff Baicher			GO	ALKEEPER MINUTES	PLAYED	
	Braeden Cloutier				Player		Min.
	Missael Espinoza			1	David Kramer		
				2	Dave Salzwedel		
SHO	OOTOUT GOALS (2 or 1	more)		3	Tom Liner		
	Player	Years	SG	4	Andy Kirk		
1	Eric Wynalda	96-98	10				
2	Eddie Lewis			GOA	ALKEEPER SAVES		
3	Jeff Baicher	96-98	6	Rk	Player	Years	S
4	Shawn Medved	97-98	5	1	David Kramer	97-98	127
	Victor Mella	96,98	5	2	Dave Salzwedel		
6	Ben Iroha	96-97	4	3	Tom Liner	96-97	89
7	Ronald Cerritos	97-98	2	4	Andy Kirk	98	34
	Lawrence Lozzano	97-98	2				
	Dominic Kinnear	97	2	GOA	ALS ALLOWED		
	Christopher Sullivan	97	2	Rk	Player	Years	GA
	Missael Espinoza	96	2	1	David Kramer	97-98	59
	Jorge Rodas			2	Dave Salzwedel	96-97	52
	Paul Bravo	96	2	3	Tom Liner	96-97	37
				4	Andy Kirk	98	
	JLS COMMITTED (40						
	Player	Years	C		ALS-AGAINST AVERA		
1	John Doyle				Player	Years	GAA
2	Jeff Baicher		CONTRACTOR OF CONTRACTOR	1	Dave Salzwedel		
3	Michael Emenalo			2	David Kramer		
4	Eddie Lewis			3	Tom Liner		
5	Oscar Draguicevich			4	Andy Kirk	98	2.50
6	Troy Dayak			00	A LUEDDID WILLIA		
7	Ben Iroha				ALKEEPER WINS		
8	Tim Martin				Player	Years	W
10	Eric Wynalda			1	David Kramer		
10	Lawrence Lozzano			2	Dave Salzwedel		
11	Martin Vasquez			3	Tom Liner		
12	Braeden Cloutier			4	Andy Kirk	98	3
13	Shawn Medved			001	L KEEPER L OCCUR		
14	Victor Mella		The second secon		ALKEEPER LOSSES	**	
	Jorge Rodas	96	41		Player	Years	L
CAT	UTIONS (F		r	1	David Kramer		
	UTIONS (5 or more)	**		2	Dave Salzwedel		
	Player	Years	C	3	Tom Liner		
1	Michael Emenalo			4	Andy Kirk	98	5
	John Doyle	96-98		CITY	TOTTE		
2	Oscar Draguicevich				TOUTS	V	OI C
3	Erio Warnelda	90-98		Rk	Player	Years	ShO
3	Eric Wynalda						
3 4 5	Jeff Baicher	96-98		1	David Kramer		
3 4 5 6	Jeff Baicher Jorge Rodas	96-98 96		2	Dave Salzwedel	96-97	5
3 4 5 6 7	Jeff Baicher Jorge Rodas Troy Dayak	96-98 96 96-98		2 3	Dave Salzwedel Tom Liner	96-97 96-97	5
3 4 5 6	Jeff Baicher Jorge Rodas Troy Dayak Martin Vazquez	96-98 96 96-98		2	Dave Salzwedel	96-97 96-97	5
3 4 5 6 7	Jeff Baicher Jorge Rodas Troy Dayak	96-98 96 96-98 98		2 3	Dave Salzwedel Tom Liner	96-97 96-97	5

SEASON-BY-SEASON STATISTICAL LEADERS

(MLS Games Only)

1998

Goals - 1. Ronald Cerritos, 13; 2. Eric Wynalda, 6; 3. Victor Mella, Jeff Baicher, Oscar Draguicevich, Lawrence Lozzano, 4 each.

Assists - 1. Ronald Cerritos, 12; 2. Martin Vasquez, 7; 3. Victor Mella, 6.

Points - 1. Ronald Cerritos, 38; 2. Eric Wybnalda, 17; 3. Victor Mella, 14.

Appearances - 1. Eddie Lewis, 32; 2. Ronald Cerritos, Victor Mella, 31 each.

Games Started - 1. Eddie Lewis, 32; 2. Ronald Cerritos, 30; 3. John Doyle, 27.

Minutes Played - 1. Eddie Lewis, 2,835; 2. Ronald Cerritos, 2,702; 3. John Doyle, 2,431.

Game-Winning Goals - 1. Ronald Cerritos, 5; 2. Braeden Cloutier, 3; 3. Oscar Draguicevich, Lawrence Lozzano, 1 each.

Shootout Goals - 1. Eddie Lewis, 5; 2. Victor Mella, 4; 3. Eric Wynalda, 3.

Fouls Committed - 1. Martin Vasquez, 55; 2. Braeden Cloutier, 53; 3. John Doyle, 46.

Cautions - 1. John Doyle, Martin Vasquez, 6 each; 3. Oscar Draguicevich, 5.

Goalkeepers

Appearances - 1. David Kramer, 24; 2. Andy Kirk, 9.

Games Started - 1. David Kramer, 24; 2. Andy Kirk, 8.

Minutes Played - 1. David Kramer, 2,125; 2. Andy Kirk, 755.

Saves - 1. David Kramer, 82; 2. Andy Kirk, 34.

Goals Allowed - 1. David Kramer 39; Andy Kirk, 21.

Goals-Against Average - 1. David Kramer, 1.65; 2, Andy Kirk, 2.50.

1997

Goals - 1. Ronald Cerritos, 12; 2. Lawrence Lozzano, Jeff Baicher, 10 each.

Assists - 1. Eddie Lewis, 13; 2. Eric Wynalda 11; 3. Ronald Cerritos, Lawrence Lozzano, 10 each.

Points - 1. Ronald Cerritos, 34; 2. Lawrence Lozzano, 30; 3. Jeff Baicher, 22.

Appearances - 1. Jeff Baicher, 32; 2. Shawn Medved, 31; 3. Lawrence Lozzano, Eddie Lewis, 29 each.

Games Started - 1. Tim Martin, 28; 2. John Doyle, 27; 3. Eddie Lewis, Michael Emanalo, 26 each.

Minutes Played - 1. Tim Martin, 2,422; 2. John Doyle, 2,376; 3. Michael Emenalo, 2,283.

Game-Winning Goals - 1. Lawrence Lozzano, 3; 2. Ronald Cerritos, 2; Jeff Baicher, Eric Wynalda, Christopher Sullivan, John Doyle, 1 each.

Shootout Goals - 1. Jeff Baicher, Shawn Medved, 4 each; 3. Lawrence Lozzano, Eric Wynalda, Eddie Lewis, Dominic Kinnear, 2 each.

Fouls Committed - 1. John Doyle, 51; 2. Michael Emenalo, 43; 3. Dominic Kinnear, Lawrence Lozzano, 39 each. Cautions - 1. John Doyle, Michael Emenalo, 8 each; 3. Jeff Baicher.

Goalkeepers

Appearances - 1. Dave Salzwedel, 20; David Kramer, 12.

Games Started - 1. Dave Salzwedel 18; David Kramer, 12.

Minutes Played - 1. Dave Salzwedel 1,679; David Kramer, 1,021.

Saves - 1. Dave Salzwedel 72; David Kramer, 45;

Goals Allowed - 1. Dave Salzwedel, 35; David Kramer, 20.

Goals-Against Average - 1. David Kramer, 1.76; 2. Dave Salzwedel, 1.88.

1996

Goals - 1. Paul Bravo, 13; 2. Eric Wynalda, Missael Espinoza, 10 each.

Assists - 1. Eric Wynalda, 13; 2. Ben Iroha, 8; 3. John Doyle, 6.

Points - 1. Eric Wynalda, 33; 2. Paul Bravo, 31; 3. Missael Espinoza, 25.

Appearances - 1. Tim Martin, 32; 2. Paul Bravo, 31; 3. John Doyle, Jeff Baicher, 30 each.

Games Started - 1. Tim Martin, 32; 2. Paul Bravo, 31; 3. John Doyle, 30.

Minutes Played - 1. Tim Martin, 2,871; 2. Paul Bravo, 2,654; 3. John Doyle, 2,652.

Game-Winning Goals - 1. Paul Bravo, 4; 2. Eric Wynalda, Missael Espinoza, 3 each.

Shootout Goals - 1. Eric Wynlad, a 5; 2. Ben Iroha, 4; 3. Paul Bravo, Missael Espinoza, Jorge Rodas, 2 each.

Fouls Committed - 1. John Doyle, 59; 2. Ben Iroha, 54; Michael Emenalo, 53.

Cautions - 1. Michael Emeanlo, 13; 2. Jorge Rodas, 7; 3. Eric Wynalda, Missael Espinoza, John Doyle, Ben Iroha, 6 each.

Goalkeepers

Appearances - 1. Tom Liner, 20; 2. Dave Salzwedel, 14.

Games Started - 1. Tom Liner 20; 2. Dave Salzwedel, 12.

Minutes Played - 1. Tom Liner, 1,712; 2. Dave Salzwedel, 1,168.

Saves - 1. Tom Liner, 75; 2. Dave Salzwedel, 53.

Goals Allowed - 1. Tom Liner, 33; 2. Dave Salzwedel, 17.

Goals-Against Average - 1. Dave Salzwedel, 1.31; Tom Liner 1.73.

ALL-TIME LINE-UPS

D.C. United, 1-0 G Liner D D Davak D Doyle D Emenalo D Martin M Bravo M Iroha (Lewis, 89) M Mella M Rodas (Holocher, 79) F Wynalda-1 F Baicher

4-6-96

4-14-96

@ Dallas, 0-1(1-2) G Liner D Davak D Doyle D Emenalo D Martin M Bravo M Iroha

M Rodas (Holocher, 57) M Mella

F Wynalda F Baicher (Butler, 81)

4-21-96

Kansas City, 2-3 (7-8) G Liner

D Dayak D Dovle D Emenalo D Martin M Iroha-1 M Mella (Lewis 78)

M Holocher-1

M Rodas F Wynalda

F Bravo (Baicher 69)

4-28-96 @ Los Angeles, 1-2

G Liner D Martin D Dovle D Emenalo D Iroha M Bravo-1 M Holocher (Baicher 73)

M Lewis (Butler 31)

M Rodas F Mella (Corrales 87)

F Wynalda

5-4-96 @ New England, 2-1

G Liner D Dayak D Doyle D Emenalo D Iroha M Martin M Bravo-1

M Butler (Lewis 70) M Mella (Gutierrez 82)

F Wynalda-1 F Baicher

5-8-96 Colorado, 3-1 G Liner D Dayak D Doyle D Emenalo D Corrales

M Martin-1 M Butler (Lewis 74)

M Baicher-1 (Gutierrez 45) M Bravo-1

F Wynalda F Espinoza

5-12-96 Los Angeles, 1-2

G Liner D Dayak D Dovle D Martin

D Iroha (Lewis 18) M Corrales

M Espinoza M Guierrez M Butler (Rodas 46)

F Baicher (Wynalda 60) F Bravo-1

5-18-96 @ Tampa Bay, 2-3 G Liner (Salzwedel 46)

D Dayak D Doyle D Martin D Emenalo

M Iroha (Amaya 77) M Rodas M Gutierrez

F Espinoza F Bravo-2

F Baicher (Lewis 58)

5-26-96 Bayer Leverkusen, 3-4 G Salzwedel

D Emenalo D Doyle D Iroha-1

D Dayak M Lewis (Draguicevich 46) M Rodas-1 (Martin 59)

M Gutierrez (Butler 46) M Baicher

F Espinoza (Amaya 74) F Bravo-1

5-29-96

Kansas City, 2-1 G Salzwedel D Emenalo D Doyle D Dayak D Iroha

M Baicher (Lewis 72) M Martin

M Gutierrez (Rodas 50) F Espinoza F Bravo

F Wynalda-2

6-1-96 Columbus, 3-2 (2-1)

G Salzwedel D Emenalo D Davak D Doyle

M Martin (Butler-1 80) M Baicher

M Iroha

M Gutierrez-1 (Rodas 61) M Espinoza

F Bravo (Draguicevich 71) F Wynalda

6-6-96 @ D.C. United, 1-3

G Liner D Emenalo D Davak D Doyle M Martin M Baicher M Iroha

M Draguicevich (Rodas 25)

M Butler-1

F Espinoza (Amaya 77) F Wynalda (Lewis 62)

6-8-96 @ Dallas, 1-4 G Liner D Emenalo

D Dayak D Doyle D Martin M Corrales (Amaya 59)

M Baicher (Butler 71) M Lewis (Draguicevich 82)

M Rodas F Espinoza-1 F Bravo

6-12-96

UNAM Pumas, 2-1

G Salzwedel D Martin D Davak D Doyle D Draguicevich M Emenalo

M Lewis M Iroha (Corrales 52)

M Espinoza

F Bravo-1 (Brownell 77) F Baicher (Rodas-1 59)

6-16-96

@ MetroStars, 1-0 G Salzwedel

D Martin D Doyle D Dayak

D Draguicevich (Butler 85)

M Iroha M Emenalo M Lewis (Corrales 78) M Espinoza

F Bravo F Baicher-1 (Rodas 57) 6-23-96

D Martin

D.C. United, 2-1 G Salzwedel

D Davak D Doyle D Draguicevich M Emenalo M Iroha

M Lewis (Rodas 57) M Espinoza-1

F Bravo (Gutierrez 76) F Baicher-1

6-30-96

Tampa Bay, 4-0 G Salzwedel D Martin D Davak D Doyle D Draguicevich M Emenalo

M Baicher M Lewis F Espinoza-1

F Bravo-1 (Rodas 75) F Wynalda-2 (Corrales 89)

7-6-96

New England, 1-2 (3-4)

G Salzwedel D Martin D Dayak D Doyle D Draguicevich

M Emenalo M Baicher (Rodas 70) M Lewis (Iroha 58)

F Espinoza F Bravo (Butler 80)

F Wynalda-1

7-17-96 @ Colorado, 2-1 G Salzwedel

D Martin D Iroha (Ianni 88)

D Dayak D Draguicevich M Emenalo

M Baicher (Amaya 71) M Lewis

F Espinoza F Bravo-1(Rodas 52)

F Wynalda

7-20-96

@ Columbus, 4-3 G Salzwedel D Martin

D Doyle-1 D Dayak

D Draguicevich M Baicher M Iroha

M Emenalo F Espinoza F Bravo-2 F Wynalda-1 7-24-96

MetroStars, 0-1 G Salzwedel

D Martin D Davak

D Doyle D Draguicevich

M Emenalo M Baicher (Butler 84)

M Iroha M Rodas (Lewis 46)

F Bravo

F Wynalda

7-28-96 @ MetroStars, 1-4

G Salzwedel

D Martin

D Dayak D Doyle

D Draguicevich (Rodas 72) M Emenalo

M Iroha

M Baicher (Lewis 55) F Espinoza

F Bravo F Wynalda-1 (Butler 87)

7-31-96

@ New England, 0-2

G Salzwedel D Martin D Ianni

D Dayak D Draguicevich

M Baicher M Emenalo M Iroha

F Espinoza F Bravo (Rodas 71)

F Wynalda

8-11-96 New England, 6-1

G Liner D Martin

D Martin
D Dayak-2 (Iroha 72)

D Doyle-1 D Draguicevich

M Bravo M Baicher (Amaya 84)

M Rodas-1 M Lewis F Espinoza-2

F Wynalda

8-15-96

@ Kansas City, 1-4

G Liner
D Martin
D Dayak
D Doyle-1

D Draguicevich (Iroha 55)

M Baicher (Emenalo 52)

M Rodas

M Lewis (Amaya 83)

M Lewis (And M Bravo)
F Espinoza
F Wynalda

8-18-96

@ Columbus, 0-2

G Liner D Martin

D Iroha (Ianni 81) D Doyle

D Draguicevich (Amaya 83) D Baicher (Butler 85)

M Emenalo

M Bravo M Lewis M Rodas

F Espinoza

8-22-96 Dallas, 1-0 (3-2)

G Liner D Martin D Dayak D Doyle

M Emenalo (Butler 87) M Baicher

M Rodas M Lewis (Iroha 38) F Espinoza

F Bravo F Wynalda

8-25-96

Colorado, 1-0

D Martin
D Dayak
D Doyle

D Iroha (Lewis 66)

M Baicher M Emenalo (Corrales 69)

M Rodas F Espinoza-1 F Bravo F Wynalda

9-1-96

Los Angeles, 1-2 (1-3) G Liner (Salzwedel 47)

D Martin
D Dayak

D Dayak
D Doyle
M Lewis (Iroha 60)

M Emenalo M Baicher (Corrales 86)

M Rodas F Espinoza-1 F Bravo

F Bravo F Wynalda

9-8-96

@ Colorado, 3-1 G Liner

G Liner
D Martin
D Ianni
D Doyle

D Doyle
D Draguicevich
M Emenalo

M Iroha (Corrales 79) M Rodas

F Espinoza-2 F Bravo-1 F Wynalda 9-11-96

Dallas, 2-3 (1-3)

G Liner D Martin

D Doyle
D Draguicevich

M Emenalo M Baicher M Iroha-1

M Rodas F Espinoza-1 F Bravo F Wynalda

9-15-96

@ Los Angeles, 2-4

G Liner
D Martin
D Doyle

D Emenalo M Corrales

M Baicher (R. Henderson 38)

M Bravo-1 M Iroha

M Rodas (Lewis 46) F Espinoza F Wynalda-1

9-18-96

Tampa Bay, 1-2 (1-3)

G Liner
D Martin
D Doyle

D Draguicevich M Corrales-1 (Rodas 69) M Baicher (Janni 84)

M Bravo

M Lewis (R. Henderson 69) F Espinoza

F Wynalda

9-21-96

@ Kansas City, 1-0 (2-1)

G Salzwedel D Martin D Doyle

D Draguicevich (R. Henderson 85)

M Emenalo M Ianni M Iroha M Rodas

F Espinoza F Bravo

F Wynalda

Playoff Game 1 9-26-96 Los Angeles, 1-0

G Salzwedel
D Martin

D Doyle
D Draguicevich
M Emenalo
M Ianni-1

M Iroha M Rodas (Baicher 46) M Espinoza (Lewis 70)

F Bravo F Wynalda Playoff Game 2

9-29-96 @ Los Angeles, 0-2

G Salzwedel D Martin D Doyle

D Draguicevich (Baicher 87)

D Ianni M Emenalo

M Rodas (Butler 70) M Iroha (Lewis 59) F Espinoza

F Bravo F Wynalda

Playoff Game 3

10-2-96

@ Los Angeles, 0-2 G Salzwedel

D Martin

D Corrales (Lewis 61) D Doyle

D Doyle
D Ianni (Holocher 72)
M Emenalo

M Rodas M Iroha

M Butler (Baicher 72) F Espinoza F Bravo

10/30/96

@ Sichuan Quan Xing, 3-0 G Resino (Salzwedel 65)

D Martin (Draguicevich 70)
D Doyle
D Kooiman

D Corrales-1 M Bravo-1 (Amaya 66)

M Schuster M Iroha (Lewis 46)

F Baicher-1 F Paz (Ianni 65) F C. Henderson

11/5/96 @ Beijing Gu'on, 0-1

G Resino
D Martin
D Doyle
D Kooiman
D Pittman

M Corrales

M Bravo (Brownell 83) M Schuster

F Baicher F Paz (Amaya 70)

F C. Henderson

3-22-97 MetroStars, 1-0 (4-3)

G Salzwedel
D Doyle
D Dayak
D Draguicey

D Draguicevich M Lewis (Iroha 60)

M Corrales M Onalfo (Medved 60)

M Kinnear F Sullivan F Baicher

F Lozzano

3-29-97

@ Kansas City, 2-3 (3-4)

G Salzwedel

D Doyle

D Dayak

D Draguicevich

M Lewis

M Corrales

M Onalfo (Baicher 46)

M Kinnear (Medved 80)

M Sullivan F Lozzano

F Wynalda-2

4-5-97 @ Dallas, 1-2 G Salzwedel

D Dovle

D Dayak-1

D Martin (Sullivan 46) M Ianni (Lewis 46)

M Emenalo

M Corrales (Baicher 72)

M Medved M Kinnear

F Lozzano

F Wynalda

4-12-97

Los Angeles, 4-1

G Salzwedel D Doyle-1

D Martin

D Davak

D Iroha (Lozzano 77)

M Emenalo M Kinnear-1

M Lewis

M Cerritos-1 F Baicher (Urbanyi-1 63)

F Wynalda

4-19-97

@ Columbus, 1-2 (1-2)

G Salzwedel D Dayak

D Martin

D Doyle

D Emenalo

M Lewis

M Kinnear

M Urbanyi (Medved 68)

M Iroha

F Cerritos F Baicher-1 (Lozzano 78)

4-26-97

@ D.C. United, 3-2 (2-0)

G Salzwedel

D Martin

D Dayak D Corrales

M Medved (Sullivan 46)

M Emenalo

M Urbanyi

M Kannear M Lewis

F Cerritos (Baicher-2 59)

F Lozzano

5-3-97

Columbus, 1-3

G Salzwedel

D Doyle

D Martin D Emenalo

M Iroha

M Lewis (Corrales 46)

M Kinnear

M Sullivan (Lozzano 46)

M Urbanyi

F Biacher (Medved-1 63)

F Wynalda

5-9-97

@ MetroStars, 1-0

G Salzwedel

D Davak

D Doyle (Draguicevich 36)

D Emenalo D Martin

M Urbanyi

M Cerritos (Baicher 63)

M Kinnear (Sullivan 57)

M Lewis

M Medved

F Lozzano-1

5-13-97

Aston Villa, 1-1

G Liner

D Draguicevich

D Dayak

D Martin D Emenalo

M Urbanyi

M Medved-1 (Baicher 72)

M Kinnear M Lewis

F Guzman

F Lozzano

5-16-97

New England, 1-2 (0-3) G Salzwedel

D Martin

D Dayak-1

D Draguicevich

D Emenalo (Cruz 41)

M Urbanyi

M Sullivan (Baicher 46)

M Medved

M Kinnear

F Lozzano

F Guzman (Onalfo 79)

5-18-97 @ Los Angeles, 1-2 (2-3)

G Liner

D Martin

D Dayak (Wynalda 62)

D Onalfo (Cruz 46)

M Emenalo

M Medved

M Urbanyi

M Lewis M Kinnear (Baicher 22)

F Lozzano-1

F Guzman

5-22-97

@ D.C. United, 1-3

G Liner

D Cruz (Sullivan 77)

D Doyle

D Emenalo

D Martin

M Lozzano

M Wynalda-1

M Kinnear

M Urbanyi (Baicher 62) F Cerritos

F Guzman (Guzman

6-1-97

D.C. United, 2-3

G Salzwedel

D Dayak (Medved 46)

D Dovle-1

D Martin (Lewis 46)

D Cruz

M Emenalo

M Urbanyi M Kinnear (Baicher 59)

F Cerritos

F Lozzano-1 F Wynalda

A-League Exhibition

Game 1 6-4-97

@ Seattle Sounders, 0-1

(1-2)

G Liner D Doyle

D Onalfo

D Draguicevich

M Lewis M Medved

M Kinnear

M Cruz (Rullo 84)

M Urbanyi

F Sullivan (Martin 81) F Baicher

6-8-97 Kansas City, 2-3

G Salzwedel

D Dovle D Martin

D Davak

D Emenalo

M Urbanyi M Lewis

M Kinnear

F Baicher (Medved 65)

F Lozzano-1 F Wynalda-1

6-15-97 @ Kansas City, 3-1

G Salzwedel

D Doyle

D Martin

D Dayak D Draguicevich (Medved 46)

M Emenalo M Urbanvi

M Kinnear M Cerritos-2

109

F Lozzano (Sullivan-1 56)

F Wynalda (Baicher 81)

6-21-97

@ Tampa Bay, 1-3

G Salzwedel

D Dovle

D Martin

D Dayak

D Emenalo M Draguicevich (Lewis 64)

M Kinner M Urbanyi

M Sullivan (Baicher 58)

F Lozzano (Medved 68)

F Cerritos-1

6-28-97

Dallas, 3-1 G Salzwedel

D Doyle

D Martin

D Dayak

D Cruz

M Emenalo (Draguicevich 84)

M Urbanyi

M Lewis

M Medved-1 F Baicher (Kinnear-1 86)

F Sullivan (Lozzano-1 69)

7-4-97

@ Colorado, 1-3

G Salzwedel

D Dovle D Martin

D Davak D Cruz

M Kinnear

M Lewis (Draguicevich 76) M Medved

M Urbanyi (Sullivan 66) F Baicher (Lozzano 77)

F Cerritos-1

7-6-97 New England, 3-2

G Salzwedel

D Dovle

D Martin

D Davak-1 D Cruz

M Emenalo

M Lewis

M Kinnear (Sullivan 7) M Urbanyi (Medved 76)

F Baicher-1 Lozzano 63) F Cerritos-1

7-13-97

Tampa Bay, 2-3 (3-5)

G Salzwedel D Doyle

D Martin D Dayak

D Cruz M Kinnear (Medved 69) M Urbanyi (Sullivan 46)

M Emenalo (Onalfo 82) M Lewis-1

F Baicher

F Cerritos-1

7-18-97 @ Dallas, 1-3 G Salzwedel D Dayak D Draguicevich D Martin M Medved (Urbanyi 75) M Emenalo M Kinnear M Lewis F I ozzano F Baicher-1 (Sullivan 75) F Cerritos

7-20-97 @ Tampa Bay, 1-3 G Kramer D Martin (Urbanyi 82) D Cruz D Doyle D Davak M Emenalo

M Medved (Baicher 61) M Lewis M Kinnear (Sullivan 63)

F Cerritos-1 F Lozzano

7-25-97

G Kramer D Doyle D Dayak D Martin D Cruz M Emenalo

Colorado, 1-2

M Medved (Kinnear 84) M Sullivan-1 (Zico 46) M Lewis (Corrales 73) F Baicher

F Cerritos **U.S Open Cup** (Third Round) 7-27-97

@ Central Coast Roadrunners, 5-2 G Kramer D Cruz

D Martin D Doyle D Dayak

M Emenalo M Medved (Kinnear 67) M Zico-1 (Cerritos-1 76) M Lewis (Corrales 58)

F Baicher-1 F Lozzano-2

8-3-97 @ New England, 5-1

G Kramer D Doyle D Cruz D Dayak

D Martin M Emenalo-1

M Kinnear (Medeved 74) M Zico (Baicher-2 7)

M Lewis F Lozzano-2 F Cerritos

8-9-97 Columbus, 2-1 (4-3) G Kramer

D Doyle D Martin D Cruz

D Draguicevich (Rodriguez 85)

M Urbanyi M Kinnear M Lewis

M Sullivan (Medved 69) F Baicher

F Lozzano-1

8-17-97 @ Los Angeles, 3-2 G Kramer

D Doyle D Martin

D Cruz (Corrales 59) D Emenalo

M Kinnear (Wynalda 84) M Lewis M Urbanyi M Cerritos

F Baicher-2 (Medved 65)

F Lozzano-1

U.S. Open Cup (Quarterfinal) 8-20-97 Bay Seals, 1-2 G Kramer D Cruz D Martin D Doyle D Emenalo M Urbanyi

M Kinnear (Sullivan 73) M Corrales (Lewis 66)

M Medved M Cerritos-1 F Lozzano

8-24-97 Kansas City, 2-3 (1-2)

G Kramer D Doyle D Draguicevich

D Cruz D Emenalo M Medved (Zico 79)

M corrales M Lewis (Sullivan 63)

F Baicher-1 F Lozzano

F Cerritos-1

8-29-97

@ MetroStars, 0-3 G Kramer (Salzwedel 76)

D Doyle D Emenalo D Cruz

D Draguicevich M Corrales M Medved

M Lewis (Kinnear 80) F Baicher (Zico 69) F Lozzano (Sullivan 66)

F Cerritos

MetroStars, 4-0 G Kramer D Doyle

D Martin D Emenalo D Cruz

9-6-97

M Corrales

M Lewis (Medved-1 66) M Baicher

M Zico-1 (Urbanyi 78) F Lozzano-1 F Cerritos-1

9-11-97 Dallas, 0-1 G Kramer

D Dovle D Cruz

D Emenalo (Sullivan 83)

D Martin M Corrales M Lewis

M Baicher M Zico (Medved 72) M Kinnear (Wynalda 63)

F Lozzano

9-17-97 @ Colorado, 2-1

G Kramer D Doyle D Martin

D Cruz D Corrales (Wynalda-1 58)

M Urbanyi M Lewis M Medved

F Baicher (Emenalo 76) F Lozzano

F Cerritos-1 (Sullivan 82)

9-21-97 Los Angeles, 2-3 G Kramer

D Doyle D Martin D Cruz

M Lewis-1 (Sullivan 80) M Medved

M Urbanyi (Kinnear 10)

M Corrales

F Raicher F Cerritos-1

F Lozzano (Wynalda 60)

A-League Exhibition Came 2

9-24-97 @ California Jaguars, 3-1 G Kramer (Salzwedel 46) D Cruz (Doyle 46)

D Emenalo (Draguicevich 46) D Martin (Onalfo 46)

M Medved (Rodrigez 46) M Corrales (Cruz 72)

M Kinnear M Lewis (Figueroa 24,

Medved 72) M Baicher-1 (Zico 46) F Wynalda-1

F Cerritos-1 (Lozzano 67)

0 28 07

Colorado, 1-3 G Kramer (Salzwedel 46)

D Emenalo D Martin

D Cruz D Draguicevich (Onalfo 83) M Lewis (Zico 65)

M Corrales M Medved-1

M Baicher F Cerritos (Sullivan 23) F Wynalda

International Game 2

11-7-97 Atlas, 1-1 G Kramer

D Martin D Emenalo

D Draguicevich (C.J. Brown 46)

D Vanney

M Urbanyi (Johnson 61) M Sullivan (Farias 46) M Medved (Rodriguez 83) M Lewis

F Baicher

F Welton-1 (Baena 72)

3-21-98 @ Los Angeles, 3-4 (1-3)

G Kramer D Weaver D Doyle

D Martin (Martin 90) D Medved (Cloutier 60)

M Vasquez M Montoya (Mella-1 60)

M Lewis

M Cerritos F Wynalda-1 F Lozzano-1

> 3-28-98 Colorado, 2-3 (4-2)

G Kramer D Martin (Barrett 76) D Figueroa

D Doyle D Cloutier

M Lewis M Mella

M Vasquez (Medved 75) M Baicher (Lozzano-1 65)

F Cerritos F Wynalda-1pk

4-5-98

Dallas, 2-3 (2-3) G Kramer D Weaver

D Martin (Barrett 39)

D Doyle D Figueroa M Lewis

M Vasquez M Cloutier (Mella-1 70)

F Wynalda-1 F Lozzano (Baicher 82)

F Cerritos

4-11-98

Chicago, 1-0

G Kramer D Doyle

D Weaver

D Barrett

D Vasquez (Figueroa 57)

M Medved

M Cloutier (Draguicevich 74)

M Lewis M Mella

F Cerritos-1

F Baicher (Rodriguez 79)

4-18-98

@ Dallas, 2-1 G Kramer

D Doyle

D Weaver

D Barrett

D Vasquez M Cloutier

M Lewis

M Medved (Figueroa 66)

M Baicher (Lozzano-1 66)

F Mella-1

F Cerritos

4-25-98

MetroStars, 3-4

G Kramer

D Weaver D Doyle

D Barrett

M Vasquez

M Medved

M Cloutier (Lozzano 84)

M Lewis-2

M Mella (Sebapole 75)

F Baicher (Figueroa 59)

F Cerritos-1

4-29-98

@ D.C. United, 1-3

G Kramer

D Weaver

D Martin

D Draguicevich

M Cloutier (Medved 63) M Figueroa (Baicher 69)

M Vasquez

M Mella (Sebapole 80)

M Lewis

F Lozzano-1

F Cerritos

5-3-98

New England, 1-3

G Kirk

D Martin

D Weaver

D Draguicevich

D Barrett-1

M Vasquez (Rodriguez 71)

M Lewis

M Mella

M Figueroa (Cloutier 59)

F Lozzano (Baicher 67)

F Cerritos

5-5-98

Exhibition Game One @ Portland

vs. Chivas, 1-1 G Kirk (Kramer 46)

D Weaver

D Draguicevich

D Martin (Parry 58)

D Barrett

M Figueroa (Rodriguez 55)

M Cloutier

M Mella M Lewis

F Cerritos-1 (Sebapole 55)

F Baicher (Lozzano 58)

@ Colorado, 3-2

G Kirk

D Martin

D Draguicevich

D Weaver

D Barrett (Doyle 89)

M Vasquez M Lewis-1

M Mella

M Cloutier (Figueroa 79)

F Cerritos-1

F Baicher-1 (Sebapole 65)

5-16-98

Miami, 2-0

G Kirk

D Barrett

D Martin

D Doyle

D Weaver

M Vasquez

M Cloutier (Figueroa 60)

M Lewis

M Mella

F Baicher (Lozzano 73)

F Cerritos-2 (one by pk)

5-23-98

@ Kansas City, 1-0

G Kirk

D Doyle

D Gough

D Martin

D Weaver

M Lewis

M Vasquez (Cloutier 84)

M Barrett (Figueroa 66)

M Mella

F Baicher (Sebapole 61)

F Cerritos-1

Exhibition Game Two @ Central Coast

Roadrunners, 2-0

G Kirk (Kramer 46) D Barrett-1 (Oetman 46)

D Doyle (Parry 46)

D Draguicevich-1

D Martin (Davini 46) M Figueroa

M Vasquez (Cloutier 46) M Mella (Rodriguez 30)

M Lewis (Cairel 46)

F Sebapole (Gomez 46) F Cerritos (Harty46)

5-30-98

@ Columbus, 1-4

G Kirk

D Martin D Doyle

D Gough D Weaver

M Lewis

M Cloutier (Figueroa 63)

M Vasquez M Mella

F Baicher-1 (Lozzano 67)

F Cerritos

6-3-98

D.C. United, 0-4

G Kirk D Weaver

D Gough

D Doyle

D Barrett (Cloutier 53)

M Vasquez

M Lewis

M Mella (Sebapole 73)

M Figueroa

F Baicher (Lozzano 64) F Cerritos

6-6-98

@ Colorado, 0-2

G Kramer

D Doyle

D Martin D Gough

M Lewis

M Mella (Medved 87) M Cloutier

M Vasquez

M Barrett

F Lozzano (Sebapole 63) F Baicher (Rodriguez 69)

6-11-98 @ Chicago, 2-5

G Kramer (Kirk 55)

D Martin D Draguicevich

D Gough

D Barrett

M Cloutier (Uribe-1 56)

M Medved M Figueroa (Vasquez 68)

M Lewis

F Cerritos-1 F Lozzano

6-14-98 @ Vancouver 86ers, 3-1

G Kramer (Kirk 46)

D Doyle D Draguicevich

D Vasquez-1 D Barrett

M Mella

M Medved-1 M Lewis (Cloutier 84) M Cerritos (Figueroa 84)

F Lozzano-1 (Sebapole 46) F Uribe

6-27-98

Los Angeles, 1-2

G Kramer

D Martin

D Dovle

D Gough-1 M Barrett (Baicher 88)

M Lewis

M Vasquez

M Figueroa

M Cerritos

F Uribe (Mella 75)

F Wynalda

A-League Exh. 2

6/30/98 @ S.F. Bay Seals

G Kramer (Kirk 46)

D Martin D Doyle (Rodriguez 46)

D Draguicevich D Figueroa

M Barrett

M Vasquez (Cloutier 46)

M Cerritos-1 (Mella-1 46) M Lewis (Baicher 46)

F Wynalda-1 (Sebapole 46) F Uribe (Lozzano 46)

7-3-98

Columbus, 2-1 (4-2)

G Kramer

D Doyle

D Gough

D Martin (Cloutier 60)

M Vasquez (Mella 60)

M Barrett M Figueroa

M Lewis

M Cerritos-1 F Uribe (Sebapole 70)

F Wynalda

U.S. Open Cup

(Third Round)

7/7/98 @ El Paso, 2-0

G Kramer=20

D Martin (Cloutier 69)

D Doyle-2

D Draguicevich

D Figueroa M Barrett

M Vasquez

M Cerritos M Lewis (Mella 59) F Baicher (Sebapole 76)

F Wynalda

Exhibition Game Three

7-10-98 Atletico Morelia, 2-3

G Kramer (Kirk 46) D Doyle (Martin 60)

D Draguicevich

D Figueroa M Vasquez (Weaver 47, Lewis 75)

M Cloutier

M Mella-1pk M Cerritos (Rodriguez 46)

M Barrett F Baicher (Sebapole 46)

F Wynalda-1pk (Lozzano 46)

7-15-98

@ Miami, 2-3 (2-3)

G Kramer D Dovle D Gough-1

D Figueroa M Barrett

M Cerritos (Sebapole 69)

M Vasquez (Martin 59) M Cloutier M Lewis (Mella 46)

F Baicher-1 F Wynalda

7-18-98

Tampa Bay, 0-1 G Kramer D Martin

D Dovle D Gough

D Figueroa (Sebapole 64)

M Baicher

M Cloutier (Medved 82)

M Mella M Lewis F Wynalda F Uribe (Cerritos 67)

7-22-08

@ Chicago, 1-2 (4-3)

G Kramer D Doyle D Draguicevich

D Figueroa (Sebapole 77)

D Gough

M Cloutier (Cerritos 69)

M Lewis M Medved

F Baicher-1 (Rodriguez 97)

F Wynalda

7-25-98 Kansas City, 2-1 (3-0)

G Kramer D Doyle D Gough

D Draguicevich (Dayak 86)

M Cloutier

M Baicher (Sebapole 79) M Medved M Mella

M Lewis F Wynalda-1 F Cerritos

7-29-98 Chicago, 3-0

G Kramer D Doyle D Gough

D Draguicevich (Dayak)

M Cloutier-1

M Baicher-1 (Barrett 75)

M Medved M Mella M Lewis F Cerritos-1 F Wynalda

8-5-98 @ New England, 0-3

G Kramer D Gough D Draguicevich

D Dayak (Uribe 73) M Lewis

M Cloutier M Medved (Vasquez 72)

M Mella M Cerritos

F Baicher (Barrett 46)

F Wynalda

8-9-98

MetroStarts, 5-1 G Kramer

D Doyle-1 D Gough (Draguicevich-1 34)

D Davak

M Cloutier-1 (Karapetyan 80) M Medved (Vasquez 67)

M Mella-1 M Lewis M Barrett F Wynalda-1

F Cerritos 8-15-98

@ Chicago, 1-2 G Kramer D Davak

D Martin D Doyle M Lewis

M Vasquez M Mella (Karapetyan 70) M Medved (Figueroa 80)

M Barrett F Cerritos-1 F Wynalda

8-22-98

Dallas, 2-1 (2-0)

G Kramer D Doyle D Dayak

D Martin

M Cloutier (Uribe 80) M Medved M Mella M Lewis

M Barrett F Wynalda F Cerritos-1

8-29-98 Colorado, 1-3

G Kramer D Dayak (Vasquez 53)

D Doyle D Lewis D Martin

M Mella (Figueroa 73) M Medved (Uribe 53)

M Cloutier M Barrett F Cerritos-1 F Wynalda

9-3-98 @ Tampa Bay, 1-2

G Kirk D Doyle D Gough

D Dayak M Cloutier (Medeved 77)

M Vasquez

M Cerritos-1 M Lewis

M Barrett (Mella 45) F Uribe (Sebapole 70)

F Wynalda

9-5-98

@ Kansas City, 1-5 G Kirk

D Dovle D Gough (Martin 46)

D Davak

D Lewis

M Vasquez (Vasquez 46) M Cloutier

M Mella M Cerritos-1 F Uribe

F Wynalda (Sebapole 74)

9-13-98

@ Dallas, 3-1

G Kramer D Martin D Doyle D Gough

D Lewis M Cloutier (Draguicevich-2 65)

M Vasquez (Medved 87) M Mella M Barrett-1 F Uribe (Dayak 89)

F Cerritos 9-16-98

Los Angeles, 0-1 (3-4)

G Kramer

D Martin (Draguicevich 69)

D Doyle D Gough M Vasquez M Mella

M Cloutier (Karapetyan 74)

M Barrett M Lewis F Cerritos F Uribe

9-20-98

@ Los Angeles, 1-0

G Kramer D Doyle D Gough D Martin M Mella M Barrett

M Cloutier (Draguicevich

64) M Lewis

M Vasquez F Cerritos-1

F Karapetyan (Figueroa 72)

9-27-98

Kansas City, 2-0

G Kramer D Doyle D Gough D Martin

M Vasquez M Cloutier-1 (Draguicevich-1 65)

M Mella (Dayak 86) M Barrett

M Lewis F Uribe (Karapetyan 85) F Cerritos

11-18-98

Deportivo Toluca, 0-2 G Kramer (Cannon 61)

D Cullen D Doyle D Petke (Conrad 71)

D Lewis

M Barrett (Martinez 71) M Cloutier M Mella M Mathis F Jones F Wynalda





Douglas G. Logan Commissioner/ President/CEO

MAJOR LEAGUE SOCCER

110 East 42nd Street, 10th Floor New York, NY 10017 Phone: (212) 450-1200 Fax: (212) 450-1300 www.MLSNET.com



COMMISSIONER'S OFFICE
Senior Vice President, Asian Marketing
Vice President, Administration
Administrative Assistant
Office Assistant
Office Clerk
FINANCE
Vice President, FinanceJohn Giraldo
Assistant Controller
Director, Payroll & Tax
Manager, Accounts Receivables
Internal Auditor
Coordinator, Senior Accounts Payable
LEGAL AND BUSINESS AFFAIRS
Executive Vice President, Business Affairs & Chief Legal OfficerJohn Ertmann
Vice President, LegalJoAnn Laurentino
Legal Counsel
Legal Counsel
Administrative Assistant
HUMAN RESOURCES
Director, Human Resources
Administrative Assistant, Human Resources/Legal
MADEEDWING
MARKETING Chief Marketing Officer
Senior Vice President, Marketing & Broadcast Sales
Vice President, Corporate Marketing
Vice President, Corporate Marketing
Vice President, Consumer Products
Senior Director, Promotions/Special Events
Director, Marketing/Creative Services
Director, Broadcast Development
Director, Sports Specialty
Director, Partnership Marketing
Director, Broadcast Sales
Director, Business Development
Director, Special Events
Manager, Marketing Services
Manager, Creative Services/Designer

Manager, Corporate Communications .Catherine Philbin Manager, Marketing Services .Julie Rosenstein	
Manager, Business Development	
Manager, Promotions/Special Events	
Coordinator, Marketing/Broadcast Sales	
Coordinator, Corporate Marketing	
Coordinator, Licensing	
Executive Assistant	
Chief Photographer	
Since a second s	
BROADCASTING	
Director, Broadcasting	
Coordinator, BroadcastingJim Ivie	
OPERATIONS & PLAYER PROGRAMS	
Executive Vice President, Player Operations	
Vice President, Player Personnel	
Vice President, Game Operations Joe Machnik	
Manager, International Players	
Manager, OperationsBill Ordower	
Manager, Operations	
Coordinator, Game Operations	
Operations Coordinator	
Operations Consultant	
General Manager, U.S. Pro-40 Select	
Head Coach, U.S. Pro-40 Select	
COMMUNICATIONS	
Vice President, Communications	
Manager, Soccer Information	
Coordinator, Communications	
Senior Media Communications/ConsultantBarry Lorge	
TECHNOLOGY	
Manager MI CNET and	

TECHNOLOGI	
Manager, MLSNET.com	Jeff Diecks
Systems Administrative Manager .	Fred Noel

MAJOR LEAGUE SOCCER'S MISSION STATEMENT

To create a profitable Division I professional outdoor soccer league with players and teams that are competitive on an international level, and to provide affordable family entertainment.

MLS brings the spirit, passion and intensity of the world's most popular sport to the United States. Featuring competitive ticket prices (average price in 1998 - \$-13.82) and family-oriented promotions such as the interactive "Soccer Celebration" theme park at the stadium, MLS and the surrounding event atmosphere appeals to the children who play and the families who support soccer. MLS players also are involved with a variety of community events.

On the field of play, two of MLS' main goals are to:

- Encourage attacking and entertaining soccer with dynamic players and coaches
- Assist and improve the performance of U.S. soccer teams in competition on an international scale for club, national and youth sides

Chicago Fire

311 West Superior Street Suite 444 Chicago, Illinois 60610 Phone: 312-705-7200

FAX: 312-705-7393



FIRE QUICK FACTS

General Manager
Media Relations
Head Coach
Assistant CoachesMike Jeffries, Denis Hamlett
Colors
Stadium
Conference
1998 Record
1998 Home Record
1998 Road Record
1998 Shootout Record
1998 vs. Clash
All-Time vs. Clash
All-Time vs. Clash in San Jose
All-Time vs. Clash in Chicago2-0
All-Time vs. Clash in Dallas
* includes U.S. Open Cup draw
** includes one game at Stanford

1998 TEAM LEADERS

Goals		Scoring	
Ante Razov	10	Ante Razov	29
Roman Kosecki	9	Roman Kosecki	27
Josh Wolff	8	Jerzy Podbrozny	26
Assists		Goalkeepers	
Jerzy Podbrozny	14	Zach Thornton	16-8, 1.17
Peter Nowak	12	Jorge Campos	4-3, 1.89
Chris Armas	10		

CLASH	VS.	FIRE ALL-TIME

Date	Site	Clash-Burn (SO)
4-11-98	SJ*	1-0
6-11-98	CHI	2-5
7-22-98	DAL**	1-1
7-29-98	SJ	3-0
8-15-98	CHI	1-2

* at Stanford; ** U.S. Open Cup

1999 Schedule vs. Clash

March 20 at San Jose, 8:00 p.m. June 19 at Chicago, 5:00 p.m. July 23 at Chicago, 5:00 p.m. September 26 at San Jose, 2:00 p.m.

1998 Finish

20-12, 2nd Place Western Conference

1998 Playoffs
Defeated Colorado,
2 games to 0
Defeated Los Angeles,
2 games to 0
Defeated DC United,

2-0, in MLS Cup '98 1999 Schedule

3/20	at San Jose	8:00 p.m.
3/27	at Kansas City	5:30 p.m.
4/3	at Miami	4:00 p.m.
4/10	Dallas	5:00 p.m.
4/17	Los Angeles	5:00 p.m.
4/24	at Colorado	6:00 p.m.
5/1	D.C. United	5:00 p.m.
5/8	at Tampa Bay	4:00 p.m.
5/16	Colorado	1:00 p.m.
5/22	Kansas City	5:00 p.m.
5/29	at DC United	4:30 p.m.
6/5	at New England	4:30 p.m.
6/12	at Los Angeles	7:30 p.m.
6/19	San Jose	5:00 p.m.
6/26	at Colorado	6:00 p.m.
7/2	Dallas	5:30 p.m.
7/4	at Dallas	5:30 p.m.
7/10	MetroStars	5:30 p.m.
7/23	San Jose	5:00 p.m.
7/31	Los Angeles	1:00 p.m.
8/5	at Kansas City	5:00 p.m.
8/8	Colorado	10:00 a.m.
8/15	Miami	10:00 a.m.
8/22	at Dallas	10:00 a.m.
8/28	New England	5:00 p.m.
9/5	at MetroStars	10:00 a.m.
9/11	at Los Angeles	7:30 p.m.
9/19	Tampa Bay	10:00 a.m.
9/23	Columbus	5:00 p.m.
9/26	at San Jose	2:00 p.m.
10/2	Kansas City	5:00 p.m.
10/10	at Columbus	10:00 a.m.



Colorado Rapids

555 17th Street Suite 3350

Denver, Colorado 80202 Phone: 303-299-1570

FAX: 303-299-1580

1999 Schedule vs. Clash

March 27 at San Jose, 7:00 p.m. May 27 at Colorado, 6:30 p.m. June 3 at San Jose, 7:30 p.m. October 2 at Colorado, 6:00 p.m.

1998 Finish 16-16 3rd Place, Western Conference

1998 Playoffs
Lost to Chicago,

2 games to 0 1999 Schedule

3/20	at Los Angeles	7:30 p.m.
3/27	at San Jose	7:00 p.m.
4/10	Miami	6:00 p.m.
4/17	Kansas City	6:00 p.m.
4/24	Chicago	6:00 p.m.
5/1	at New England	4:30 p.m.
5/8	at Dallas	5:30 p.m.
5/16	at Chicago	1:00 p.m.
5/22	MetroStars	6:00 p.m.
5/27	San Jose	6:30 p.m.
6/3	at San Jose	7:30 p.m.
6/12	at MetroStars	4:00 p.m.
6/19	Dallas	6:00 p.m.
6/26	Chicago	6:00 p.m.
7/4	Columbus	6:00 p.m.
7/7	at Kansas City	5:00 p.m.
7/10	at D.C. United	4:30 p.m.
7/25	Tampa Bay	6:00 p.m.
7/28	Los Angeles	6:00 p.m.
7/31	at Dallas	5:30 p.m.
8/6	New England	6:00 p.m.
8/8	at Chicago	10:00 a.m.
8/13	at Tampa Bay	4:30 p.m.
8/18	Dallas	6:00 p.m.
8/28	D.C. United	6:00 p.m.
9/4	at Columbus	4:30 p.m.
9/11	Kansas City	6:00 p.m.
9/18	Los Angeles	6:00 p.m.
9/25	at Kansas City	5:30 p.m.
9/29	at Los Angeles	7:30 p.m.
10/2	San Jose	6:00 p.m.
10/9	at Miami	4:30 p.m.

RAPIDS QUICK FACTS

General Manager
Media RelationsBen Grossman
Head Coach
Assistant Coach
Colors
StadiumMile High Stadium
Conference
1998 Record
1998 Home Record
1998 Road Record5-11
1998 Shootout Record
1998 vs. Clash
All-Time vs. Clash
All-Time vs. Clash in San Jose
All-Time vs. Clash in Denver
* includes one game at Stanford

1998 TEAM LEADERS

Goals		Scoring	
Wolde Harris	13	Paul Bravo	30
Paul Bravo	11	Wolde Harris	30
Ross Paule	10	Ross Paule	26
Assists		Goalkeepers	
Adrian Paz	13	Marcus Hahnemann 16-12,	1.86
Chris Henderson	9	Paul Grafer 0-4,	
Paul Bravo	8		

CLASH vs. RAPIDS ALL-TIME

Date	Site	Clash-Rapids (SO)
5-8-96	SJ	3-1
7-17-96	COL	2-1
8-25-96	SJ	1-0
9-8-96	COL	3-1
7-4-97	COL	1-3
7-25-97	SJ	1-2
9-17-97	COL	2-1
9-28-97	SJ	1-3
3-28-98	SJ	2-3 (3-4)*
5-9-98	COL	3-2
6-6-98	COL	0-2
8-29-98	SJ	1-3
* at Stanford		

Columbus Crew

77 E. Nationwide Blvd. Columbus, Ohio 43215 Phone: 614-221-2739 FAX: 614-221-5050



CREW QUICK FACTS

President/General Manager	Jamey Rootes
Media Relations	Jeff Wuerth
Head Coach	Tom Fitzgerald
Assistant Coaches	Greg Andrulis, Nick Roberts
Colors	
Stadium	
Conference	Eastern
1998 Record	
1998 Home Record	
1998 Road Record	
1998 Shootout Record	
1998 vs. Clash	
All-Time vs. Clash	
All-Time vs. Clash in San Jose .	
All-Time vs. Clash in Columbus	

19	98 TEAN	M LEADERS
Goals		Scoring
Stern John	26	Stern John 57
Brian McBride	10	Brian McBride 27
Jeff Cunningham	8	Jason Farrell 20
Assists		Goalkeepers
Andy Williams	12	Juergen Sommer 11-10, 1.67
Jason Farrell	10	Mark Dougherty 4-6, 1.91
Robert Warzycha	10	

Date	Site	Clash-Crew (SO)
6-1-96	SJ	3-2 (2-1)
7-20-96	CLB	4-3
8-18-96	CLB	0-2
4-19-97	CLB	1-2 (1-2)
5-3-97	SJ	1-3
8-9-97	SJ	2-1 (4-3)
5-30-98	CLB	1-4
7-3-98	SJ	2-1 (4-2)

1999 Schedule vs. Clash May 9 at San Jose, 2:00 p.m. June 30 at Columbus, 4:30 p.m.

1998 Finish 15-17 2nd Place, Eastern Conference

1998 Playoffs
Defeated MetroStars,
2 games to 0
Lost to D.C. United,
2 games to 1

1999 Schedule

	1))) beneuu	
3/28	at MetroStars	10:00 a.m.
4/3	at Tampa Bay	4:00 p.m.
4/8	at Los Angeles	7:30 p.m.
4/17	at New England	4:30 p.m.
4/24	at Dallas	5:30 p.m.
4/28	at Kansas City	9:30 a.m.
5/9	at San Jose	2:00 p.m.
5/15	New England	4:30 p.m.
5/22	Tampa Bay	4:30 p.m.
5/29	Los Angeles	4:30 p.m.
6/5	at D.C. United	4:30 p.m.
6/13	D.C. United	1:00 p.m.
6/16	New England	4:30 p.m.
6/26	MetroStars	4:30 p.m.
6/30	San Jose	4:30 p.m.
7/4	at Colorado	6:00 p.m.
7/10	at Miami	4:30 p.m.
7/24	Dallas	4:30 p.m.
8/1	Miami	10:00 a.m.
8/8	Kansas City	1:00 p.m.
8/14	at D.C. United	1:00 p.m.
8/18	at MetroStars	4:00 p.m.
8/22	Tampa Bay	1:00 p.m.
8/27	at Tampa Bay	4:30 p.m.
9/4	Colorado	4:30 p.m.
9/12	MetroStars	10:00 a.m.
9/15	D.C. United	4:30 p.m.
9/18	at New England	4:30 p.m.
9/23	at Chicago	5:00 p.m.
9/26	Miami	10:00 a.m.
10/3	at Miami	4:30 p.m.
10/10	Chicago	10:00 a.m.



Dallas Burn

2602 McKinney Ave. Suite 200

Dallas, Texas 75204 Phone: 214-979-0303 FAX: 214-979-1118

1999 Schedule vs. Clash April 30 at San Jose, 7:30 p.m. May 15 at Dallas, 5:30 p.m. May 22 at San Jose, 8:00 p.m. Sept. 11 at Dallas, 5:30 p.m.

1998 Finish 15-17

4th Place, Western Conference

1998 Playoffs Lost to Los Angeles,

2 games to 0 1999 Schedule

	3/20	Kansas City	5:30 p.m.
١	3/28	at Los Angeles	5:00 p.m.
İ	4/10	at Chicago	5:00 p.m.
١	4/15	at Miami	5:00 p.m.
ı	4/18	Tampa Bay	2:00 p.m.
ı	4/24	Columbus	5:30 p.m.
ı	4/30	at San Jose	7:30 p.m.
١	5/8	Colorado	5:30 p.m.
ı	5/15	San Jose	5:30 p.m.
ı	5/22	at San Jose	8:00 p.m.
ı	5/26	Miami	5:30 p.m.
١	6/5	at MetroStars	4:00 p.m.
ı	6/12	at Kansas City	5:30 p.m.
ı	6/16	D.C. United	5:30 p.m.
ı	6/19	at Colorado	6:00 p.m.
ı	6/26	New England	5:30 p.m.
ı	7/2	at Chicago	5:30 p.m.
ı	7/4	Chicago	5:30 p.m.
ı	7/10	Kansas City	6:00 p.m.
l	7/24	at Columbus	4:30 p.m.
ı	7/31	Colorado	5:30 p.m.
ı	8/4	MetroStars	5:30 p.m.
ı	8/14	at Los Angeles	7:30 p.m.
ı	8/18	at Colorado	6:00 p.m.
ı	8/22	Chicago	10:00 a.m.
ı	8/28	Los Angeles	5:30 p.m.
ı	9/4	at D.C. United	4:30 p.m.
ı	9/11	San Jose	5:30 p.m.
ı	9/18	at Kansas City	5:30 p.m.
ı	9/25	at New England	4:30 p.m.
	10/3	Los Angeles	10:00 a.m.
	10/10	at Tampa Bay	5:00 p.m.
п			

DALLAS BURN QUICK FACTS

General ManagerBilly Hicks
Media Relations
Head Coach
Assistant Coach
Colors
Stadium
Conference
1998 Record15-17
1998 Home Record8-8
1998 Road Record
1998 Shootout Record
1998 vs. Clash
All-Time vs. Clash
All-Time vs. Clash in San Jose
All-Time vs. Clash in Dallas4-2

* includes one game at Stanford

1998 TEAM LEADERS

Goals		Scoring
Jason Kreis	9	Jason Kreis 2
Dante Washington	7	Dante Washington 1
Mickey Trotman	5	Mickey Trotman 1
Assists		Goalkeepers
Jason Kreis	8	Mark Dodd 11-13, 1.7
Leonel Alvarez	6	Garth Lagerwey 4-3, 2.0
Dante Washington	5	

CLASH vs. BURN ALL-TIME

Date	Site	Clash-Burn (SO)
4-14-96	DAL	0-1 (1-2)
6-8-96	DAL	1-4
8-22-96	SJ	1-0 (3-2)
9-11-96	SJ	2-3 (1-3)
4-5-97	DAL	1-2
6-28-97	SJ	3-1
7-18-97	DAL	1-3
9-11-97	SJ	0-1
4-5-98	SJ*	2-3 (2-3)
4-18-98	DAL	2-1
8-22-98	SJ	2-1 (2-0)
9-13-98 *at Stanford	DAL	3-1

D.C. United

13832 Redskin Drive Herndon, Virginia 22071 Phone: 703-478-6600

FAX: 703-736-9451



UNITED QUICK FACTS

General ManagerKevin Payne
Media Relations
Head Coach
Assistant Coach
Colors
Stadium
Conference
1998 Record
1998 Home Record14-2
1998 Road Record10-6
1998 Shootout Record
1998 vs. Clash
All-Time vs. Clash
All-Time vs. Clash in San Jose2-2
All-Time vs. Clash in Washington3-1

199	98 TEAL	M LEADERS	
Goals		Scoring	
Roy Lassiter	18	Jaime Moreno	43
Jaime Moreno	16	Roy Lassiter	42
Marco Etcheverry	10	Marco Etcheverry	39
Assists		Goalkeepers	
Marco Etcheverry	19	Scott Garlick	19-5, 1.43
Jaime Moreno	11	Tom Presthus	5-1, 1.45
Ben Olsen	8		

Date	Site	Clash-United (SO)
	Site	Clasif-United (SO)
4-6-96	SJ	1-0
6-5-96	DC	1-3
6-23-96	SJ	2-1
4-26-97	DC	3-2 (2-0)
5-22-97	DC	1-2
6-1-97	SJ	2-3
4-29-98	DC	1-3
6-3-98	SJ	0-4

1999 Schedule vs. Clash

April 17 at DC, 4:30 p.m. July 4 at San Jose, 4:00 p.m.

1998 Finish 24-81 1st Place, Eastern Conference

1998 Playoffs Defeated Miami, 2 games to 0 Defeated Columbus, 2 games to 1 Lost to Chicago, 2-0, in MLS Cup '97

1999 Schedule

3/20	at Tampa Bay	4:00 p.m.
4/3	at MetroStars	4:00 p.m.
4/10	at New England	4:30 p.m.
4/17	San Jose	4:30 p.m.
4/24	New England	4:30 p.m.
5/1	at Chicago	5:00 p.m.
5/8	MetroStars	1:00 p.m.
5/15	at Kansas City	5:30 p.m.
5/22	at Miami	11:00 a.m.
5/29	Chicago	4:30 p.m.
6/5	Columbus	4:30 p.m.
6/10	Miami	4:30 p.m.
6/13	at Columbus	1:00 p.m.
6/16	at Dallas	5:30 p.m.
6/19	Los Angeles	4:30 p.m.
6/26	Kansas City	4:30 p.m.
7/4	at San Jose	4:00 p.m.
7/10	Colorado	4:30 p.m.
7/25	at New England	10:00 a.m.
8/8	Tampa Bay	11:00 a.m.
8/14	Columbus	1:00 p.m.
8/21	at Miami	5:00 p.m.
8/25	Miami	4:30 p.m.
8/28	at Colorado	6:00 p.m.
9/4	Dallas	4:30 p.m.
9/12	at Tampa Bay	2:00 p.m.
9/15	at Columbus	4:30 p.m.
9/18	MetroStars	4:30 p.m.
9/25	at Los Angeles	7:30 p.m.
9/30	Tampa Bay	5:00 p.m.
10/6	at MetroStars	4:00 p.m.
10/9	New England	4:30 p.m.



Kansas City Wizards

706 Broadway Street Suite 100 Kansas City, Missouri 64105 Phone: 816-472-4625

FAX: 816-472-0299

1999 Schedule vs. Clash April 10 at Kansas City, 12:30 p.m. July 31 at Kansas City, 5:30 p.m. September 4 at San Jose, 7:30 p.m. October 6 at San Jose, 7:30 p.m.

1998 Finish 12-20 6th Place, Western Conference

1998 Playoffs Did not quality

1999 Schedule		
3/20	at Dallas	5:30 p.m.
3/27	Chicago	5:30 p.m.
4/3	New England	5:30 p.m.
4/10	San Jose	12:30 p.m.
4/17	at Colorado	6:00 p.m.
4/24	at Miami	4:30 p.m.
4/28	Columbus	9:30 a.m.
5/8	Los Angeles	5:30 p.m.
5/15	D.C. United	5:30 p.m.
5/22	at Chicago	5:00 p.m.
6/6	at Los Angeles	12:30 p.m.
6/12	Dallas	5:30 p.m.
6/20	MetroStars	10:00 a.m.
6/26	at D.C. United	4:30 p.m.
7/3	at Tampa Bay	4:00 p.m.
7/7	Colorado	5:00 p.m.
7/10	at Dallas	6:00 p.m.
7/22	Tampa Bay	5:00 p.m.
7/25	at Los Angeles	12:30 p.m.
7/31	San Jose	5:30 p.m.
8/5	Chicago	5:00 p.m.
8/8	at Columbus	1:00 p.m.
8/14	at MetroStars	4:00 p.m.
8/29	Miami	10:00 a.m.
9/4	at San Jose	7:30 p.m.
9/8	at New England	5:30 p.m.
9/11	at Colorado	6:00 p.m.
9/18	Dallas	5:30 p.m.
9/25	Colorado	5:30 p.m.
10/2	at Chicago	5:00 p.m.
10/6	at San Jose	7:30 p.m.
10/9	Los Angeles	5:30 p.m.

WIZARDS QUICK FACTS

General Manager
Media Relations
Head Coach
Assistant Coach
Colors
StadiumArrowhead Stadium
Conference
1998 Record
1998 Home Record
1998 Road Record2-14
1998 Shootout Record
1998 vs. Clash
All-Time vs. Clash
All-Time vs. Clash in San Jose
All-Time vs. Clash in Kansas City

1998 TEAM LEADERS Goals Scoring Mo Johnston Preki 33 Preki 10 Mo Johnston 24 Digital Takawira Paul Wright 18 Assists Goalkeepers Preki 13 Mike Ammann 11-16, 1.56 Mark Chung 8 Chris Snitko 1-4, 1.60 Paul Wright 6 CLASH vs. WIZARDS

ALL-TIME			
<u>Date</u>	<u>Site</u>	Clash-Wiz (SO)	
4-21-96	SJ	2-3 (7-8)	
5-29-96	SJ	2-1	
8-15-96	KC	1-4	
9-21-96	KC	1-0 (2-1)	
3-29-97	KC	2-3 (3-4)	
6-8-97	SJ	2-3	
6-15-97	KC	3-1	
8-24-97	SJ	2-3 (1-2)	
5-23-98	KC	1-0	
8-25-98	SJ	2-1 (3-0)	
9-5-98	KC	1-5	
9-27-98	SJ	2-0	

Los Angeles Galaxy

1001 Rose Bowl Drive Pasadena, California 91103 Phone: 818-577-3246 FAX: 818-577-3247 LOS ANGELES GALAXY QUICK FACTS



General Manager	Sergio del Prado
Media Relations	Luis Garcia
Head Coach	Octavio Zambrano
Assistant Coach	
Colors	Black, teal, orange, gold
Stadium	Rose Bowl
Conference	
1998 Record	
1998 Home Record	11-5
1998 Road Record	
1998 Shootout Record	2-2
1998 vs. Clash	3-1
All-Time vs. Clash	
All-Time vs. Clash in San Jose	
All-Time vs. Clash in Los Angeles	6-2
Goals	

1998 TEAM LEADERS			
Cobi Jones	19	Cobi Jones	51
Welton	17	Welton	45
Mauricio Cienfuegos	13	Mauricio Cienfue	gos 42
Assists		Goalkeepers	
Mauricio Cienfuegos	16	Kevin Hartman	22-7, 1.38
Martin Machon	14	Matt Reis	2-1, 1.34
Cobi Jones Scoring	13	CLASH vs. (GALAXY

ALL-TIMI	E
Site	Clash-Galaxy (SO)
LA	1-2
SJ	1-2
SJ	1-2 (1-3)
LA	2-4
SJ	1-0*
LA	0-2*
LA	0-2*
SJ	4-1
LA	1-2 (2-3)
LA	3-2
SJ	2-3
LA	3-4 (1-3)
SJ	1-2
SJ	0-1 (3-4)
LA	1-0
	Site LA SJ SJ LA SJ LA LA LA SJ LA LA SJ LA SJ LA SJ LA SJ SJ SJ SJ

1999 Schedule vs. Clash April 3 at San Jose, 7:00 p.m. April 24 at Los Angeles, 7:30 p.m. August 7 at San Jose, 7:30 p.m. September 1 at Los Angeles, 7:30 p.m.

> 1998 Finish 24-8

1st Place, Western Conference
1998 Playoffs
Defeated Dallas,
2 games to 0

2 games to 0 Lost to Chicago, 2 games to 0

1999 Schedule				
3/20	Colorado	7:30 p.m.		
3/28	Dallas	5:00 p.m.		
4/3	at San Jose	7:00 p.m.		
4/8	Columbus	7:30 p.m.		
4/17	at Chicago	5:00 p.m.		
4/24	San Jose	7:30 p.m.		
5/1	at MetroStars	4:00 p.m.		
5/8	at Kansas City	5:30 p.m.		
5/15	Tampa Bay	7:30 p.m.		
5/23	New England	4:30 p.m.		
5/29	at Columbus	4:30 p.m.		
6/6	Kansas City	12:30 p.m.		
6/12	Chicago	7:30 p.m.		
6/19	at D.C. United	4:30 p.m.		
6/27	at Tampa Bay	10:00 a.m.		
7/4	Miami	7:30 p.m.		
7/11	at New England	10:00 a.m.		
7/25	Kansas City	12:30 p.m.		
7/28	at Colorado	6:00 p.m.		
7/31	at Chicago	1:00 p.m.		
8/7	at San Jose	7:30 p.m.		
8/14	Dallas	7:30 p.m.		
8/21	MetroStars	7:30 p.m.		
8/28	at Dallas	5:30 p.m.		
9/1	San Jose	7:30 p.m.		
9/4	at Miami	4:30 p.m.		
9/11	Chicago	7:30 p.m.		
9/18	at Colorado	6:00 p.m.		
9/25	D.C. United	7:30 p.m.		
9/29	Colorado	7:30 p.m.		
10/3	at Dallas	10:00 a.m.		
10/9	at Kansas City	5:30 p.m.		



MetroStars

One Harmon Plaza, 3rd Floor Seacaucus, New Jersey 07094 Phone: 201-583-7000 FAX: 201-583-7055

FAX: 201-583-7055 METROSTARS QUICK FACTS

August 28 at San Jose, 7:30 p.m. September 22 at MetroStars, 4:30 p.m.

1998 Finish 15-17

3rd Place, Eastern Conference

1998 Playoffs Lost to Columbus, 2 games to 0

1999 Schedule

Media Relations
Head CoachBora Milutinovic
Assistant Coach
ColorsBlack, red, yellow
Stadium
Conference
1998 Record15-17
1998 Home Record
1998 Road Record
1998 Shootout Record
1998 vs. Clash1-1
All-Time vs. Clash
All-Time vs. Clash in San Jose
All-Time vs. Clash in New York
Goals
Giovanni Savarese 14

3/20	at Miami	5:00 p.m.
3/28	Columbus	10:00 a.m.
4/3	D.C. United	4:00 p.m.
4/11	at Tampa Bay	2:00 p.m.
4/25	Tampa Bay	10:00 a.m.
5/1	Los Angeles	4:00 p.m.
5/8	at D.C. United	1:00 p.m.
5/15	Miami	4:00 p.m.
5/22	at Colorado	6:00 p.m.
5/29	New England	4:00 p.m.
6/5	Dallas	4:00 p.m.
6/12	Colorado	4:00 p.m.
6/20	at Kansas City	10:00 a.m.
6/26	at Columbus	4:30 p.m.
6/30	Tampa Bay	4:00 p.m.
7/4	at New England	TBA
7/10	at Chicago	5:30 p.m.
7/24	Miami	12:00 p.m.
8/4	at Dallas	5:30 p.m.
8/7	at Miami	4:30 p.m.
8/14	Kansas City	4:00 p.m.
8/18	Columbus	4:00 p.m.
8/21	at Los Angeles	7:30 p.m.
8/25	New England	4:00 p.m.
8/28	at San Jose	7:30 p.m.
9/5	Chicago	10:00 a.m.
9/12	at Columbus	10:00 a.m.
9/18	at D.C. United	4:30 p.m.
9/22	San Jose	4:30 p.m.
9/25	at Tampa Bay	4:00 p.m.
10/2	at New England	4:30 p.m.
10/6	D.C. United	4:00 p.m.

199	98 TEAN	M LEADERS	
Eduardo Hurtado	10	Eduardo Hurtado	34
Jim Rooney	8	Jim Rooney	21
Assists		Goalkeepers	
Eduardo Hurtado	14	Tony Meola	14-17, 2.00
Giovanni Savarese	7	Tim Howard	1-0, 1.00
Diego Sonora	7		
Scoring Giovanni Savarese 35		CLASH vs. ROSTARS A	

Date	Site	Clash-Metros (S)
6-16-96	NY	1-0
7-24-96	SJ	0-1
7-28-96	NY	1-4
3-22-97	SJ	1-0 (4-3)
5-9-97	NY	1-0
8-29-97	NY	0-3
9-6-97	SJ	4-0
4-25-98	NY	3-4
8-9-98	SJ	5-1
	1999 Schedule v	s. Clash

Miami Fusion

2200 Commercial Blvd. Suite 104 Fort Lauderdale, Florida 33309 Phone: 954-717-2200 FAX: 954-733-6105



MIAMI FUSION QUICK FACTS

Chief Operating Officer	Betty D'Anjolell
Media Relations	Gabe Gabor, Jeff Green
Head Coach	
Assistant Coach	Nick Megaloudis
Colors	Blue, gold
Stadium	Lockhart Stadium
Conference	Eastern
1998 Record	15-17
1998 Home Record	11-5
1998 Road Record	
1998 Shootout Record	
1998 vs. Clash	
All-Time vs. Clash	
All-Time vs. Clash in San Jose	
All-Time vs. Clash in Fort Lauderdale	

1999	Schedule vs. Clash
June 2	26 at Miami, 4:30 p.m.
September	r 19 at San Jose, 2:00 p.m.

1998 Finish 15-17, 4th Place Eastern Conference

1998 Playoffs
Lost to D.C. United,
2 games to 0

1998 TEAM LEADERS

Goals		Diego Serna	31
Diego Serna	11	Paulinho McLaren	16
Dan Stebbins	6	Carlos Valderrama	16
Paulinho McLaren Marcelo Herrera Henry Gutierrez	5 5 5	Goalkeepers Jeff Cassar Matt Napolean	12-9, 1.95 1-3, 3.00
Assists			
Carlos Valderrama	12		
Diego Serna	9		
Paulinho McLaren Scoring	6		

1999 Schedule

3/20	MetroStars	5:00 p.m.
3/28	New England	12:00 p.m.
4/3	Chicago	4:00 p.m.
4/10	at Colorado	6:00 p.m.
4/15	Dallas	5:00 p.m.
4/24	Kansas City	4:30 p.m.
5/1	at Tampa Bay	4:00 p.m.
5/8	at New England	4:30 p.m.
5/15	at MetroStars	4:00 p.m.
5/22	D.C. United	11:00 a.m.
5/26	at Dallas	5:30 p.m.
5/29	Tampa Bay	4:30 p.m.
6/5	at Tampa Bay	4:00 p.m.
6/10	at D.C. United	4:30 p.m.
6/13	at New England	1:00 p.m.
6/26	San Jose	4:30 p.m.
7/4	at Los Angeles	7:30 p.m.
7/10	Columbus	4:30 p.m.
7/24	at MetroStars	12:00 p.m.
7/29	Tampa Bay	4:30 p.m.
8/1	at Columbus	10:00 a.m.
8/7	MetroStars	4:30 p.m.
8/15	at Chicago	10:00 a.m.
8/21	D.C. United	5:00 p.m.
8/25	at D.C. United	4:30 p.m.
8/29	at Kansas City	10:00 a.m.
9/4	Los Angeles	4:30 p.m.
9/11	New England	4:30 p.m.
9/19	at San Jose	2:00 p.m.
9/26	at Columbus	10:00 a.m.
10/3	Columbus	4:30 p.m.
10/9	Colorado	4:30 p.m.

CLASH vs. FUSION ALL-TIME

<u>Date</u>	Site	Clash-Burn (SO)
5-16-98	SJ	2-0
7-15-98	FL	2-3 (2-3)



New England Revolution

Foxboro Stadium Route 1

Foxboro, Massachusetts 02035

Phone: 508-543-0350 FAX: 508-543-1409

1998 Schedule vs. Clash August 12 at New England, 4:30 p.m. August 21 at San Jose, 7:30 p.m.

1998 Finish 11-21 6th Place, Eastern Conference

> 1998 Playoffs Did not qualify

1999 Schedule 3/28 at Miami 12:00 p.m. 4/3 at Kansas City 5:30 p.m. 4/10 D.C. United 4:30 p.m. 4/17 Columbus 4:30 p.m. 4/24 at D.C. United 4:30 p.m. 5/1 Colorado 4:30 p.m. 5/8 Miami 4:30 p.m. 5/15 at Columbus 4:30 p.m. 5/23 at Los Angeles 4:30 p.m. 5/29 at MetroStars 4:00 p.m. 6/5 Chicago 4:30 p.m. 6/13 Miami 1:00 p.m. 6/16 at Columbus 4:30 p.m. 6/19 at Tampa Bay 4:00 p.m. 6/26 at Dallas 5:30 p.m. 7/4 MetroStars TBA 7/11 Los Angeles 10:00 a.m. 7/25 D.C. United 10:00 a.m. 7/31 at Tampa Bay 4:00 p.m. 8/6 at Colorado 6:00 p.m. 8/12 San Jose 4:30 p.m. 8/18 Tampa Bay 4:30 p.m. 8/21 at San Jose 7:30 p.m. 8/25 at MetroStars 4:00 p.m. 8/28 at Chicago 5:00 p.m. 9/4 Tampa Bay 4:30 p.m. 9/8 Kansas City 5:30 p.m. 9/11 at Miami 4:30 p.m. 9/18 Columbus 4:30 p.m. 9/25 Dallas 4:30 p.m. 10/2 MetroStars 4:30 p.m. 4:30 p.m. 10/9 at D.C. United

REVOLUTION QUICK FACTS

RETORETION VOICE INCID
General ManagerBrian O'Donovan
Media Relations
Head Coach
Assistant Coach
Colors
StadiumFoxboro Stadium
Conference
1998 Record11-21
1998 Home Record6-10
1998 Road Record5-11
1998 Shootout Record
1998 vs. Clash
All-Time vs. Clash5-4
All-Time vs. Clash in San Jose
All-Time vs. Clash in Foxboro

1998 TEAM LEADERS

Goals		Scoring	
Raul Diaz Arce	18	Raul Diaz Arce	44
Joe-Max Moore	7	Joe-Max Moore	29
Edwin Gorter	7.	Edwin Gorter	21
Assists		Goalkeepers	
Joe-Max Moore	15	Ian Feuer	8-15, 2.12
Raul Diaz Arce	8	Jeff Causey	3-6, 1.82
Mike Burns	8		

CLASH vs. REVOLUTION ALL-TIME

Date	Site	Clash-Revolution (SO)
5-4-96	NE	2-1
7-6-96	SJ	1-2 (3-4)
7-31-96	NE	0-2
8-11-96	SJ	6-1
5-16-97	SJ	1-2 (0-3)
7-6-97	SJ	3-2
8-3-97	NE	5-1
5-3-98	SJ	1-3
8-5-98	NE	0-3

Tampa Bay Mutiny

Raymond James Stadium 4042 N. Hines Avenue Tampa, Florida 33607 Phone: 813-288-0096 FAX: 813-288-2085



MUTINY QUICK FACTS

General Manager
Media Relations
Head Coach
Assistant CoachesPerry Van Der Beck, Frank Yallop
Colors
Stadium
Conference
1998 Record12-20
1998 Home Record
1998 Road Record
1998 Shootout Record1-5
1998 vs. Clash
All-Time vs. Clash7-1
All-Time vs. Clash in San Jose
All-Time vs. Clash in Tampa4-0

1000	
1999	Schedule vs. Clash
L.m. 12	at San Jose 7:30 nm

June 12 at San Jose, 7:30 p.m. July 8 at Tampa Bay, 4:30 p.m.

1998 Finish 12-20 5th Place, Eastern Conference

> 1998 Playoffs Did not qualify

1998 TEAM LEADERS

Goals		Scoring	
Mauricio Ramos	9	Mauricio Ramos	27
Alan Prampin	7	Alan Prampin	25
Musa Shannon	7	Steve Ralston	18
Assists		Goalkeepers	
Alan Prampin	11	Thomas Ravelli	7-13, 1.67
Mauricio Ramos	9	Doug Petras	5-7, 2.07
Steve Ralston	8		

1999 Schedule

3/20	D.C. United	4:00 p.m.
4/3	Columbus	4:00 p.m.
4/11	MetroStars	2:00 p.m.
4/18	at Dallas	2:00 p.m.
4/25	at MetroStars	10:00 a.m.
5/1	Miami	4:00 p.m.
5/8	Chicago	4:00 p.m.
5/15	at Los Angeles	7:30 p.m.
5/22	at Columbus	4:30 p.m.
5/29	at Miami	4:30 p.m.
6/5	Miami	4:00 p.m.
6/12	at San Jose	7:30 p.m.
6/19	New England	4:00 p.m.
6/27	Los Angeles	10:00 a.m.
6/30	at MetroStars	4:00 p.m.
7/3	Kansas City	4:00 p.m.
7/8	San Jose	5:00 p.m.
7/22	at Kansas City	5:00 p.m.
7/25	at Colorado	6:00 p.m.
7/29	at Miami	4:30 p.m.
7/31	New England	4:00 p.m.
8/8	at D.C. United	11:00 p.m.
8/14	Colorado	4:00 p.m.
8/18	at New England	4:30 p.m.
8/22	at Columbus	1:00 p.m.
8/27	Columbus	4:30 p.m.
9/4	at New England	4:30 p.m.
9/12	D.C. United	2:00 p.m.
9/19	at Chicago	10:00 a.m.
9/25	MetroStars	4:00 p.m.
9/30	at D.C. United	5:00 p.m.
10/10	Dallas	5:00 p.m.

Date	Site	Clash-Mutiny (SO)
5-18-96	T	2-3
6-30-96	SJ	4-0
9-18-96	SJ	1-2 (1-3)
6-21-97	T	1-3
7-13-97	- SJ	2-3 (3-5)
7-20-97	Т	1-3
7-18-98	SJ	0-1
9-3-98	Т	1-2

1999 MAJOR LEAGUE SOCCER SCHEDULE

Saturday, March 20

D.C. United at Tampa Bay, 4:00 p.m. MetroStars at Miami, 5:00 p.m. (e2) Kansas City at Dallas, 5:30 p.m. Colorado at Los Angeles, 7:30 p.m. Chicago at San Jose, 8:00 p.m.

Saturday, March 27

Chicago at Kansas City, 5:30 p.m. Colorado at San Jose, 7:30 p.m.

Sunday, March 28

Columbus at MetroStars, 10:00 a.m. New England at Miami, Noon (e2) Dallas at Los Angeles, 5:00 p.m.

Saturday, April 3

D.C. United at MetroStars, 4:00 p.m. Columbus at Tampa Bay, 4:00 p.m. Chicago at Miami, 4:00 p.m. New England at Kansas City, 5:30 p.m. Los Angeles at San Jose, 7:00 p.m. (e2)

Thursday, April 8

Columbus at Los Angeles, 7:30 p.m. (e2)

Saturday, April 10

San Jose at Kansas City, 12:30 p.m. (e2) D.C. United at New England, 4:30 p.m. Dallas at Chicago, 5:00 p.m. Miami at Colorado, 6:00 p.m.

Sunday, April 11

MetroStars at Tampa Bay, 2:00 p.m.

Thursday, April 15

Dallas at Miami, 5:00 p.m. (e2)

Saturday, April 17

Columbus at New England, 4:30 p.m. San Jose at D.C. United, 4:30 p.m. Los Angeles at Chicago, 5:00 p.m. Kansas City, at Colorado, 6:00 p.m.

Sunday, April 18

Tampa Bay at Dallas, 2:00 p.m.

Saturday, April 24

New England at D.C. United, 4:30 p.m. Kansas City at Miami, 4:30 p.m. Columbus at Dallas, 5:30 p.m. Chicago at Colorado, 6:00 p.m. San Jose at Los Angeles, 7:30 p.m.

Sunday, April 25

Tampa Bay at MetroStars, 10:00 a.m. (E)

Wednesday, April 28

Columbus at Kansas City, 9:30 a.m.

Friday, April 30

Dallas at San Jose, 7:30 p.m.

Saturday, May 1

Los Angeles at MetroStars, 4:00 p.m. Miami at Tampa Bay, 4:00 p.m. Colorado at New England, 4:30 p.m. D.C. United at Chicago, 5:00 p.m.

Saturday, May 8

MetroStars at D.C. United, 1:00 p.m. (e2) Chicago at Tampa Bay, 4:00 p.m. Miami at New England, 4:30 p.m. Los Angeles at Kansas City, 5:30 p.m. Colorado at Dallas, 5:30 p.m.

Sunday, May 9

Columbus at San Jose, 2:00 p.m. (E)

Saturday, May 15

Miami at MetroStars, 4:00 p.m. New England at Columbus, 4:30 p.m. D.C. United at Kansas City, 5:30 p.m. San Jose at Dallas, 5:30 p.m. Tampa Bay at Los Angeles, 7:30 p.m.

Sunday, May 16

Colorado at Chicago, 1:00 p.m.

Saturday, May 22

D.C. United at Miami, 11:00 a.m. (e2) Tampa Bay at Columbus, 4:30 p.m. Kansas City at Chicago, 5:00 p.m. MetroStars at Colorado, 6:00 p.m. Dallas at San Jose, 8:00 p.m.

Sunday, May 23

New England at Los Angeles 4:30 p.m.

Wednesday, May 26

Miami at Dallas, 5:30 p.m.

Thursday, May 27

San Jose at Colorado, 6:30 p.m. (e2)

Saturday, May 29

New England at MetroStars, 4:00 p.m. Tampa Bay at Miami, 4:30 p.m. Los Angeles at Columbus, 4:30 p.m. Chicago at D.C. United, 4:30 p.m. (E)

Thursday, June 3

Colorado at San Jose, 7:30 p.m. (e2)

Saturday, June 5

Dallas at MetroStars, 4:00 p.m. Miami at Tampa Bay, 4:00 p.m. Chicago at New England, 4:30 p.m. Columbus at D.C. United, 4:30 p.m.

Sunday, June 6

Kansas City at Los Angeles, 12:30 p.m. (E)

Thursday, June 10

Miami at D.C. United, 4:30 p.m. (E)

Saturday, June 12

Colorado at MetroStars, 4:00 p.m. Dallas at Kansas City, 5:30 p.m. Chicago at Los Angeles, 7:30 p.m. Tampa Bay at San Jose, 7:30 p.m.

Sunday, June 13

Miami at New England, 1:00 p.m. D.C. United at Columbus, 1:00 p.m. (e2)

Wednesday, June 16

New England at Columbus, 4:30 p.m. D.C. United at Dallas, 5:30 p.m.

Saturday, June 19

New England at Tampa Bay, 4:00 p.m. Los Angeles at D.C. United, 4:30 p.m. San Jose at Chicago, 5:00 p.m. Dallas at Colorado, 6:00 p.m.

Sunday, June 20

MetroStars at Kansas City, 10:00 a.m. (U)

Saturday, June 26

Kansas City at D.C. United, 4:30 p.m. San Jose at Miami, 4:30 p.m. MetroStars at Columbus, 4:30 p.m. New England at Dallas, 5:30 p.m. Chicago at Colorado, 6:00 p.m.

Sunday, June 27

Los Angeles at Tampa Bay, 10:00 a.m. (U)

Wednesday, June 30

Tampa Bay at MetroStars, 4:00 p.m. San Jose at Columbus, 4:30 p.m.

Friday, July 2

Dallas at Chicago, 5:30 p.m.

Saturday, July 3

Kansas City at Tampa Bay, 4:00 p.m.

Sunday, July 4

MetroStars at New England, TBA D.C. United at San Jose, 4:00 p.m. Chicago at Dallas, 5:30 p.m. Columbus at Colorado, 6:00 p.m. Miami at Los Angeles, 7:30 p.m.

Wednesday, July 7

Colorado at Kansas City, 5:00 p.m.

Thursday, July 8

San Jose at Tampa Bay, 5:00 p.m. (E)

Saturday, July 10

Colorado at D.C. United, 4:30 p.m. (E) Columbus at Miami, 4:30 p.m. MetroStars at Chicago, 5:30 p.m. Kansas City at Dallas, 6:00 p.m.

Sunday, July 11

Los Angeles at New England, 10:00 a.m. (U)

Saturday, July 17

MLS All-Stars East vs. West, 12:30 p.m. at San Diego

Thursday, July 22

Tampa Bay at Kansas City, 5:00 p.m. (E)

Friday, July 23

San Jose at Chicago, 5:00 p.m.

Saturday, July 24

Miami at MetroStars, Noon (A) Dallas at Columbus, 4:30 p.m.

Sunday, July 25

D.C. United at New England, 10:00 a.m. (U) Kansas City at Los Angeles, 12:30 p.m. (E) Tampa Bay at Colorado, 6:00 p.m.

Wednesday, July 28

Los Angeles at Colorado, 6:00 p.m.

Thursday, July 29

Tampa Bay at Miami, 4:30 p.m. (E)

Saturday, July 31

Los Angeles at Chicago, 1:00 p.m. (A) New England at Tampa Bay, 4:00 p.m. Colorado at Dallas, 5:30 p.m. San Jose at Kansas City, 5:30 p.m.

Sunday, August 1

Miami at Columbus, 10:00 a.m. (U)

Wednesday, August 4

MetroStars at Dallas, 5:30 p.m.

Thursday, August 5

Chicago at Kansas City, 5:00 p.m. (e2)

Friday, August 6

New England at Colorado, 6:00 p.m.

Saturday, August 7

MetroStars at Miami, 4:30 p.m. Los Angeles at San Jose, 7:30 p.m.

Sunday, August 8

Colorado at Chicago, 10:00 a.m. (U) Tampa Bay at D.C. United, 11:00 a.m. (A) Kansas City at Columbus, 1:00 p.m.

Thursday, August 12

San Jose at New England, 4:30 p.m. (E)

Friday, August 13

Colorado at Tampa Bay, 4:30 p.m.

Saturday, August 14

Columbus at D.C. United, 1:00 p.m. (A) Kansas City at MetroStars, 4:00 p.m. Dallas at Los Angeles, 7:30 p.m

Sunday, August 15

Miami at Chicago, 10:00 a.m. (U)

Wednesday, August 18 Columbus at MetroStars, 4:00 p.m. Tampa Bay at New England, 4:30 p.m. Dallas at Colorado, 6:00 p.m.

Saturday, August 21 D.C. United at Miami, 5:00 p.m. MetroStars at Los Angeles, 7:30 p.m. (e2) New England at San Jose, 7:30 p.m.

Sunday, August 22 Chicago at Dallas, 10:00 a.m. (U) Tampa Bay at Columbus, 1:00 p.m.

Wednesday, August 25 New England at MetroStars, 4:00 p.m. Miami at D.C. United, 4:30 p.m.

Friday, August 27 Columbus at Tampa Bay, 4:30 p.m.

Saturday, August 28 New England at Chicago, 5:00 p.m. (e2) Los Angeles at Dallas, 5:30 p.m. D.C. United at Colorado, 6:00 p.m. MetroStars at San Jose, 7:30 p.m.

Sunday, August 29 Miami at Kansas City, 10:00 a.m. (U)

Wednesday, September 1 San Jose at Los Angeles, 7:30 p.m. (e2)

Saturday, September 4
Tampa Bay at New England, 4:30 p.m.
Dallas at D.C. United, 4:30 p.m.
Los Angeles at Miami, 4:30 p.m.
Colorado at Columbus, 4:30 p.m.
Kansas City at San Jose, 7:30 p.m.

Sunday, September 5 Chicago at MetroStars, 10:00 a.m. (U)

Wednesday, September 8 Kansas City at New England, 5:30 p.m. (e2)

Saturday, September 11 New England at Miami, 4:30 p.m. San Jose at Dallas, 5:30 p.m. Kansas City at Colorado, 6:00 p.m. Chicago at Los Angeles, 7:30 p.m.

Sunday, September 12 MetroStars at Columbus, 10:00 a.m. (U) D.C. United at Tampa Bay, 2:00 p.m.

Wednesday, September 15 D.C. United at Columbus, 4:30 p.m.

Saturday, September 18 Columbus at New England, 4:30 p.m. MetroStars at D.C. United, 4:30 p.m. Dallas at Kansas City, 5:30 p.m. Los Angeles at Colorado, 6:00 p.m. Sunday, September 19 Tampa Bay at Chicago, 10:00 a.m. (U) Miami at San Jose, 2:00 p.m. (e2)

Wednesday, September 22 San Jose at MetroStars, 4:30 p.m.

Thursday, September 23 Columbus at Chicago, 5:00 p.m. (e2)

Saturday, September 25 MetroStars at Tampa Bay, 4:00 p.m. Dallas at New England, 4:30 p.m. Colorado at Kansas City, 5:30 p.m. D.C. United at Los Angeles, 7:30 p.m.

Sunday, September 26 Miami at Columbus, 10:00 a.m. (U) Chicago at San Jose, 2:00 p.m.

Wednesday, September 29 Colorado at Los Angeles, 7:30 p.m.

Thursday, September 30 Tampa Bay at D.C. United, 5:00 p.m. (e2)

Saturday, October 2 MetroStars at New England, 4:30 p.m. Kansas City at Chicago, 5:00 p.m. San Jose at Colorado, 6:00 p.m.

Sunday, October 3 Los Angeles at Dallas, 10:00 a.m. (U) Columbus at Miami, 4:30 p.m. (e2)

Wednesday, October 6 D.C. United at MetroStars, 4:00 p.m. Kansas City at San Jose, 7:30 p.m.

Saturday, October 9 New England at D.C. United, 4:30 p.m. Colorado at Miami, 4:30 p.m. Los Angeles at Kansas City, 5:30 p.m.

Sunday, October 10 Chicago at Columbus, 10:00 a.m. (U) Dallas at Tampa Bay, 5:00 p.m.

Playoffs To Be Announced

Sunday, November 21 MLS Cup '99 at Foxboro, 10:30 a..m.

Rule 1 - The Field of Play

Major League Soccer fields may have a minimum width of 50 yards and a maximum width of 100 yards, and fields may have a minimum length of 100 yards and a maximum length of 130 yards.

Rule 2 - The Ball

The official Mitre Game ball of Major League Soccer will have a circumference of 27" - 28" and a weight of 14 oz.- 16 oz.

Rule 3 - Number of Players

Each team consists of 11 players, one of whom must be the goalkeeper. A maximum of three substitutes, plus the 'keeper, may be used. If an MLS team substitutes its 'keeper during a match, he shall not count as one of the three allowed field player substitutes.

Rule 4 - Player Equipment

A player's uniform must consist of shirt, shorts, socks, shinguards and shoes. The goalkeeper must wear colors which distinguish him from the other players, the referee and the referee assistants.

Rule 5 - Referees

One referee and two referee's assistants and a fourth official, are appointed for each match. The referee is responsible for control of the game and his/her decisions regarding facts connected with play are final.

Rule 6 - Referee's Assistant

Two referee assistants will assist the referee by indicating offside, when the ball is out of play, which team is entitled to a corner kick or throw in, or goal kick, substitution request and by indicating other misconduct or any incident that has occurred out of the view of the referee.

Rule 7 - Duration of the Game

The game shall be divided up into two equal periods of 45 minutes each. If a MLS match is tied after 90 minutes, a shootout will be held to determine the winner. See MLS tiebreaker procedure for more details on the shootout.

Rule 8 - The Start of Play

A flip of a coin decides which team will kick off. Each team must stay in its own half of the field and the defending players must be at least 10 yards from the ball when it is kicked. After a goal, the team scored upon will kick off. After halftime, the teams change ends and the kickoff will be taken by the opposite team to that which started the game.

Rule 9 - Ball In and Out of Play

The ball is out of play when (a) it has wholly crossed the goal line or touchline, whether on the ground or in the air, or (b) when the game has been stopped by the referee. The ball is in play at all other times.

Rule 10 - Method of Scoring

A goal is scored when the whole of the ball has passed over the goal line, between the goal posts and under the cross bar, whether on the ground or in the air.

Rule 11 - Offside

A player is in an offside position if he is nearer to his opponent's goal line than both the ball and the second last opponent unless:

- i) he is in his own half of the field of play, or
- ii) he is level with the second last opponent or two last opponents.

A player shall only be declared offside and penalized for being in an offside position, if, at the moment the ball touches, or is played by, one of his teammates, he is, in the opinion of the referee:

i) interfering with play or with an opponent, or

ii) gaining an advantage by being in that position.

A player shall not be declared offside by the referee

i) merely because of his being in an offside position, or

ii) if he receives the ball direct from a goal-kick, a corner-kick, a throw-in, or when it has been dropped by a referee.

If a player is declared offside, the referee shall award an indirect free kick, which shall be taken by a player of the opposing team from the place where the infringement occurred, unless the offense is committed by a player in the opponent's goal area, in which case the free-kick shall be taken from any point within the goal area.

Rule 12 - Fouls and Misconduct

A direct free kick is awarded to the opposing team if a player commits any of the following 10 offenses in a manner considered by the referee to be careless, reckless or using excessive force: (a) kicks, (b) trips, (c) jumps at, (d) charges violently, (e) strikes, (f) pushes, (g) holds, (h) spits, (i) intentionally handles the ball, or (j) tackles an opponent to gain possession of the ball, making contact with the opponent before touching the ball.

A penalty kick is awarded if any of the above 10 offenses is committed by a player inside his own penalty area, irrespective of the position of the ball, provided it is in play.

An indirect free kick is awarded to the opposing team if a player, in the opinion of the referee, commits any of the following offences: (a) dangerous play, (b) impedes the progress of an opponent, or (c) prevents the goalkeeper from releasing the ball from his hands.

An indirect kick will also be awarded if the goalkeeper: (a) takes more than four steps while controlling the ball with his hands, before releasing it, (b) touches the ball again with his hands after it has been released from his possession and has not touched any player, (c) touches the ball with his hands after it has been deliberately kicked to him by a team-mate, (d) touches the ball with his hands after receiving it directly from a throw-in taken by a teammate, or (e) wastes time.

A player is cautioned and given a yellow card if he commits any of the following offences: (a) unsporting behavior, (b) shows dissent by word or action, (c) persistently infringes the Laws of the Game, (d) delays the restart of the game, (e) fails to stand the required distance for a corner kick or a free kick, (f) enters or re-enters the field without the referee's permission, or (g) deliberately leaves the field of play without the referee's permission.

A player is sent off and shown the red card if he commits the following offences: (a) guilty of serious foul play, (b) guilty of violent conduct, (c) spits on an opponent or any other person, (d) denies an opponent a goal or an obvious goal-scoring opportunity by deliberately handling the ball, (e) denies an obvious goal-scoring opportunity to an opponent moving towards the player's goal by an offence punishable by a free kick or a penalty kick, (f) uses offensive language, or (g) receives a second caution in the same match.

Rule 13 - Free Kick

Free kicks are classified into two categories: "Direct" (from which a goal can be scored directly against the offending side) and "Indirect" (from which a goal cannot be scored unless the ball has been touched by a player other than the kicker before entering the goal).

For all free kicks the offending team must be at least 10 yards from the ball or the goal line until the ball is kicked.

Rule 14 - Penalty Kick

A penalty kick is a direct free kick taken at the penalty mark. All players except the player taking the kick and the goalkeeper must stay outside the penalty area and be at least 10 yards from the ball (hence the arc at the edge of the penalty area).

Rule 15 - Throw In

When the ball has wholly crossed the touchline, it is put back into play by a throw-in from the spot where it went out and by a player from the opposite team to the player who last touched it. A goal cannot be scored directly from a throw-in.

Rule 16 - Goal Kick


When the ball has wholly crossed the goal line after being last touched by a player from the attacking team, it is put back into play by a kick from the goal area by the defending team.


Rule 17 - Corner Kick

When the ball has wholly crossed the goal line after being last touched by a player from the defending team, it is put back into play by a kick by the attacking team from the corner on the side the ball went out.

MLS QUICK FACTS

- Twelve-team summer league with the 1999 season from March 20 through MLS Cup '99 on November 21.
- 32 regular-season league games per team; each team will play the other teams in
 its conference four times, twice at home and twice on the road; it will play twice
 against the six teams in the opposing conference.
- MLS Playoffs consist of best-of-three Conference Semifinals, best-of-three Conference Finals and a one-game championship to be broadcast live by ABC television from Foxboro Stadium on November 21, 1999.
- During the 1999 season, MLS teams will play exhibition games against international teams.
- MLS active rosters feature 20 players per team, including a maximum of four international players.






BIC is an Official Sponsor of Major League Soccer.



Visit our website at: www.bicworld.com

think about it.™





Spartan Stadium

Its intimate atmosphere and tremendous sightlines make Spartan Stadium an ideal setting for soccer. Located on the South Campus of San Jose State University, the stadium has been the home of the Clash since the Major League Soccer Inaugural Game in 1996.

A long-awaited project to widen the field was completed in 1998, making the stadium suitable to host international events such as United States national team games – the U.S. played here twice in 1998 – and the 1999 Women's World Cup. The new field measures 70 yards wide, five yards wider than the old field, thus meeting regulation established by FIFA, the international governing body of soccer. The field also grew a little longer, from 106 to 110 yards.

In an effort to assure the comfort of its fans, the Clash decided in 1997 to establish 26,000 as capacity for Major League Soccer Games at Spartan Stadium. Although the stadium has an "official" capacity of 30,011, the historic MLS Inaugural Game on April 6, 1996 drew an overflow crowd of 31,683, to see the Clash's dramatic 1-0 victory over D.C. United. At the time, it was the largest crowd ever to attend a sports event in San Jose; however, that record was broken later in the season with a crowd of 31,728 for a May 12 game against the Los Angeles Galaxy.

Spartan Stadium was constructed in 1933 and has been expanded twice in recent years. The upper deck was constructed in 1980, and the stadium was most recently renovated in 1985, when mezzanine-level private boxes and additional seats were installed in the upper deck and in the end-zone stands.

The Spartan Stadium playing surface is natural grass.

Spartan Stadium is accessible by Interstate 280. The Seventh Street and 10th /11th Street exits provide direct access to the stadium, which is located on Seventh Street, between Alma and Humboldt.

SAN JOSE CLASH TELEVISION

In a bold move designed to give fans more opportunities to watch the team play on television, the Clash reached agreement with FOX Sports Bay Area to televise 18 games -including nine home games - during the 1999 Major League Soccer season.

Coupled with Clash appearances on MLS national telecasts, the local contract ensures that 26 of the club's 32 regular-season games will be televised, all live. The remaining six games may be televised on another local outlet.

"Our goal is to have all 32 games available to our fans on television, either on FOX Sports Bay Area, another local station or as part of the national package," General Manager Lynne Meterparel said.

"With the Giants, A's, Warriors and Sharks, FOX Sports Bay Area has emerged as the unquestioned leader in Bay Area sports television," Meterparel added. "The Clash is proud to be part of the FOX Sports Bay Area family. It's another sign that Major League Soccer has reached its goal of becoming America's fifth major sport."

	SAN JOSE CLASH 1999 TELEVISION SCHEDULE	
Saturday, March 20	Chicago at San Jose (FOX Sports Bay Area)	8:00 p.m.
Saturday, March 27	Colorado at San Jose (TBD)	7:00 p.m.
Saturday, April 3	Los Angeles at San Jose (TBD)	7:00 p.m.
Saturday, April 10	San Jose at Kansas City (espn2)	12:30 p.m.
Saturday, April 17	San Jose at D.C. United (FOX Sports Bay Area)	4:30 p.m.
Saturday, April 24	San Jose at Los Angeles (FOX Sports Bay Area)	7:30 p.m.
Friday, April 30	Dallas at San Jose (FOX Sports Bay Area)	7:30 p.m.
Sunday, May 9	Columbus at San Jose (ESPN)	2:00 p.m.
Saturday, May 15	San Jose at Dallas (FOX Sports Bay Area)	5:30 p.m.
Saturday, May 22	Dallas at San Jose (FOX Sports Bay Area)	8:00 p.m.
Thursday, May 27	San Jose at Colorado (espn2)	6:30 p.m.
Thursday, June 3	Colorado at San Jose (espn2)	7:30 p.m.
Saturday, June 12	Tampa Bay at San Jose (FOX Sports Bay Area)	7:30 p.m.
Saturday, June 19	San Jose at Chicago (FOX Sports Bay Area)	5:00 p.m.
Saturday, June 26	San Jose at Miami (FOX Sports Bay Area)	4:30 p.m.
Wednesday, June 30	San Jose at Columbus (FOX Sports Bay Area)	4:30 p.m.
Sunday, July 4	D.C. United at San Jose (FOX Sports Bay Area)	4:00 p.m.
Thursday, July 8	San Jose at Tampa Bay (ESPN)	4:30 p.m.
Friday, July 23	San Jose at Chicago (FOX Sports Bay Area)	5:00 p.m.
Saturday, July 31	San Jose at Kansas City (FOX Sports Bay Area)	5:30 p.m.
Saturday, Aug. 7	Los Angeles at San Jose (FOX Sports Bay Area)	7:30 p.m.
Thursday, Aug. 12	San Jose at New England (ESPN)	4:30 p.m.
Saturday, Aug. 21	New England at San Jose (TBD)	7:30 p.m.
Saturday, Aug. 28	MetroStars at San Jose (FOX Sports Bay Area)	7:30 p.m.
Wednesday, Sept. 1	San Jose at Los Angeles (espn2)	7:30 p.m.
Saturday, Sept. 4	Kansas City at San Jose (FOX Sports Bay Area)	7:30 p.m.
Saturday, Sept. 11	San Jose at Dallas (TBD)	5:30 p.m.
Sunday, Sept. 19	Miami at San Jose (espn2)	2:00 p.m.
Wednesday, Sept. 22	San Jose at MetroStars (FOX Sports Bay = Area)	4:30 p.m.
Sunday, Sept. 26	Chicago at San Jose (TBD)	2:00 p.m.
Saturday, Oct. 2	San Jose at Colorado (TBD)	6:00 p.m.
Wednesday, Oct. 6	Kansas City at San Jose (FOX Sports Bay Area)	7:30 p.m.
	All times Pacific Schedule subject to change	

MEDIA/TICKET INFORMATION

Clash Season Credentials

Members of the media planning to cover the Clash on an ongoing basis are encouraged to apply for season credentials and season parking passes.

Two types of credentials will be issued: 1) Media (admits bearer to press box and locker room); 2) Field/Photo (admits photographers and camera crews to field). Please be realistic and specific when applying for credentials.

Applications will be accepted only from sports editors and sports directors and should be made on company letterhead to: Rick La Plante, Director of Media Relations, San Jose Clash, 3550 Stevens Creek Blvd., Suite 200, San Jose, 95117, or faxed to (408) 554-8886.

Individual Game Credentials

Members of the media may apply for credentials on an individual-game basis. Applications, from sports editors or sports directors only, should be made on company letterhead to Rick La Plante at the same address and/or fax number as above. Individual-game credential requests will be accepted only until 48 hours before kickoff.

Note: The Clash will maintain a working pressbox, with access limited to working journalists only.

Post-Game Interviews

Following Clash home games, players and coaches from both teams will be available for interviews in the lockeer room and/or the interview area to the west of the locker room after a 10-minute "cooling-off" period. Members of the media seeking autographs, posing for pictures with players or otherwise conducting themselves in an unprofessional manner will be subject to credential revocation.

Training Sessions

The Clash generally trains weekdays from 9:30 to 11:30 a.m., at the Morgan Hill Soccer Complex (Condit Road, between East Dunne Avenue and Tennant Avenue off Highway 101). Members of the media are welcome at training sessions but are encouraged to confirm schedules with the Media Relations Department before attending.

CLASH TICKET PRICES

Category	Individual Game	Season
Gold Club	Sold out	\$599
Premier	\$20	\$344
Sideline	\$18	\$285
Sideline Youth/Senior	\$14	\$231
Goal View	\$13	\$208
Goal View Youth/Senior	\$8	\$118

Youth (14 and younger) Senior (60 and older)

TICKET INFORMATION: 408-985-GOAL

SAN JOSE CLASH ON THE ROAD

At Chicago (June 19, July 23)	Hyatt Regency 2233 S. M.L. King Drive Chicago, IL 60616 (P: 312-567-1234) (F: 312-528-4000)	At Los Angeles (April 24, Sept. 1)	Pasadena Holiday Inn 303 East Cordova Street Pasadena, CA 91101 (P: 818-449-4000) (F: 818-584-1390)
At Colorado (May 27, Oct. 2)	Marriott Southeast 6363 East Hampden Ave. Denver, CO 80222 (P: 303-758-7000) (F: 303-691-3418)	At MetroStars (Sept. 22)	Holiday Inn Harmon Meadow 300 Plaza Drive Secaucus, NJ 07094 (P: 201-348-2000) (F: 201-348-6035)
At Columbus (June 30)	Adams Mark Hotel 50 North Third Street Columbus, OH 43215 (P: 614-228-5050) (F: 614-228-2525)	At Miami (June 26)	Sheraton Suites Cypress Creek 55 N.W. 62nd Street Fort Lauderdale, FL 33309 (P: 954-772-5400) (F: 954-772-5490)
At Dallas (May 15, Sept. 11)	Crowne Plaza North Dallas 14315 Midway Road Dallas, TX 75244 (P: 972-980-8877) (F: 972-991-2740)	At New England (Aug. 12)	Westin Waltham 70 Third Ave. Waltham, MA 02154 (P: 781-290-5600) (F: 781-290-5626)
At D.C. United (April 17)	Doubletree Pentagon City 300 Army Navy Drive Arlington, VA 22202 (P: 703-416-4100) (F: 703-416-4126)	At Tampa (July 8)	Marriott Westshore 1001 North Westshore Blvd. Tampa, FL 33607 (P: 813-287-2555) (F: 813-289-5464)
At Kansas City (April 10, July 31)	Wyndham Garden Hotel One East 45th Street Kansas City, MO 64111 (P: 816-753-7400) (F: 816-753-0359)		



THE
BEVERAGE
SERVED ON
BOARD ALL
ROY LASSITER
FLIGHTS.

Official Sponsor of Major League Soccer.

Get your soccer news and scores online with Yahoo! Sports.

sports.yahoo.com

YAHOO! Sports

©1998 Yahoo! Inc.

MLS' 12th Man



As Major League Soccer continues to establish itself as one of the five professional sports leagues in the United States, we would like to thank our commercial affiliates who have made MLS possible by sharing our vision of soccer's long-term success in America.

With the growth of soccer participation in the U.S. exceeding that of any other team sport, MLS commercial affiliates realize the opportunity to reach tens of millions of American soccer players and fans who represent various age groups and ethnic backgrounds.

As MLS continues to expand into new markets with increased regional, national and international exposure, we hope our loyal fans will continue to recognize the important contributions made by MLS commercial affiliates. These companies share the same passion for the game as each and every MLS fan.

MLS OFFICIAL SPONSORS





















MLS CORPORATE PARTNERS















SUPPLIERS









SAN JOSE CLASH NOTES

- Inflations			-	KARATES.	
					H-1919-1-191
			10 2 30 7		
		STERNING.			
					al Republishment
			District N	William Maria	Manage and
			Elle-MI.		
COLLEGE					Sher Unit
			Marine Ha		de Carteny
Talena Ta	rancia na ta	a lyur		Ilmon II	
			Talville Tu		To State And
					A STATE OF THE STA
	Constitution of the last				
Marin Jan Britan					
		E Providence			

SAN JOSE CLASH NOTES

SAN JOSE CLASH MEDIA OUTLETS

Daily Newspapers	
Alameda Newspaper Group	925-416-4847
(Matt Schwab, beat writer)	
Contra Costa Times	925-977-8493
(Cam Inman, beat writer)	
San Francisco Chronicle	415-777-7201
(Dan Giesin, beat writer)	
San Francisco Examiner	415-777-7750
(Jill Dorson, beat writer)	
San Jose Mercury News	408-920-5354
(Jody Meacham, beat writer; Dave Payne, soccer columnist)	
Weekly Newspapers	
Alianza Metropolitan News (Spanish)	408-272-9394
(George Villalobos, editor)	
El Mensajero (Spanish)	415-864-7612
(Ruben Bozzalla, beat writer)	
Home & Away	415-469-8678
CTTTT OI I I I I	
(William Olsen, beat writer) La Oferta Review (Spanish)	408-436-7850
C 1 1 1 1 1 1 1 1 1 1 1 1 1 1 1 1 1 1 1	
(Frank Andrade, publisher) Mas Futbol (Spanish)	510-559-5000
(Amparo Simon, editor)	
(Amparo Simon, editor) Morgan Hill Times	408-779-4106
(John Bagley, beat writer) Nuevo Mundo (Spanish)	
Nuevo Mundo (Spanish)	
(Luis Ruelas, sports editor)	
Soccer America	510-559-5000
(Paul Kennedy, managing editor)	
Monthly Publications	
Area Chica (Spanish)	408-258-9293
(Jesus Ibanez, publisher)	
El Latino (Spanish)	415-552-3031
(Maria Vargas, beat writer)	
With Co. M.	
Wire Services/Internet	
Associated Press/San Francisco	413-021-7432
(Rob Gloster, sports editor) CyberSports	510 527 9061
(Joe Santos, beat writer)	
(Joe Santos, Deat Writer)	



SAN JOSE CLASH MEDIA OUTLETS

Television	
KTVU-2	4-1212
(Mark Ibanez, sports director)	
KRON-4	1-8981
(Gary Radnich, sports director)	
KPIX-5	5-5550
(Drew Soicher, sports director)	
KGO-7	4-7935
(Martin Wyatt, sports director)	
KNTV-11	36-1111
(Roger Mathai, sports director)	
KDTV-14 (Spanish)	8-8000
(Tony Lopez, sports director)	
KBI-30 (Spanish)	9-3000
(Rogelio Bolanos, sports director)	
KICU-36	3-3636
(Robert Braunstein, sports director)	
KSTS-48 (Spanish)	5-8848
(Ramon Diaz, sports director)	0000
FOX Sports Bay Area	06-8900
Radio	
KNBR-680	95-6800
(John Shrader, sports reporter)	
KCBS-740	55-4062
(Hal Ramey, sports director)	
KGO-810415-95	64-8142
(Joe Starkey, sports director)	
Radio Unica-1010 (Spanish)	5-1010
(William Bonilla, sports reporter)	
KZSJ-1120 (Spanish)	3-3130
(Antonio Cuevas, sports director)	
KLOK-1170 (Spanish)	4-1170
(Carlos Cesar Rivera, soccer talk show host)	
KAZA-1290 (Spanish)	4-1290
(Nestor Daniel, sports director)	
KLIV-1590	5-1600
(Bill King, sports director)	00 6461
KIEZ-540/KNRY-1240	19-6461
(Steve Carlson, soccer talk show host)	11 0000
Futbol de Primera	1-9800
(Alex Gutman, soccer talk show host)	





WHEN IT STARTS TO MOVE IT INSPIRES PASSION EMOTIONS THRILLS.

į.

1



WHAT WOULD LIFE BE WITHOUT SOCCER?

